# B.Sc. COMPUTER TECHNOLOGY CHOICE BASED CREDIT SYSTEM (CBCS)

# Curriculum and Syllabus Regular (2021 – 2022)



# DEPARTMENT OF COMPUTER SCIENCE FACULTY OF ARTS, SCIENCE AND HUMANITIES

# KARPAGAM ACADEMY OF HIGHER EDUCATION

(Deemed to be University)

(Established Under Section 3 of UGC Act, 1956)

Eachanari (Post), Coimbatore – 641 021. Phone No. 0422-6471114, 6471115, 6453777

> Fax No: 0422-2980022-3 E mail ID: info@karpagam.com Web: www.kahedu.edu.in



## KARPAGAM ACADEMY OF HIGHER EDUCATION

(Deemed to be University)
(Established Under Section 3 of UGC Act, 1956)

# FACULTY OF ARTS, SCIENCE AND HUMANITIES UNDER – GRADUATE PROGRAMMES (REGULAR PROGRAMME)

REGULATIONS (2021)

# **CHOICE BASED CREDIT SYSTEM (CBCS)**

Eachanari (Post), Coimbatore – 641 021. Tamil Nadu, India Phone No. 0422-6471114, 6471115, 6453777

Fax No: 0422-2980022-3

E mail ID: info@karpagam.com

Website: www.kahedu.edu.in

## KARPAGAM ACADEMY OF HIGHER EDUCATION

(Deemed to be University) (Established under Section 3 of UGC Act, 1956)

# Eachanari Post, Coimbatore - 641 021, India FACULTY OF ARTS, SCIENCE AND HUMANITIES UNDER-GRADUATE PROGRAMMES REGULAR MODE REGULATIONS - 2021

The following Regulations are effective from the academic year 2021-2022 and are applicable to candidates admitted to Under Graduate Degree (UG) programmes in the Faculty of Arts, Science, and Humanities, Karpagam Academy of Higher Education (KAHE) from the academic year 2021-2022 onwards.

# 1 PROGRAMMES OFFERED, MODE OF STUDY AND ADMISSION REQUIREMENTS

#### 1.1 U.G. Programmes Offered

A candidate may undergo a programme in any one of the under graduate programme approved by the KAHE as given below.

S. No.	DEGREE	DISCIPLINE
1	B. Sc.	Biochemistry
2	B. Sc.	Biotechnology
3	B. Sc.	Computer Science
4	B.Sc.	Mathematics
5	B.Sc.	Physics
6	B. Sc.	Chemistry
7	B. Sc.	Microbiology
8	B. Sc.	Information Technology
9	B. Sc.	Computer Technology
10	B.Sc.	Computer Science (Cognitive Systems)
11	B.Sc.	Computer Science (Artificial Intelligence and Data Science)
12	BCA	Computer Application
13	B.Sc.	Applied Science (Material Science)
14	B.Sc.	Applied Science (Foundry Science)
15	B. Com.	Commerce
16	B.Com (CA)	Commerce with Computer Applications
17	B. Com. (PA)	Commerce with Professional Accounting
18	B. Com. (BPS)	Commerce with Business Process Services

19	B.B.A.	Business Administration
20	B. Com	Financial Analytics
21	B. Com	International Accounting and Finance

#### 1.2 Mode of Study

#### **Full-Time**

All programs are offered under Full-Time Regular mode. Candidates admitted under 'Full-Time' should be present in the KAHE during the complete working hours for curricular, co-curricular and extra-curricular activities assigned to them.

#### 1.3 Admission Requirements (Eligibility)

A candidate for admission to the first year of the UG Degree programme shall be required to have passed the Higher Secondary Examination (10 + 2) [Academic or Vocational] prescribed by the Government of Tamil Nadu Board or any similar examination of any other Board accepted by the KAHE as equivalent thereto.(Annexure I)

#### 2. DURATION OF THE PROGRAMMES

2.1 The minimum and maximum period for the completion of the U.G. Programmes are given below:

Programme	Min. No. of Semesters	Max. No. of Semesters
B.Sc., B.Com, BCA, BBA	6	12

2.2 Each semester normally consists of 90 working days or 450 Instructional hours of study. Examination shall be conducted at the end of every semester for the respective courses.

#### 3. CHOICE BASED CREDIT SYSTEM

3.1. All programmes are offered under Choice Based Credit System with a total credit of 140 for UG Programmes.

#### 3.2. Credits

Credit means the weightage given to each course by the experts of the Board of Studies concerned. Total credits 140 as per UGC Guidelines for the UG programme (Three Years).

#### 4. STRUCTURE OF THE PROGRAMME

4.1 Tamil or any one of the Indian / Foreign Languages viz, Malayalam,

Hindi, Sanskrit, French are offered as an additional course for Arts & Science Programmes. Four credits are awarded for each course and the examinations will be conducted at the end of each semester.

4.2. Core Course, Discipline Specific Elective, Generic Elective, Skill Enhancement Course, Project, Ability Enhancement Course are part of curricular structure.

#### 4.2.1. Core Course

Core course consists of theory and practical for Department domains for which examinations shall be conducted at the end of each semester. The students have to study 12 Core Courses compulsorily. Students have to earn 62 Credits in Core Course.

#### **4.2.2.** Discipline Specific Electives (DSE)

DSE is offered in the fifth and sixth semesters of third year. The examination shall be conducted at the end of each semester. Final year students (V and VI Semesters) will have to choose the elective courses in V semester and VI Semester from the list of elective courses given in the curriculum, in addition to the project work. Students have to earn 26 Credits in Discipline Specific Electives.

#### 4.2.3. Generic Elective

Generic elective is an elective course chosen generally from an unrelated discipline/subject, with an intention to provide exposure in other areas of interest also to students.

The students have to choose two Generic Electives- one each in the First year (3 or 4 courses) and second year (3 or 4 courses) of the programme from the list of elective courses given in the curriculum.

**Note:** A particular elective course will be offered only if at least one third of the students in a class choose that course. If less, the elective selected has to be studied as a self-study course only. Students have to earn 19 Credits in Generic Elective and 25 Credits in Allied Courses.

#### 4.2.4. Skill Enhancement Courses

Skill Enhancement Courses are offered in the third and fourth semesters of second year programme and in the fifth and sixth semesters of the third year programme. Second year students (III and IV Semesters) will have to choose atleast one elective course each in both III and IV Semesters from the list of elective courses given in the

curriculum. Similarly final year students (V and VI Semesters) will have to choose at least one elective course each in both V and VI Semesters from the list of elective courses given in the curriculum. The examination shall be conducted at the end of each semester. Students have to earn 8 Credits in Skill Enhancement Courses.

**Note:** A particular elective course will be offered only if at least one third of the students in a class choose that course. If less, the elective selected has to be studied as a self-study course only.

#### 4.2.5. Project Work

The project work shall start at the beginning of sixth semester and the Project Report has to be submitted at the end of the sixth semester. The project may be an individual or group task. The Head of Department concerned shall assign a project supervisor who in turn shall monitor the project work of the student(s). A project/dissertation work may be given *in lieu* of a discipline-specific elective paper. Maximum number of students per project batch is 2.

#### 4.2.6. Ability Enhancement Course

#### **Ability Enhancement Course-1**

The course (English I & II for Science Programmes / Communicative English I & II for Arts Programmes) shall be offered during the first and second semester for which examinations shall be conducted at the end of the semester. Four credits are awarded for each course and the examinations will be conducted at the end of each semester.

## **Ability Enhancement Compulsory Course-2**

Students shall study the course Environmental Studies in the First / Second Semester for which examinations shall be conducted at the end of the semester.

#### 4.2.7. Internship

The student shall undergo 15 days internship in the end of II and IV semester.

#### 5.0 Value Added Courses

Courses of varying durations but not less than 30 hours which are optional and offered outside the curriculum that add value and help the students for getting placement. Students of all programmes are eligible

to enroll for the value-added courses. The student can choose one Value-added course per semester from the list of Value-added courses available in KAHE. The examinations shall be conducted at the end of the value added course at the Department level and the student has to secure a minimum of 50% of marks to get a pass. The certificate for the value added course for the passed students shall be issued duly signed by the HOD and Dean of the Faculty concerned.

#### 6.0 Online Course

Student shall study at least one online course from SWAYAM / NPTEL / MOOC in any one of the first five semesters for which examination shall be conducted at the end of the course by the respective external agencies if any. The student can register to the courses which are approved by the Department. The student shall produce a Pass Certificate from the respective agencies before the end of the fifth semester. The credit(s) earned by the students will be considered as additional credit(s) over and above the credits minimum required to earn a particular degree.

#### 7.0 Extension Activities

Every student is encouraged to participate in at least any one of the following Extension activities:

- NSS
- NCC
- Sports / Mass drill
- YRC
- Club activities
- Other Co-curricular and Extra curricular activities

The student's performance shall be examined by the staff in-charge of Extension Activities along with the faculty mentor and the Head of the respective department on the following parameters.

- 75 % weightage for active participation in Extension Activities in / out of the KAHE.
- 25 % weightage for Exemplary Awards / Honours / Prizes secured.
- **8.0** Marks for Co-curricular and Extra-curricular shall be sent to the CoE before the commencement of the Sixth End Semester Examinations.

The above activities shall be conducted outside the regular working hours of the KAHE.

#### 5. MEDIUM OF INSTRUCTION

The medium of instruction and examinations for the courses under Language  $I-Tamil\ /\ Hindi\ /\ Malayalam\ /\ French\ /\ Sanskrit\ shall\ be\ in$  the language concerned. For all other courses, the medium of instruction and examination should be in English.

#### 6. MAXIMUM MARKS

Each of the theory and practical courses shall carry a maximum of 100 marks. Out of which 40 marks is awarded for Continuous Internal Assessment (CIA) and 60 marks for End Semester Examinations (ESE).

**Evaluation:** Evaluation in the courses comprises two parts, one is the Continuous Internal Assessment (CIA) and the other one is the End Semester Examination (ESE).

# 7. REQUIREMENTS TO APPEAR FOR THE END SEMESTER EXAMINATION

- **a.** Ideally, every student is expected to attend all classes and should secure 100% attendance. However, in order to allow for certain unavoidable circumstances, the student is expected to attend at least 75% of the classes and the conduct of the candidate has been satisfactory during the course.
- **b.** A candidate who has secured attendance between 65% and 74% (both included), due to medical reasons (Hospitalization / Accident / Specific Illness) or due to participation in University / District / State / National / International level sports or due to participation in Seminar / Conference / Workshop / Training Programme / Voluntary Service / Extension activities or similar programmes with prior permission from the Registrar shall be given exemption from prescribed minimum attendance requirements and shall be permitted to appear for the examination on the recommendation of the Head of Department concerned and Dean to condone the shortage of attendance. The Head of Department has to verify and certify the genuineness of the case before recommending to the Dean concerned. However, the candidate has to pay the prescribed condonation fee to the KAHE.
- **c.** However, a candidate who has secured attendance less than 64% in the current semester due to any reason shall not be permitted to appear for the current semester examinations. But he/she will be permitted to appear for his/her supplementary examinations, if any and he/she has to re-do the same semester with the approval of the "Students' Affairs Committee" and Registrar.

#### 8. a. FACULTY MENTOR

To help students in planning their courses of study and for general advice on the academic programme, the HoD shall allot twenty students to a faculty who will function as faculty mentor throughout their period of study. Faculty mentor shall advise the students and monitor their behavior and academic performance. Problems if any shall be counseled by them periodically. The Faculty mentor is also responsible to inform the parents of their wards' progress. Faculty mentor shall display the cumulative attendance particulars of his / her ward students' periodically (once in 2 weeks) on the Notice Board to enable the students, know their attendance status and satisfy the **clause 7** of this regulation.

#### b. ONLINE COURSE COORDINATOR

To help students in planning their online courses and for general advice on online courses, the HOD shall nominate a coordinator for the online courses. The Online course coordinator shall identify the courses which students can select for their programme from the available online courses offered by the different agencies periodically and inform the same to the students. Further, the coordinators shall advice the students regarding the online courses and monitor their course.

#### 9. CLASS COMMITTEE

Every class shall have a Class Committee consisting of the faculty members of the various courses of the class concerned, student representatives (Minimum 2 boys and 2 girls of various capabilities and Maximum of 6 members) and the concerned HoD / senior faculty as Chairperson. The objective of the Class Committee Meeting is all about the teaching – learning process. Class Committee shall be convened at least once in a month. The functions of the Class Committee shall include

- Analysing and solving problems experienced by students in the class room and in the laboratories.
- Analyzing the performance of the students of the class after each test and finding the ways and means to improve the performance.
- The Class Committee of a particular class of any department is normally constituted by the HoD / Chairperson of the Class Committee. However, if the students of different departments are mixed in a class, the Class Committee shall be constituted by the respective Dean of the Faculty.
- The class committee shall be constituted during the first week of each semester.

- The HoD / Chairperson of the Class committee is authorized to convene the meeting of the class committee.
- The respective Dean of the Faculty has the right to participate in any Class committee meeting.
- The Chairperson is required to prepare the minutes of every meeting, and submit the same to Dean concerned within two days after having convened the meeting. Serious issues if any shall be brought to the notice of the Registrar by the HoD / Chairperson immediately.

#### 10. COURSE COMMITTEE FOR COMMON COURSES

Each common theory course offered to more than one discipline or department shall have a "Course Committee" comprising all the teachers handling the common course with one of them nominated as Course Coordinator. The nomination of the course coordinator shall be made by the respective Dean depending upon whether all the teachers handling the common course belong to a single department or to various other departments. The 'Course Committee' shall meet in order to arrive at a common scheme of evaluation for the tests to ensure a uniform evaluation of the tests. If feasible, the course committee shall prepare a common question paper for the Internal Assessment test(s). Course Committee Meeting is conducted once in a semester.

# 11.PROCEDURE FOR AWARDING MARKS FOR INTERNAL ASSESSMENT

- 11.1 Attendance and assessment: Every Faculty is required to maintain an Attendance and Assessment Record (Log book) which consists of attendance of students marked for each lecture / practical / project work class, the test marks and the record of class work (topic covered), separately for each course. This should be submitted to the HoD once in a fortnight for checking the syllabus coverage and the records of test marks and attendance. The HoD shall sign with date after due verification. The same shall be submitted to respective Dean once in a month. After the completion of the semester the HoD should keep this record in safe custody for five years. Because records of attendance and assessment shall be submitted for Inspection as and when required by the KAHE / any other approved body.
- 11.2 **Continuous Internal Assessment (CIA)**: The performance of students in each course will be continuously assessed by the respective faculty as per the guidelines given below:

## **Theory Courses**

S. No.	Category	Maximum Marks
1.	Assignment*	5
2.	Attendance	5
3	Seminar	5
4.	Test – I (1 ½ units- Unit I and II)	8
5	Test – II (1 ½ units Unit II and III)	8
6	Test III (2 units Unit IV and V)	9
Con	40	

 $<sup>\</sup>ast$  Two Assignments (Assignment I before Internal Test – I and assignment II before Internal Test – II).

#### **Practical Courses**

S. No.	Category	Maximum Marks	
1.	Attendance	5	
2.	Observation work	5	
3.	Record work	5	
4.	Model Examination	20	
5.	Viva – voce [Comprehensive]*	5	
Continu	Continuous Internal Assessment: Total 40		

<sup>\*</sup> Includes Viva- voce conducted during the model Exam practical.

Every practical Exercise / Experiment shall be evaluated based on the conduct of Exercise/ Experiment and records maintained.

## 11.3 Pattern of Test Question Paper

Portions for Internal Test – I : First 1 ½ Units(Unit I and II)

Portions for Internal Test – II : Second 1 ½ Units (Unit II and III)

Portions for Internal Test – III: Two units (Unit IV and V)

Instruction	Remarks	
Maximum Marks	50 marks	
Duration	2 Hours	
Part – A	Objective type (20x1=20)	
Part - B	Short Answer Type $(3 \times 2 = 6)$	
Part - C	3 Eight mark questions 'either – or' choice (3 x 8 = 24 Marks)	

#### 11.4 Attendance

#### **Marks Distribution for Attendance**

S. No.	Attendance (%)	Maximum
		Marks
1	91 and above	5.0
2	81 - 90	4.0
3	76 - 80	3.0
4	Less than 75	0

#### 12. ESE EXAMINATIONS

12.1 **End Semester Examination (ESE)**: End Semester Examination will be held at the end of each semester for each course. The question paper is for a maximum 60 marks.

#### **Pattern of ESE Question Paper:**

marks for ESE.  nours (½ Hr for Part – A Online & 2 ½ Hours for Part – B d C	
`	
20 Questions of 1 mark each (20 x 1 = 20 Marks ) Question No. 1 to 20 Online Multiple Choice Questions	
5 Questions of 2 marks each(5 x 2 = 10 Marks) Covering all the five units of the syllabus Question No. 21 to 25	
ix marks Questions of 6 marks each (5 x 6 = 30 Marks.) lestion No. 26 to 30 will be 'either-or' type, covering all le units of the syllabus; i.e., lestion No. 26: Unit - I, either 26 (a) or 26 (b), Question lo. 27: Unit - II, either 27 (a) or 27 (b), Question No. 28: Unit li, either 28 (a) or 28 (b), Question No. 29: Unit - IV, either li, or 29 (b), Question No. 30: Unit - V, either 30 (a) or 30	

12.2 **Practical:** There shall be combined valuation. The pattern of distribution of marks shall be as given below.

Experiments : 40 Marks
Record : 10 Marks
Viva-voce : 10 Marks
Total : 60 Marks

#### **Record Notebooks for Practical Examination**

Candidate taking the practical examination should submit Bonafide Record Notebook prescribed for the practical examination; failing which the candidate will not be permitted to take the practical examination.

In case of failures in Practical Examination, the marks awarded for the Record at the time of first appearance of the Practical Examination shall remain the same at the subsequent appearance also by the candidate.

#### 12.3. Evaluation of Project Work

12.3.1 The project work shall carry a maximum of 100 marks. (CIA - 40 and ESE -60\*)

\*Combined valuation of Internal and External Examiners.

- 12.3.2 The project report prepared according to the approved guidelines and duly signed by the supervisor(s) shall be submitted to HoD.
- 12.3.3 The evaluation of the project will be based on the project report submitted and a *viva-voce* Examination by a team consisting of the supervisor, who will be the Internal Examiner and an External Examiner who shall be appointed by the COE. In case the guide is not available, the HoD shall act as an Internal Examiner for the same.
- 12.3.4 If a candidate fails to submit the project report on or before the specified date given by the Examination Section, the candidate is deemed to have failed in the Project Work and shall re-enroll for the same in a subsequent semester.
  - If a candidate fails in the respective viva-voce examinations he/she has to resubmit the Project Report within 30 days from the date of declaration of the results. For this purpose the same Internal and External examiner shall evaluate the resubmitted report.
- 12.3.5 Copy of the approved project report after the successful completion of *viva-voce* examination shall be kept in the KAHE library.

#### 13. PASSING REQUIREMENTS

- 13.1 Passing minimum: There is a passing minimum 20 marks out of 40 marks for CIA and the passing minimum is 30 marks out of 60 marks in ESE. The overall passing in each course is 50 out of 100 marks (Sum of the marks in CIA and ESE examination).
- 13.2 If a candidate fails to secure a pass in a particular course (either CIA or ESE or Both) as per clause 13.1, it is mandatory that the candidate has to register and reappear for the examination in that course during the subsequent semester when examination is conducted for the same till he / she receives a pass both in CIA and ESE (vide Clause 2.1).

- 13.3 Candidate failed in CIA will be permitted to improve CIA marks in the subsequent semesters by writing tests and by re-submitting Assignments.
- 13.4 CIA marks (if it is pass) obtained by the candidate in the first appearance shall be retained by the Office of the Controller of Examinations and considered valid for all subsequent attempts till the candidate secures a pass in ESE
- 13.5 Candidate who is absent in ESE in a Course / Practical / Project Work after having enrolled for the same shall be considered to have **failed** in that examination.

# 14. IMPROVEMENT OF MARKS IN THE COURSES ALREADY PASSED

Candidates desirous to improve the marks secured in a passed course in their first attempt shall reappear once (only in ESE) in the subsequent semester. The improved marks shall be considered for classification but not for ranking. If there is no improvement there shall be no change in the marks awarded earlier.

#### 15. AWARD OF LETTER GRADES

All assessments of a course will be done on absolute marks basis. However, for the purpose of reporting the performance of a candidate, letter grades, each carrying certain number of points, will be awarded as per the range of total marks (out of 100) obtained by the candidate in each course as detailed below:

Letter grade	Marks Range	Grade Point	Description
О	91 - 100	10	OUTSTANDING
A+	81- 90	9	EXCELLENT
A	71-80	8	VERY GOOD
B+	66- 70	7	GOOD
В	61 – 65	6	ABOVE AVERAGE
С	55 - 60	5	AVERAGE
D	50 - 54	4	PASS
RA	< 50	ı	REAPPEARANCE
AAA	-	-	ABSENT

#### 16. GRADE SHEET

After the declaration of the results, Grade Sheets will be issued to each student which will contain the following details:

- i. The list of courses enrolled during the semester and the grade scored.
- ii. The Grade Point Average (GPA) for the semester and
- iii. The Cumulative Grade Point Average (**CGPA**) of all courses enrolled from first semester onwards.
- iv. Remark on Extension Activities (only in the 6<sup>th</sup> Semester Grade Sheet)

GPA of a Semester and CGPA of a programme will be calculated as follows.

i.e. **GPA** of a Semester = 
$$\frac{\sum_{i} CiGPi}{\sum_{i} Ci}$$

Sum of the product of the GPs by the corresponding credits of the courses offered for the entire programme

**CGPA** of the entire programme

Sum of the credits of the courses of the entire programme

i.e. **CGPA** of the entire programme = 
$$\frac{\sum_{n}\sum_{i}CniGPni}{\sum_{n}\sum_{i}Cni}$$

where,

Ci is the credit fixed for the course 'i' in any semester GPi is the grade point obtained for the course 'i' in any semester 'n' refers to the Semester in which such courses are credited.

**Note: RA** grade will be excluded for calculating **GPA** and **CGPA**.

#### 17. REVALUATION

A candidate can apply for revaluation and re-totaling of his / her semester examination answer script (**theory courses only**), within 2 weeks from the date of declaration of results, on payment of a prescribed fee. For the same, the prescribed application has to be sent to the Controller of Examinations through the HoD. A candidate can apply for revaluation of answer scripts not exceeding 5 courses at a time. The Controller of Examinations will arrange for the revaluation and the results will be intimated to the candidate through the HoD concerned. Revaluation is not permitted for supplementary theory courses.

#### 18. TRANSPARENCY AND GRIEVANCE COMMITTEE

Revaluation and Re-totaling is allowed on representation (clause 17). Student may get the Xerox copy of the answer script on payment of prescribed fee, if he / she wishes. The student may represent the grievance, if any, to the Grievance Committee, which consists of Dean of the Faculty, (if Dean is HoD, the Dean of another Faculty nominated by the KAHE), The HoD of Department concerned, the faculty of the course and Dean from other discipline nominated by the KAHE and the CoE. If the Committee feels that the grievance is genuine, the script may be sent for external valuation; the marks awarded by the External examiner will be final. The student has to pay the prescribed fee for the same.

#### 19. ELIGIBILITY FOR THE AWARD OF THE DEGREE

A student shall be declared to be eligible for the conferment of the Degree if he / she has

- Successfully completed all the components prescribed under Part I to Part IV in the CBCS pattern to earn the minimum required credits as specified in the curriculum corresponding to his / her programme within the stipulated period vide class 2.1.
- Not any disciplinary action pending against him / her.
- The award of the degree must be approved by the Board of Management.

#### 20. CLASSIFICATION OF THE DEGREE AWARDED

20.1 Candidate who qualifies for the award of the Degree (vide clause 19) having passed the examination in all the courses in his / her first appearance, within the specified minimum number of semesters and securing a CGPA not less than 8 shall be declared to have passed the examination in the First Class with Distinction.

- 20.2 Candidate who qualifies for the award of the Degree (vide clause 19) having passed the examination in all the courses within the specified maximum number of semesters (vide clause 2.1), securing a **CGPA not less than 6.5** shall be declared to have passed the examination in the **First Class**.
- 20.3 All other candidates (not covered in clauses 20.1 and 20.2) who qualify for the award of the degree (vide Clause 19) shall be declared to have passed the examination in the **Second Class**.

# 21. PROVISION FOR WITHDRAWAL FROM END-SEMESTER EXAMINATION

- 21.1 Candidate due to valid reasons and on prior application, be granted permission to withdraw from appearing for the examination of any one course or consecutive examinations of more than one course in a semester examination.
- 21.2 Such withdrawal shall be permitted only once during the entire period of study of the degree programme.
- 21.3 Withdrawal of application is valid only if it is made within 10 days prior to the commencement of the examination in that course or courses and recommended by the HoD / Dean concerned and approved by the Registrar.
- 21.3.1 Notwithstanding the requirement of mandatory TEN days notice, applications for withdrawal for special cases under extraordinary conditions will be considered on the merit of the case.
- 21.4 Withdrawal shall not be construed as an appearance for the eligibility of a candidate for First Class with Distinction. This provision is not applicable to those who seek withdrawal during **VI semester**.
- 21.5 Withdrawal from the End semester examination is **NOT** applicable to arrears courses of previous semesters.
- 21.6 The candidate shall reappear for the withdrawn courses during the examination conducted in the subsequent semester.

#### 22. PROVISION FOR AUTHORISED BREAK OF STUDY

22.1 Break of Study shall be granted only once for valid reasons for a maximum of one year during the entire period of study of the degree programme. However, in extraordinary situation the candidate may apply for additional break of study not exceeding another one year by paying prescribed fee for break of study. If a candidate intends to temporarily discontinue the programme in the middle of the semester for

valid reasons, and to rejoin the programme in a subsequent year, permission may be granted based on the merits of the case provided he / she applies to the Registrar, but not later than the last date for registering for the end semester examination of the semester in question, through the Head of the Department stating the reasons therefore and the probable date of rejoining the programme.

- 22.2 The candidate thus permitted to rejoin the Programme after the break shall be governed by the Curriculum and Regulations in force at the time of rejoining. Such candidates may have to do additional courses as per the Regulations in force at that period of time.
- 22.3 The authorized break of study (for a maximum of one year) will not be counted for the duration specified for passing all the courses for the purpose of classification. (Vide Clause 20). However, additional break of study granted will be counted for the purpose of classification.
- 22.4 The total period for completion of the Programme reckoned from, the commencement of the first semester to which the candidate was admitted shall not exceed the maximum period specified in clause 2.1 irrespective of the period of break of study (vide clause 22.1) in order that he/she may be eligible for the award of the degree.
- 22.5 If any student is detained for want of requisite attendance, progress and good conduct, the period spent in that semester shall not be considered as permitted 'Break of Study' or 'Withdrawal' (Clause 21 and 22) is not applicable for this case.

#### 23. RANKING

A candidate who qualifies for the UG Degree programme passing all the Examinations in the first attempt, within the minimum period prescribed for the programme of study from Semester I through Semester VI to the programme shall be eligible for ranking. Such ranking will be confined to 10% of the total number of candidates qualified in that particular programme of study subject to a maximum of 10 ranks.

#### 24. SUPPLEMENTARY EXAMINATION

Supplementary Examination will be conducted only for the final semester students within ten days from the date of publication of results for students who have failed in one theory course only. Such students shall apply with prescribed fee to the Controller of Examinations within the stipulated time.

#### 25. DISCIPLINE

- 25.1. If a student indulges in malpractice in any of the Internal / External Examinations he / she shall be liable for punitive action as prescribed by the KAHE from time to time.
- 25.2. Every student is required to observe discipline and decorous behavior both inside and outside the campus and not to indulge in any activity which will tend to bring down the prestige of the KAHE. The erring students will be referred to the disciplinary committee constituted by the KAHE, to enquire into acts of indiscipline and recommend the disciplinary action to be taken.

#### 26. REVISION OF REGULATION AND CURRICULUM

Karpagam Academy of Higher Education may from time to time revise, amend or change the Regulations, Scheme of Examinations and syllabi if found necessary.

# Annexure I

S.No	Programme	Subject	Eligibility
1			Candidates who have passed Higher Secondary Education (XII) or any equivalent Examination conducted by a State Government or a University or Board under the 10+2 pattern taking Biology or Botany
	B. Sc.	Biochemistry	or Zoology or chemistry as subjects at the Higher Secondary level.
2	B. Sc.	Biotechnology	Candidates who have passed Higher Secondary Education (XII) or any equivalent Examination conducted by a State Government or a University or Board under the 10+2 pattern taking Biology or Botany or Zoology as subjects at the Higher Secondary level.
3			Candidates who have passed Higher Secondary Education (XII) or any equivalent Examination conducted by a State Government or a University or Board under the 10+2 pattern preferably taking Mathematics/Statistics/Computer/Information Science being one of the subjects (OR) 3-year diploma after 10 <sup>th</sup> or 10+2 pattern of education taking computer
	B. Sc.	Computer Science	science/maths as one of the subject.
4	D.G.		Candidates who have passed Higher Secondary Education (XII) or any equivalent Examination conducted by a State Government or a University or Board under the 10+2 pattern taking Mathematics /statistics as subjects at the Higher Secondary level. (OR) 3 year diploma after 10 <sup>th</sup> or 10+2 pattern of
5	B.Sc.	Mathematics	education taking maths as one of the subject.  Candidates who have passed Higher Secondary Education (XII) or any equivalent Examination conducted by a State Government or a University or Board under the 10+2 pattern taking Physics as one of the subjects at the Higher Secondary level (OR)  3 year diploma after 10 <sup>th</sup> or 10+2 pattern of education
	B.Sc.	Physics	taking physics as one of the subject.
6	B. Sc.	Chemistry	Candidates who have passed Higher Secondary Education (XII) or any equivalent Examination conducted by a State Government or a University or Board under the 10+2 pattern taking Chemistry as one of the subjects at the Higher Secondary level.
7	D. 50.	Chemistry	Candidates who have passed Higher Secondary
-	B. Sc.	Microbiology	Education (XII) or any equivalent Examination conducted by a State Government or a University or

			Do and under the 10+2 nottons taking Dieleges on Detans
			Board under the 10+2 pattern taking Biology or Botany
0			or Zoology as subjects at the Higher Secondary level.
8			Candidates who have passed Higher Secondary
			Education (XII) or any equivalent Examination
			conducted by a State Government or a University or
			Board under the 10+2 pattern preferably taking
			Mathematics/Statistics/Computer/Information Science
			being one of the subjects (OR) 3 year diploma after
		Information	10 <sup>th</sup> or 10+2 pattern of education taking computer
	B. Sc.	Technology	science/maths as one of the subject.
9			Candidates who have passed Higher Secondary
			Education (XII) or any equivalent Examination
			conducted by a State Government or a University or
			Board under the 10+2 pattern preferably taking
			Mathematics/Statistics/Computer/Information Science
			being one of the subjects (OR) 3 year diploma after
		Computer	10 <sup>th</sup> or 10+2 pattern of education taking computer
	B. Sc.	Technology	science/maths as one of the subject.
10			Candidates who have passed Higher Secondary
			Education (XII) or any equivalent Examination
			conducted by a State Government or a University or
			Board under the 10+2 pattern preferably taking
			Mathematics/Statistics/Computer/Information Science
			being one of the subjects (OR) 3-year diploma after
		Computer Science(	10 <sup>th</sup> or 10+2 pattern of education taking computer
	B.Sc.	Cognitive Systems)	science/maths as one of the subject.
11	2.20	cogmit (cojstems)	Candidates who have passed Higher Secondary
11			Education (XII) or any equivalent Examination
			conducted by a State Government or a University or
			Board under the 10+2 pattern preferably taking
		Computer Science	Mathematics/Statistics/Computer/Information Science
		(Artificial	being one of the subjects (OR) 3 year diploma after
		Intelligence and	
	D Co	<u> </u>	10 <sup>th</sup> or 10+2 pattern of education taking computer
12	B.Sc.	Data Science)	science/maths as one of the subject.
12			Candidates who have passed Higher Secondary
		Commutan	Education (XII) or any equivalent Examination
	DCA	Computer	conducted by a State Government or a University or
10	BCA	Application	Board under the 10+2 pattern.
13			Candidates who have passed Higher Secondary
			Education (XII) or any equivalent Examination
			conducted by a State Government or a University or
			Board under the 10+2 pattern taking Physics as one of
			the subjects at the Higher Secondary level (OR)
			3 year diploma after 10 <sup>th</sup> or 10+2 pattern of education
		Applied Science	taking the respective subject as one of the subject.
	B.Sc.	(Material Science)	

14			Candidates who have passed Higher Secondary
			Education (XII) or any equivalent Examination
			conducted by a State Government or a University or
			Board under the 10+2 pattern taking Physics as one of
			the subjects at the Higher Secondary level (OR)
		Applied Science	3 year diploma after 10 <sup>th</sup> or 10+2 pattern of education
	B.Sc.	(Foundary Science)	taking the respective subject as one of the subject.
15			Candidates who have passed Higher Secondary
			Education (XII) or any equivalent Examination
			conducted by a State Government or a University or
	B. Com.	Commerce	Board under the 10+2 pattern.
16			Candidates who have passed Higher Secondary
		Commerce with	Education (XII) or any equivalent Examination
	B.Com	Computer	conducted by a State Government or a University or
	(CA)	Applications	Board under the 10+2 pattern.
17			Candidates who have passed Higher Secondary
		Commerce with	Education (XII) or any equivalent Examination
	B. Com.	Professional	conducted by a State Government or a University or
	(PA)	Accounting	Board under the 10+2 pattern.
18			Candidates who have passed Higher Secondary
		Commerce with	Education (XII) or any equivalent Examination
	B. Com.	Business Process	conducted by a State Government or a University or
	(BPS)	Services	Board under the 10+2 pattern.
19			Candidates who have passed Higher Secondary
			Education (XII) or any equivalent Examination
		Business	conducted by a State Government or a University or
	B.B.A.	Administration	Board under the 10+2 pattern.
			Candidates who have passed Higher Secondary
			Education (XII) or any equivalent Examination
			conducted by a State Government or a University or
20	B. Com	Financial Analytics	Board under the 10+2 pattern.
21			Candidates who have passed Higher Secondary
		International	Education (XII) or any equivalent Examination
		Accounting and	conducted by a State Government or a University or
	B. Com	Finance	Board under the 10+2 pattern.

#### PROGRAM OUTCOMES: The program must enable students to attain by the time of graduation

- a) An ability to apply knowledge of computing and mathematics appropriate to the program's student outcomes and to the discipline
- b) An ability to analyze a problem, and identify and define the computing requirements appropriate to its solution
- c) An ability to design, implement and evaluate a computer-based system, process, component or program to meet desired needs.
- d) An ability to function effectively on teams to accomplish a common goal
- e) An understanding of professional, ethical, legal, security and social issues and responsibilities
- f) An ability to communicate effectively with a range of audiences
- g) An ability to use current techniques, skills and tools necessary for computing practice
- h) An ability to use and apply current technical concepts and practices in the core information technologies of human computer interaction, information management, programming, networking and web systems and technologies
- i) An ability to effectively integrate IT-based solutions into the user environment
- j) An understanding of best practices and standards and their application

#### PROGRAM SPECIFIC OUTCOME (PSOs)

- k) Understand analyze and develop computer programs in the areas related to Database systems and Big data Analytics, cloud computing, soft computing, IoT, Image processing, Green computing, web designing, mobile computing and networking for efficient design of computer-based system of varying complexity.
- 1) Apply standard software Engineering practices and strategies in software project development using open-source programming environment to deliver a quality for business success.
- m) Be acquainted with the contemporary issues, latest trends in technological development and thereby innovate new ideas and solutions to existing problems.
- n) An ability to produce cost effective, quality and maintainable software products and solutions (services) meeting the global standards and requirements with the knowledge acquired and using the emerging techniques, tools and software engineering methodologies and principles and able to comprehend and write effective project reports in multidisciplinary environment in the context of changing technologies.

#### PROGRAMME EDUCATIONAL OBJECTIVES (PEOs)

PEO I: To be a working Information Technology (IT) professional with core competencies that

can be used on multi-disciplinary projects

PEO II: To understand the importance of relationship building within the IT industry

PEO III: To understand the need for lifelong learning in the exploration and journey in IT

PEO IV: To understand, evaluate and practice ethical behavior within the IT industry

PEO V: To be cognizant of security issues and their impacts on industry

#### **MAPPING of PEOs and POs**

POs	a	b	c	d	e	f	f	h	i	j	k	1	m	n
PEO I	X	X	X				X	X	X				X	
PEO II				X	X	X								X
PEO III	X	X						X		X	X			
PEO IV			X	X	X				X			X		
PEO V					X					X		X		

# DEPARTMENT OF COMPUTER SCIENCE FACULTY OF ARTS, SCIENCE AND HUMANITIES UG PROGRAM (CBCS) – B.Sc. COMPUTER TECHNOLOGY

**(2021–2022 Batch and onwards)** 

Course code	Name of the course		jectives nd out omes	hours / week			Cred	Maximum Marks			Catego ry	Page No
		PEOs	POs	L	T	P		CIA	ESE	Total		
								40	60	100		
	SE	MES	TER - I				•					
21LSU101	Language – I	IV	d,e	4	-	-	4	40	60	100	AEC	1
21ENU101	English - I	I	d,f	4	-	-	4	40	60	100	AEC	4
21CTU101	Object Oriented Programming Using C++	I	a,b,c	4	-	-	4	40	60	100	Core Course	5
21CTU102	Web Designing	I	b,c,g	4	-	-	4	40	60	100	Core Course	7
21CTU103	Numerical Methods	III	h,j	4	-	-	4	40	60	100	Allied	9
21CTU111	Object Oriented Programming Using C++ Practical	I	a,b,c,	-	-	4	2	40	60	100	Core Course	11
21CTU112	Web Designing Practical	I	b,c,g			3	2	40	60	100	Core Course	13
21CTU113	Numerical Methods Practical	III	h,j			3	2	40	60	100	Allied	16
	Semester Total			20	-	10	26	320	480	800		
	SEN	<b>MEST</b>	TER – II	[								
21LSU201	Language – II	IV	d,e	4	-	-	4	40	60	100	AEC	17
21ENU201	English - II	II	d,f	4	-	-	4	40	60	100	AEC	20
21CTU201	Programming in Java	I	c,h,i	6	-	-	6	40	60	100	Core Course	21
21CTU202	Discrete Structures	IV	e,i	5	-	-	5	40	60	100	Allied	24
21CTU211	Programming in Java Practical	I	a,c,h,i	-	-	4	2	40	60	100	Core Course	26
21CTU212	Discrete Structures Practical	IV	e,i	-	-	4	2	40	60	100	Allied	28
21AEC201	Environmental Studies	I	a,c,g	3	-	-	3	40	60	100	AEC	30
				22		8	26	280	420	700		
	SEN	IEST	ER – II	I								
21CTU301	Data Structures	I	a,b,c	4	-	-	4	40	60	100	Core Course	33
21CTU302	Relational Database Management Systems	II	a,b,c,	4	-	-	4	40	60	100	Core Course	35
21CTU303	Operations Research	I	a,b,c,	4	-	-	4	40	60	100	Allied	37
21CTU304A	Programming in Python	I	a,b,c	3	_	_	3	40	60	100	SEC	39
21CTU304B	Scripting Language											41
21CTU311	Data Structures Practical	II	b,h,j	-	-	4	2	40	60	100	Core Course	43

21CTU312	Relational Database	I	a,b,c,	Ι_	Τ_	4	2	40	60	100	Core	45
21010312		1		_	-	1		40	00	100	Course	40
	Management Systems Practical		g								Course	
21CTU313		I	a b a	_	_	4	2	40	60	100	Allied	50
21010313	Operations Research	1	a,b,c,	-	_	4		40	60	100	Ameu	50
2107112144	Practical Produced in Produced		g									51
21CTU314A	Programming in Python	I	a,b,c	-	-	3	1	40	60	100	SEC	31
21CTU314B	Practical Scripting Language Practical											53
21C1U314B	Scripting Language Fractical			15		15	22	320	480	800		55
	SEM	IFST	ER – IV			13	22	320	400	800		
21CTU401	Operating Systems	V	b,c,g	4	-	l _	4	40	60	100	Core	55
21010401	Operating Systems	•	0,0,5	-			_	40		100	Course	00
21CTU402	Software Engineering and	II	a,b,c,	4	<b>-</b>	-	4	40	60	100	Core	57
21010.02	Testing		g								Course	0.
21CTU403	Business Accounting	I	a,b,c,	4	_	-	4	40	60	100	Allied	59
			g									
21CTU404A	.Net Programming		a,b,c,									61
21CTU404B	Android Programming	I	g g	3	-	-	3	40	60	100	SEC	63
		* 7						40	00	400	<u> </u>	
21CTU411	Operating System Practical	V	a,b,c,	-	-	4	2	40	60	100	Core Course	65
21CTU412	Cofees Engineering and	TT	g h h :			1	2	40	60	100		67
21010412	Software Engineering and	II	b,h,j	-	-	4		40	60	100	Core	07
	Testing Practical										Course	
21CTU413	Business Accounting Practical	I	a,b,c,	-	-	4	2	40	60	100	Allied	69
			g									
21CTU414A	.Net Programming Practical	I	b,h,j	_	_	3	1	40	60	100	SEC	71
21CTU414B	Android Programming Practical	-	0,11,1								BEC	73
15   15   22   320   480   800   SEMESTER – V												
24 0777 7 7 0 4					1	1		1 40		1 400	~	
21CTU501	Data Communication and	V	a,b,c	4	-	-	4	40	60	100	Core	75
21.0771.1502.4	Networks	T	1	4			4	40	00	400	Course	77
21CTU502A	PHP Programming	I	a,b,c	4	-	-	4	40	60	100	DSE	77
21CTU502B	Data Mining											79
21CTU503A	Digital Image Processing	III	a,b,c	4	-	-	4	40	60	100	DSE	81
21CTU503B	Data Science											83
21CTU504A	Machine Learning	I	a,b,c	3	-	-	3	40	60	100	DSE	85
21CTU504B	Computer Graphics and											87
	Multimedia											
21CTU511	Data Communication and	I	a,b,c,	-	-	4	2	40	60	100	Core	89
	Networks Practical		g								Course	
2100015124	DIID Days and the Division of	***					_	40	00	400	Dan	04
21CTU512A	PHP Programming Practical	III	a,b,c,			4	2	40	60	100	DSE	91
21CTU512B	Data Mining Practical		g			ļ.,		10		100	F ~=	93
21CTU513A	Digital Image Processing	III	a,b,c			4	2	40	60	100	DSE	95
21CTU513B	Practical Data Science Practical	1										98
21CTU513B 21CTU514A	1	т	o b a			3	1	40	60	100	Den	101
	Machine Learning Practical	I	a,b,c			٥		40	00	100	DSE	
21CTU514B	Computer Graphics and Multimedia Practical											103
	Withinedia Fractical			15	1	15	22	320	480	800		
	Ĭ	1	1	10	1	13		320	40U	OUU	l	

SEMESTER – VI												
21CTU601	Artificial Intelligence	I	b,c,g	4	-	-	4	40	60	100	Core	105
											Course	
21CTU602A	Cloud Computing	II	b,c,h,i	4	-	-	4	40	60	100	DSE	107
21CTU602B	Principles of Compiler Design											109
21CTU603A	Big Data Analytics	II	b,c,g	3			3	40	60	100	DSE	111
21CTU603B	E-Commerce Technologies											113
21CTU611	Artificial Intelligence Practical	II	a,b,c,	-	-	4	2	40	60	100	Core	116
			g								Course	
21CTU612A	Cloud Computing Practical	II	b,c,h,i			4	2	40	60	100	DSE	118
21CTU612B	Principles of Compiler Design											120
	Practical											
21CTU613A	Big Data Analytics Practical	II	b,c,g			3	1	40	60	100	DSE	122
21CTU613B	E-Commerce Technologies											124
	Practical											
21CTU691	Project	III	a,b,c,	8	-	-	6	40	60	100	Core	126
			g								Course	
ECA/NCC/NS	S/Sports/General interest etc											
	Semester Total			19	-	11	22	280	420	700		
	Program Total			106	-	74	140	1840	2760	4600		

Ability Enhancement Courses (AEC)								
Course Code	Name of the Course							
21LSU101	Language – I							
21ENU101	English-I							
21LSU201	Language – II							
21ENU201	English –II							
21AEC201	Environmental Studies							

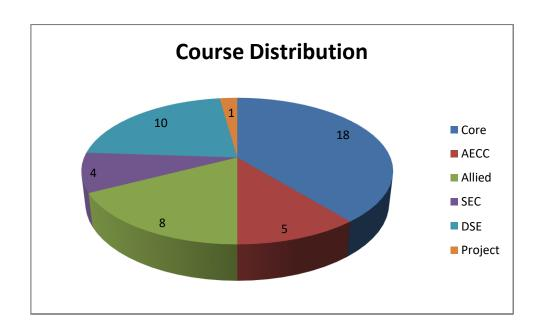
	Allied Courses							
Semester	Course Code	Name of the Course						
I	21CTU103	Numerical Methods						
	21CTU113	Numerical Methods Practical						
II	21CTU202	Discrete Structures						
	21CTU212	Discrete Structures Practical						
III	21CTU303	Operations Research						
	21CTU313	Operations Research Practical						
IV	21CTU403	Business Accounting						
	21CTU413	Business Accounting Practical						

SKILL ENHANCEMENT COURSE (SEC)								
Semester	<b>Course Code</b>	Name of the Course						
	21CTU304A	SEC-1: Programming in Python						
Semester - III	21CTU304B	SEC-1: Scripting Language						
	21CTU314A	SEC Practical-1: Programming in Python						
		Practical						
	21CTU314B	SEC Practical-1: Scripting Language Practical						
	21CTU404A	SEC-2: .Net Programming						
Semester - IV	21CTU404B	SEC-2: Android Programming						
	21CTU414A SEC Practical-2: .Net Programming Pract							
	21CTU414B	SEC Practical-2: Android Programming						
		Practical						

	DISCIPLINE SPECIFIC ELECTIVE (DSE)							
Semester	Semester Course Code Name of the Course							
	21CTU502A	DSE-1: PHP Programming						
	21CTU502B	DSE-1 : Data Mining						
	21CTU503A	DSE-2: Digital Image Processing						
	21CTU503B	DSE-2: Data Science						
~	21CTU504A	DSE-3: Machine Learning						
Semester - V	21CTU504B	DSE-3: Computer Graphics and Multimedia						
	21CTU512A	DSE Practical-1: PHP Programming Practical						
	21CTU512B	DSE Practical-1: Data Mining Practical						
	21CTU513A	DSE Practical-2: Digital Image Processing						
		Practical						
	21CTU513B	DSE Practical-2: Data Science Practical						
	21CTU514A	DSE Practical-3: Machine Learning Practical						
	21CTU514B	DSE Practical-3: Computer Graphics and						
		Multimedia Practical						
	21CTU602A	DSE-4: Cloud Computing						
	21CTU602B	DSE-4: Principles of Compiler Design						
Semester -VI	21CTU603A	DSE-5: Big Data Analytics						
Schiester - VI	21CTU603B	DSE-5: E-Commerce Technologies						
	21CTU612A	DSE Practical-4: Cloud Computing Practical						
	21CTU612B	DSE Practical-4: Principles of Compiler Design Practical						
	21CTU613A	DSE Practical-5: Big Data Analytics Practical						
	21CTU613B	DSE Practical-5 E-Commerce Technologies						
		Practical						

## **Course Distribution Table:**

Category	No. of	Total	
	Theory	Practical	
Core	9	9	18
AECC	5	0	5
Allied	4	4	8
SEC	2	2	4
DSE	5	5	10
Project	1	0	1
Total	25	20	46



Semester – I 21LSU101 Language – I 4H – 4C

Instruction Hours / week: L: 4 T: 0 P: 0 Marks: Internal: 40 External: 60 Total: 100 End Semester Exam: 3 Hours

## பாடத்திட்டப் பொதுநோக்கம்

- கற்றல் வழி சிந்தனைத் திறனையும், கருத்து வெளிப்பாட்டுத் திறனையும் மேம்படுத்துதல்.
- ஆய்வுநோக்கை மேம்படுத்துதல்.
- இலக்கியங்கள் உணர்த்தும் வாழ்வின் நுட்பமான பகுதிகளை உணர்த்துதல்.
- மனித மனத்தினைப் பக்குவப்படுத்துதலில் இலக்கியம் தரும் பங்கினை உணர்த்துதல்.
- வளர்ந்து வரும் சமூகத்தில் அறஉணர்வு, பண்பாடு போன்றவை குறித்து அறிவூட்டல்.
- அரசுத் தேர்வுகளுக்கு மாணவர்களை ஆயத்தமாக்குதல்.

## பாடத்திட்டப் பயன் விளைவு

- இந்திய குடியுரிமைப் பணி முதலான போட்டித் தேர்வுகளில், விருப்பப் பாடமாக இடம்பெறுகின்ற, 'தமிழ் இலக்கிய வரலாறு' குறித்த முழுமையான அறிமுகம் பெற்றிருத்தல்.
- கல்வெட்டியல், ஓலைச்சுவடியியல் மற்றும் தொல்லியல் சார்ந்த ஆவணத் தேடலுக்குரிய ஆய்வுமனப்பான்மையுடன், இலக்கியங்களை அணுகுதல்.
- தமிழின் வளர்ச்சித் துறையாகிய, 'அறிவியல் தமிழ்'; 'இணைய தமிழ்' குறித்த பன்நோக்கு அணுகுமுறையிலான ஆய்வுச் சிந்தனை மேம்பாடு.
- வேலைவாய்ப்புக்குரிய சுயதிறன் மேம்பாட்டுடன், படைப்பாக்கத்திறன் மேம்பாடும் பெற்றிருத்தல்.
- சமுதாய மற்றும் வாழ்வியல் மதிப்புகளைப் பேணுவதற்கு உறுதுணையாக இலக்கியங்களை நாடுகின்ற மனப்பான்மை.
- மொழிபெயப்புத் துறைசார்ந்த வேலைவாய்புத் திறன் பெற்றிருத்தல்.

# அலகு – l : தமிழ் இலக்கிய வரலாறு – l

# (8 மணிநேரம்)

முச்சங்க வரலாறு - சங்க இலக்கியத்தொகுப்பு - பாட்டும் தொகையும் - சங்கஇலக்கியச் சிறப்பியல்புகள் - சங்கம் மருவிய காலம் - பதினெண்கீழ்க்கணக்கு நூல்கள் – திருக்குறள் -நாலடியார் - நான்மணிக்கடிகை - பழமொழி நானுறு – பிற்கால அறஇலக்கியங்கள் - கொன்றை வேந்தன் – நீதிநூல் - காப்பியங்கள் - தமிழில் காப்பிய இலக்கணம் - தமிழில் பெருங்காப்பியங்களும் சிறு காப்பியங்களும் - இரட்டைக்காப்பியங்களாகச் சிலம்பும் மேகலையும்.

# அலகு – II : சங்க இலக்கியம்

# (12 மணிநேரம்)

# அ). எட்டுத்தொகை

**நற்றிணை :** கொண்டல் மாமழை – குறிஞ்சி – தலைவன் கூற்று - 140

குறுந்தொகை: வாரார் ஆயினும், வரினும் –முல்லை– தலைவி கூற்று - 110

ஐங்குறுநூறு: மருதம் –தோழி கூற்று-வேட்கைப்பத்து: வாழிஆதன் வாழி அவினி - 6

**பதிற்றுப்பத்து :** சிதைந்தது மன்ற - 27

பரிபாடல்: புறத்திரட்டு- மதுரை நகர்ச்சிறப்பு –

உலகம் ஒரு நிறையாத்தான்-7, மாயோன் கொப்பூழ்-8, செய்யாட்கு இழைத்த-9, கார்த்திகை காதில்-10, ஈவாரைக் கொண்டாடி-11.

**கலித்தொகை :** பாலைக்கலி- செவிலி – எறித்தரு கதிர்தாங்கி-9

அகநானுறு: அன்னை அறியினும் அறிக – தோழி - நெய்தல் - 110

**புறநானுறு**: யாதும் ஊரே யாவருங் கேளிர் –பொதுவியல்- 192

ஆ). பத்துப்பாட்டு: நெடுநல்வாடை - கார்காலச் சிறப்பு : வையகம் பனிப்ப -1-70

# அலகு – III : அற இலக்கியம்

# (10 மணிநேரம்)

1. **திருவள்ளுவர்- திருக்குறள்** – அதிகாரம் 67 – வினைத்திட்பம்,

அதிகாரம் 100 - பண்புடைமை

- 2. **முன்றுறையரையனார் பழமொழி நானூறு** 5 பாடல்கள்
- உணற்கு இனிய 5, பரந்த திறலாரை 32, நெடியது காண்கிலாய் 46, இனி யாரும் 153, உரைசான்ற 195.
- 3. **ஒளவையார் கொன்றை வேந்தன்** (1-50 பாடல்கள்)

அன்னையும் பிதாவும் – புலையும் கொலையும் களவும் தவிர்

4. **வேதநாயகம்பிள்ளை - நீதிநூல்** – (அதிகாரம்-7-தாய்தந்தையரைப் போற்றுதல்-தேர்ந்தெடுக்கப்பட்ட 5 பாடல்கள்)

சின்னவோர் பொருள், கடவுளை வருந்தி, எப்புவிகளும், வைத்தவர், ஈன்றவர்

# அலகு - IV : காப்பிய இலக்கியம்

(10 மணிநேரம்)

(**அ**). **சிலப்பதிகாரம்** ( 5 மணிநேரம்)

மங்கல வாழ்த்துப் பாடல்: (21-29)- நாக நீள் நகரொடு-கண்ணகி என்பாண் மன்னோ .

வழக்குரை காதை, (48-56) - நீர்வார் கண்ணை-புகா ரென்பதியே .

வஞ்சின மாலை: (5-34) - வன்னிமரமும் – பிறந்த பதிப் பிறந்தேன்.

நடுகற் காதை: (207-234) - அருத்திற லரசர் – மன்னவ ரேறென்

வாழ்த்துக்காணத் வடுற்கு என்னே மின் குண்டு கண்டு முனிகு ம்விற் இறான் இமால்.

## **(ஆ). மணிமேகலை** (5 மணிநேரம்)

# பசியின் கொடுமை: பாத்திரம் பெற்ற காதை:

'போதி நீழல்' - 'பெருகியதன்றோ', 'ஆற்றுநா்க்களிப்போர்' - 'நல்லறம் கண்டனை' (73-98). **சிறைக்கோட்டம் அறக்கோட்டமாக்கிய காதை**: மாவண் கிள்ளிக்கு காவலன்

உரைத்தவை:

'பைஞ்சேறு மெழுகாப் பசும்பொன் மண்டபத்து -அறவோர்க் காக்கினன் அரசாள் வேந்தன்' (116-163).

# அலகு- V : அடிப்படை இலக்கணமும் பயன்பாட்டுத்தமிழும் - **l (8 மணிநேரம்)** அ). **எழுத்து, சொல், பொருள் இலக்கணங்கள்** (4 மணிநேரம்)

- 1. முதல் மற்றும் சார்பெழுத்துகள் பெயர், வினை, இடை, உரிச்சொல் முதலான அடிப்படை இலக்கண விளக்கப் பயிற்சிகள்
- 2). அகத்திணை மற்றும் புறத்திணை இலக்கணங்கள்

# **ஆ**). **கடிதப்பயிற்சி** (4 மணிநேரம்)

- 1. தன்விவரக் குறிப்புடன் வேலை வேண்டி விண்ணப்பம் எழுதுதல்
- 2. பல்கலைக்கழகப் பன்னாட்டுக்கருத்தரங்கச் செய்தியை நாளிதழில் வெளியிட வேண்டி நாளிதழின் பதிப்பாசிரியருக்குக் கடிதம்
- 3. கருத்தரங்கப் பங்கேற்புக்கு அனுமதிக் கடிதம்
- 4. பல்கலைக்கழக விழாவுக்குத் தலைமையேற்க வேண்டி, மாவட்ட ஆட்சியருக்கு விண்ணப்பம்
- 5. கல்விகடன் வேண்டி வங்கிமேலாளருக்கு விண்ணப்பம்
- 6. வசிப்பிடத்திற்கு அடிப்படை வசதி வேண்டி வட்டாட்சியருக்கு விண்ணப்பம்
- 7. தேசியவிருது பெற்ற நண்பனுக்குப் பாராட்டுக் கடிதம்
- 8. புத்தகங்கள் அனுப்பி உதவவேண்டி, பதிப்பகத்தாருக்கு விண்ணப்பம்

# பாட நூல்: கற்பகச்சோலை – தமிழ் ஏடு.

வெளியீடு: மொழிகள் துறை – தமிழ்ப்பிரிவு, கற்பகம் உயர்கல்விக்கழகம்.  $\begin{array}{ccc} Semester-I \\ 21ENU101 & English-I & 4H-4C \end{array}$ 

Instruction Hours / week: L: 4 T: 0 P: 0 Marks: Internal: 40 External: 60 Total: 100 End Semester Exam: 3 Hours

#### **Course Objectives (CO)**

- To give basic knowledge on grammar.
- To train communication in real life situation.
- To be familiar with the four basic skills of English.
- To train students to acquire proficiency in English by reading different genres of literature and learning grammar.
- To provide aesthetic pleasure through literature.
- To develop the moral values of students.

#### **Course Outcomes (COs)**

- 1. Retrieve fundaments of English language to construct error free sentences.
- 2. Develop the knowledge of interpersonal skills.
- 3. Establish and maintain social relationships.
- 4. Develop communication skills in business environment.
- 5. Refine communication competency through LSRW skills.
- 6. Improving intrapersonal skills through literary works.

#### **UNIT - I:** Grammar

Types of Sentences, Subject and Predicate, Parts of Speech, Tenses, Preposition and Articles

#### **UNIT – II:** Communication Exercise

Importance of Business Language- Words often Confused- Words often Misspelt-Common Errors in English- Charts and Pictorial Writing.

#### **UNIT – III:** Interpersonal Skills

Greetings & Introduction- Giving & Denying Permission- Telephone Etiquette-Oral Presentation – Plan, PowerPoint Presentation- Preparation of Speech- Audience psychology- Secrets of Good Delivery

#### **UNIT - IV: LSRW Skills**

**Listening**- Listening and its types, Basic Listening Lessons

**Speaking-** Basics of speaking, Regular English, Business English, Interview English

Reading- Reading and its purposes, Types of Reading, Reading Techniques

Writing- Types of Writing, Components of Writing, Language and Style with accordance to the contexts

#### **UNIT - V: Literature**

Prose: Let's Do What India Needs from Us - Dr. A.P.J. Abdul Kalam

**Poem**: A Prayer for My Daughter - W.B. Yeats

Short Story: Sparrows- K. Ahmad Abbas

Suggested Reading: Hewings Martin,2013Advanced Grammar in Use, Cambridge

**University Press** 

Haines Simon, 2015 Advanced Skills, A resource Book of Advanced-Level Skill Activities

21CTU101

Instruction Hours / week: L: 4 T: 0 P: 0 Marks: Internal: 40 External: 60 Total: 100 End Semester Exam: 3 Hours

#### **Course Objectives (CO)**

- To understand how C++ improves C with object-oriented feature.
- To learn the syntax and semantics of classes in C++ programming language.
- To learn how to perform operator overloading and inheritance.
- To learn how to design C++ using pointers.
- To learn file handling in C++.
- To learn the characteristics of an object-oriented programming language: data abstraction and information hiding, inheritance, and dynamic binding of the messages to the methods.

#### **Course Outcomes (COs)**

Upon completion of this course the students will be able to:

- 1. Understand the difference between top-down and bottom-up approach.
- 2. Apply the concepts of object-oriented programming in constructor and destructor.
- 3. Understand how to apply the major object-oriented concepts to implement inheritance and polymorphism.
- 4. Apply pointer concepts in C++
- 5. Use the concepts of preprocessor directives and macros.
- 6. Understand about the code reusability with the help of user defined functions.

#### **Unit I - Introduction**

Principles of object-oriented programming: Basic concepts of object-oriented programming – Benefits of OOP – Applications of OOPs – Structure of C++ Program C++ Tokens – Control Statement – Decision Making Statements- Loop Statements - Inline Functions – Friend Function - Function Overloading.

#### **Unit II - Control Structure, Functions and Constructors**

Classes and Objects: Specifying a class – Creating Objects – Accessing Class Members – Defining Member Functions – Static Data Members – Static Member Functions - Array of Objects – Friend Functions. Constructors and Destructors: - Constructors – Parameterized Constructors - Multiple Constructors in a Class – Constructors with Default Arguments - Copy Constructor - Dynamic Constructor – Destructors.

#### **Unit III - Operator Overloading and Inheritance**

Operator overloading: Defining operator overloading – overloading unary operators – overloading binary operators – overloading binary operators using friends – type conversions.

Inheritance: - Inheritance – defining derived classes – single, multilevel, multiple, hierarchical inheritance- hybrid inheritance – virtual base classes – abstract classes.

# **Unit IV - Pointers and I/O Operations**

Pointers: Pointers to objects – this pointer – pointers to derived classes – virtual functions- Pure Virtual Functions. Managing console I/O operations:- C++ streams – C++ stream classes – unformatted I/O operations – formatted console I/O operations – Managing output with manipulators.

#### **Unit V - File Management**

Files - Classes for file stream operations – Opening and Closing a file – sequential input and output operations – updating a file random access – Command Line Arguments. Templates and Exceptions: - Templates – class templates – function templates – member function templates – exception handling.

#### **Suggested Readings**

- 1. Antonio Mallia, Francesco Zoffoli, 2019, C++ Fundamentals, Packt Publishing, Ltd.
- 2. Joel Murach, Mary Delamater, 2018, C++ Programming, Mike Murach & Associates Inc.
- 3. Bjarne Stroustroup, 2014, Programming Principles and Practice using C++, 2<sup>nd</sup> Edition, Addison-Wesley.
- 4. Stefan Bjornander, 2016, C++ Windows Programming, Published byPackt Publishing Ltd.
- 5. Harry, H. Chaudhary, 2014, Head First C++ Programming: The Definitive Beginner's Guide, First Create space Inc, O-D Publishing, LLC USA.
- 6. Debasish Jana, 2014, C++ And Object-Oriented Programming Paradigm, Published by PHI Learning Pvt. Ltd
- 7. Richard L. Stegman, 2016, Focus on Object-oriented Programming with C++, 6<sup>th</sup> Edition, CreateSpace Independent Publishing Platform.

- 1. www.programmingsimplified.com
- 2. www.programiz.com / cpp-programming
- 3. www.cplusplus.com
- 4. www.learncpp.com
- 5. www.udemy.com
- 6. https://nptel.ac.in/courses/106105151/
- 7. http://172.16.13.33/course/view.php?id=599

Semester – I 21CTU102 Web Designing 4H – 4C

Instruction Hours / week: L: 4 T: 0 P: 0 Marks: Internal: 40 External: 60 Total: 100 End Semester Exam: 3 Hours

#### **Course Objectives (CO)**

- To understand the concepts and architecture of the World Wide Web.
- To understand and practice markup languages
- Understand the technologies used in Web Programming.
- Know the importance of object-oriented aspects of Scripting.
- To understand and practice embedded dynamic scripting on client-side Internet Programming
- To gain some fluency programming in HTML, ASP, JavaScript and related languages, to design and implement one's own scripting language.

# **Course Outcomes (COs)**

Upon Completion of the course, the students will be able to

- 1. Design web pages.
- 2. Use technologies of Web Programming.
- 3. Apply object-oriented aspects to Scripting.
- 4. Create a basic website using HTML and Cascading Style Sheets.
- 5. Design and implement dynamic web page with validation using JavaScript objects and by applying different event handling mechanisms.
- 6. Develop web pages using ASP, JSP and VBScript, embedded dynamic scripting on client-side Internet Programming

#### Unit I - HTML

What is HTML -HTML Documents -Basic structure of an HTML document -Creating an HTML document - Mark up Tags -Heading-Paragraphs - Line Breaks - HTML Tags. Introduction to elements of HTML- Working with Text - Working with Lists, Tables -Working with Hyperlinks, Images and Multimedia .

#### **Unit II - Frames**

Introduction to Frame, <frameset> and <frame> Tag with its Attributes, Creating Frames, Linking Frames, <noframes> tag, Complex Framesets, Floating or Inline Frame. Forms:

<Form> Tag and its Attributes, <Input> Tag and its Attributes, Form Controls: Text Controls, Password Fields, Radio Buttons, Checkboxes, Reset and Submit Buttons, Form Control Selection, Option Processing and Text Area, Hidden Fields. Embedding Multimedia: Introduction, Embedding Multimedia, Inserting Sound/Audio Formats, Inserting Video File Formats.

#### **Unit III -CSS**

Concept of CSS- Creating Style Sheet - CSS Properties -CSS Styling: Background-Text Format-Controlling Fonts - Working with block elements and objects - Working with Lists and Tables - CSS Id and Class - Box Model: Introduction- Border properties- Padding Properties- Margin properties - CSS Advanced:Grouping-Dimension-Display-Positioning-Floating-Align-Pseudo class-Navigation Bar-Image Sprites-Attribute sector.CSS Color -Creating page Layout and Site Designs.

# **Unit IV - JavaScript Programming**

Introduction to JavaScript: Utility of JavaScript-Evolution of the JavaScript Language-JavaScript Versions and Browser Support- Differences Between Client-Side vs. Server-Side JavaScript-Statements and Operators-Variable Declarations- Operators and Statements- Operator Precedence- Implementing Control Constructs: Conditional and Looping Constructs-Implementing Functions: Defining Functions-Calling Functions- Passing Arguments- Local vs. Global Variables- Using the Return Statement-Nested Functions.

# **Unit V - JavaScript Objects**

The JavaScript Object Model and Hierarchy- JavaScript Object Properties-Object Methods- New Keyword- This Keyword- Creating New Object Instances Using Constructor Functions-JavaScript Object Constructor - String- Date and Array Objects- Construction of Custom Objects with Individual Properties and Methods . Event Handling: Event-Driven Programming Model - Handling Link Events, Window Events, Image Events, Form Events- Setting Event Handlers- In-Line or Referencing.

#### **Suggested Readings:**

- 1. "Web Coding & Development All-in-One For Dummies", Paul McFedries ,2018 "Fundamentals of Web Development", Randy Connolly, Ricardo Hoar ,2017
- 2. Principles of web design., Joel sklar, sixth edition, 2015
- 3. "HTML and CSS: Design and Build Websites", Jon Duckett, 2014
- 4. Thomas A Powell, Fritz Schneider, "JavaScript: The Complete Reference", Third Edition, Tata McGraw Hill, 2013

#### Websites:

- 1. http://www.freeCodeCamp Guides.com/
- 2. http://www. Codrops CSS Reference/
- 3. https://developer.mozilla.org/enUS/docs/Web/JavaScript/Guide.
- 4. http://www.w3schools.com.
- 5. https://nptel.ac.in/courses/106105084/
- 6. https://freevideolectures.com/blog/webdesign-online-courses-and-video-lectures/

.

Semester – I 21CTU103 Numerical Methods 4H – 4C

Instruction Hours / week: L: 4 T: 0 P: 0 Marks: Internal: 40 External: 60 Total: 100 End Semester Exam: 3 Hours

## Course Objectives (CO)

- To understand the basic concepts of numerical methods
- To develop the mathematical skills in the areas of numerical methods.
- To understand numerical techniques as powerful tool in scientific computing.
- To provide suitable and effective methods called Numerical Methods, for obtaining approximate representative numerical results of the problems.
- To solve problems in the field of Applied Mathematics, Theoretical Physics and Engineering which requires computing of numerical results using certain raw data.
- To solve complex mathematical problems using only simple arithmetic operations. The approach involves formulation of mathematical models of physical situations that can be solved with arithmetic operations.

#### **Course Outcomes (COs)**

On completion of the course students will be able to

- 1. Apply Numerical analysis which has enormous application in the field of Science
- 2. Familiar with numerical integration and differentiation, numerical solution of ordinary differential equations.
- 3. Familiar with calculation and interpretation of errors in numerical method.
- 4. Develop and apply the appropriate numerical techniques for the problem, interpret the results, and assess accuracy.
- 5. Understand the basics of Numerical Differentiation & Integration and numerical solutions of ordinary differential equations.
- 6. Understand the concepts of difference operators and the use of Interpolation.

#### UNIT I

The Solutions of Numerical Algebraic and Transcendental equations: Bisection method - iteration method - False Position method - Newton's method .

## **UNIT II**

Solution of Simultaneous Linear algebraic Equation – Gauss elimination method- Gauss Jordon method- Gauss Jacobi method- Gauss Seidel methods.

#### **UNIT III**

Interpolation: Gregory-Newton forward and backward interpolation Formula—equidistant terms with one or more missing values - Lagrange and Inverse Lagrange Interpolation formula.

#### **UNIT IV**

Numerical Differentiations: Newton's forward Difference and Newton's Backward Difference formula. Numerical Integration: Trapezoidal Rule & Simpson's Rule.

#### **UNIT V**

Numerical Solution of Ordinary Differential Equations: Taylor's series - Euler's method – Modified Euler's method - Runge-Kutta methods (fourth order Runge Kutta method only).

## **Suggested Readings**

- 1. P. Kandasamy, Dr. K. Thilagavathy, Dr. K. Gunavathi (2013), Numerical Methods, Published By S.Chand & Company Pvt. Ltd., New Delhi.
- **2.** M.K. Jain, S.R.K. Iyengar and Jain R.K (2012), Numerical Methods for Scientific and Engineering Computation, New Age International Publishers, New Delhi.
- **3.** T. Veerarajan and T. Ramachandran (2008), Numerical Methods with Programs in C, Tata McGraw-Hill Publishing company limited, New Delhi.
- **4.** B. Bradie (2007), A Friendly Introduction to Numerical Analysis, Pearson Education, India.

# e-Resources

- 1. https://youtu.be/tcqsLqlyjmk
- 2. https://youtu.be/0XcOwBY\_Ryw

Semester - I

#### 21CTU111

# Object Oriented Programming Using C++ Practical 4H – 2C

Instruction Hours / week: L: 0 T: 0 P: 4 Marks: Internal : 40 External : 60 Total: 100 End Semester Exam : 3 Hours

# **Course Objectives (CO)**

- To understand how C++ improves C with object-oriented feature.
- To learn the syntax and semantics of classes in C++ programming language.
- To learn how to perform operator overloading and inheritance.
- To learn how to design C++ using pointers.
- To learn file handling in C++.
- To learn the characteristics of an object-oriented programming language: data abstraction and information hiding, inheritance, and dynamic binding of the messages to the methods.

# **Course Outcomes (COs)**

Upon completion of this course the students will be able to:

- 1. Understand the difference between top-down and bottom-up approach.
- 2. Apply the concepts of object-oriented programming in constructor and destructor.
- 3. Understand how to apply the major object-oriented concepts to implement inheritance and polymorphism.
- 4. Apply pointer concepts in C++
- 5. Use the concepts of preprocessor directives and macros.
- 6. Understand about the code reusability with the help of user defined functions.

#### **List of Programs**

- 1. Write a C++ program to print sum of digits.
- 2. Write a C++ program to check palindrome number.
- 3. Write a program to swap numbers using friend function.
- 4. Write a program to perform multiplication of two matrices using operator overloading.
- 5. Write a program that will read 10 integers from user and store them in an array. Implement array using pointers.
- 6. Write a program which takes the radius of a circle as input from the user, passes it to another function that computes the area and the circumference of the circle and displays the value of area and circumference from the main() function.
- 7. Create the Person class. Create some objects of this class (by taking information from the user). Inherit the class Person to create two classes Teacher and Student class. Maintain the respective information in the classes and create, display and delete objects of these two classes (Use Runtime Polymorphism).
- 8. Write a C++ Program to store GPA of n number of students and display it where n is the number of students entered by user (Memory Management).

- 9. Write a program to demonstrate the try, catch block in C++
- 10. Write a C++ program that uses a single file for both reading and writing the data.

# **Suggested Readings**

- 1. Antonio Mallia, Francesco Zoffoli, 2019, C++ Fundamentals, Packt Publishing, Ltd.
- 2. Joel Murach, Mary Delamater, 2018, C++ Programming, Mike Murach & Associates Inc.
- 3. Bjarne Stroustroup, 2014, Programming Principles and Practice using C++,  $2^{nd}$  Edition, Addison-Wesley.
- 4. Stefan Bjornander, 2016, C++ Windows Programming, Published byPackt Publishing Ltd.
- 5. Harry, H. Chaudhary, 2014, Head First C++ Programming: The Definitive Beginner's Guide, First Create space Inc, O-D Publishing, LLC USA.
- 6. Debasish Jana, 2014, C++ And Object-Oriented Programming Paradigm, Published by PHI Learning Pvt. Ltd
- 7. Richard L. Stegman, 2016, Focus on Object-oriented Programming with C++, 6<sup>th</sup> Edition, CreateSpace Independent Publishing Platform.

- 1. www.programmingsimplified.com
- 2. www.programiz.com / cpp-programming
- 3. www.cplusplus.com
- 4. www.learncpp.com
- 5. www.udemy.com

21CTU112 Web Designing Practical

Semester – I 3H – 2C

Instruction Hours / week: L: 0 T: 0 P: 3 Marks: Internal: 40 External: 60 Total: 100

**End Semester Exam**: 3 Hours

## **Course Objectives (CO)**

- To understand the concepts and architecture of the World Wide Web.
- To understand and practice markup languages
- Understand the technologies used in Web Programming.
- Know the importance of object-oriented aspects of Scripting.
- To understand and practice embedded dynamic scripting on client-side Internet Programming
- To gain some fluency programming in HTML, ASP, JavaScript and related languages, to design and implement one's own scripting language.

# **Course Outcomes (COs)**

Upon Completion of the course, the students will be able to

- 1. Design web pages.
- 2. Use technologies of Web Programming.
- 3. Apply object-oriented aspects to Scripting.
- 4. Create a basic website using HTML and Cascading Style Sheets.
- 5. Design and implement dynamic web page with validation using JavaScript objects and by applying different event handling mechanisms.
- 6. Develop web pages using ASP, JSP and VBScript, embedded dynamic scripting on client-side Internet Programming

## **List of Programs**

- 1. Create HTML document with following formatting Bold, Italics, Underline, Colors, Headings, Title, Font and Font Width, Background, Paragraph, Line Brakes, Horizontal Line, Blinking text as well as marquee text.
- 2. Create HTML document with Ordered and Unordered lists, Inserting Images, Internal and External linking
- 3. Create HTML document with Table

- 4. Create Form with Input Type, Select and Text Area in HTML.
- 5. Create an HTML containing Roll No., student's name and Grades in a tabular form.
- 6. Create an HTML document (having two frames) which will appear as follows


About	
Department 1	This frame would show the contents according to the link clicked by the user on the left
Department 2	frame.
Department 3	

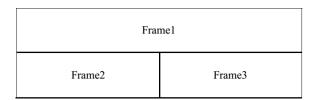
7. Create an HTML document containing horizontal frames as follows

Department Names (could be along with Logos)

Contents according to the Link clicked

- 8. Create a website of 6-7 pages with different effects as mentioned in above problems.
- 9. Create HTML documents (having multiple frames) in the following three formats





- 10. Create a form using HTML which has the following types of controls:
  - V. Text Box
  - VI. Option/radio buttons
  - VII. Check boxes
  - VIII. Reset and Submit buttons

## List of Programs using JavaScript: Create event driven program for following:

- 11. Print a table of numbers from 5 to 15 and their squares and cubes using alert.
- 12. Print the largest of three numbers. 81
- 13. Find the factorial of a number n.
- 14. Enter a list of positive numbers terminated by Zero. Find the sum and average of these numbers.
- 15. A person deposits Rs 1000 in a fixed account yielding 5% interest. Compute the amount in the account at the end of each year for n years.
- 16. Read n numbers. Count the number of negative numbers, positive numbers and zeros in the list.

#### **Suggested Readings**

- 1. "Web Coding & Development All-in-One For Dummies", Paul McFedries ,2018 "Fundamentals of Web Development", Randy Connolly, Ricardo Hoar ,2017
- 2. Principles of web design., Joel sklar, sixth edition, 2015
- 3. "HTML and CSS: Design and Build Websites", Jon Duckett, 2014
- 4. Thomas A Powell, Fritz Schneider, "JavaScript: The Complete Reference", Third Edition, Tata McGraw Hill, 2013

- 1. http://www.freeCodeCamp Guides.com/
- 2. http://www. Codrops CSS Reference/
- 3. https://developer.mozilla.org/enUS/docs/Web/JavaScript/Guide.
- 4. http://www.w3schools.com.

Semester - I

#### 21CTU113

#### **Numerical Methods Practical**

3H - 2C

Instruction Hours / week: L: 0 T: 0 P: 3 Marks: Internal: 40 External: 60 Total: 100 End Semester Exam: 3 Hours

# **Course Objectives (CO)**

- To understand the basic concepts of numerical methods
- To develop the mathematical skills in the areas of numerical methods.
- To understand numerical techniques as powerful tool in scientific computing.
- To provide suitable and effective methods called Numerical Methods, for obtaining approximate representative numerical results of the problems.
- To solve problems in the field of Applied Mathematics, Theoretical Physics and Engineering which requires computing of numerical results using certain raw data.
- To solve complex mathematical problems using only simple arithmetic operations. The approach involves formulation of mathematical models of physical situations that can be solved with arithmetic operations.

## **Course Outcomes (COs)**

On completion of the course students will be able to

- 1. Apply Numerical analysis which has enormous application in the field of Science
- 2. Familiar with numerical integration and differentiation, numerical solution of ordinary differential equations.
- 3. Familiar with calculation and interpretation of errors in numerical method.
- 4. Develop and apply the appropriate numerical techniques for the problem, interpret the results, and assess accuracy.
- 5. Understand the basics of Numerical Differentiation & Integration and numerical solutions of ordinary differential equations.
- 6. Understand the concepts of difference operators and the use of Interpolation.

# **List of Practical (Using any software)**

#### (Any 10 Programs)

- 1. Solution of simultaneous linear algebraic equations- Gauss Elimination Method
- 2. Solution of simultaneous linear algebraic equations- Gauss Jordan Method
- 3. Solution of simultaneous linear algebraic equations- Gauss Jacobi Method
- 4. Solution of simultaneous linear algebraic equations- Gauss Seidal Method
- 5. Computing Lagrange's interpolating polynomial
- 6. Computing Newton's interpolating polynomial
- 7. Numerical Integration Simpson's one third rule
- 8. Numerical Integration Simpson's three eight rule
- 9. Numerical Integration Trapezoidal rule
- 10. Solution for ordinary differential equation-Euler method.
- 11. Solution for ordinary differential equation- Runge Kutta Second order.

21LSU201 Language - II Semester – II 4H – 4C

Instruction Hours / week: L: 4 T: 0 P: 0 Marks: Internal: 40 External: 60 Total: 100 End Semester Exam: 3 Hours

# பாடத்திட்டப் பொது நோக்கம்

• கற்றல் வழி சிந்தனைத் திறனையும், கருத்து வெளிப்பாட்டுத் திறனையும் மேம்படுத்துதல்.

- ஆய்வுநோக்கை மேம்படுத்துதல்.
- இலக்கியங்கள் உணர்த்தும் வாழ்வின் நுட்பமான பகுதிகளை உணர்த்துதல்.
- மனித மனத்தினைப் பக்குவப்படுத்துதலில் இலக்கியம் தரும் பங்கினை உணர்த்துதல்.
- வளர்ந்து வரும் சமூகத்தில் அறஉணர்வு, பண்பாடு போன்றவை குறித்து அறிவூட்டல்.
- அரசுத் தேர்வுகளுக்கு மாணவர்களை ஆயத்தமாக்குதல்.

# பாடத்திட்டப் பயன் விளைவு

- இந்திய குடியுரிமைப் பணி முதலான போட்டித் தேர்வுகளில், விருப்பப் பாடமாக இடம்பெறுகின்ற, 'தமிழ் இலக்கிய வரலாறு' குறித்த முழுமையான அறிமுகம் பெற்றிருத்தல்.
- கல்வெட்டியல், ஓலைச்சுவடியியல் மற்றும் தொல்லியல் சார்ந்த ஆவணத் தேடலுக்குரிய ஆய்வுமனப்பான்மையுடன், இலக்கியங்களை அணுகுதல்.
- தமிழின் வளர்ச்சித் துறையாகிய, 'அறிவியல் தமிழ்'; 'இணைய தமிழ்' குறித்த பன்நோக்கு அணுகுமுறையிலான ஆய்வுச் சிந்தனை வளர்ச்சி.
- வேலைவாய்ப்புக்குரிய சுயதிறன் மேம்பாட்டுடன், படைப்பாக்கத்திறன் மேம்பாடும் பெற்றிருத்தல்.
- சமுதாய மற்றும் வாழ்வியல் மதிப்புகளைப் பேணுவதற்கு உறுதுணையாக இலக்கியங்களை நாடுகின்ற மனப்பான்மை.
- மொழிபெயப்புத் துறைசார்ந்த வேலைவாய்புத் திறன் பெற்றிருத்தல்.

# அலகு – l : தமிழ் இலக்கிய வரலாறு- ll

# (5 மணிநேரம்)

தமிழ் இலக்கிய வரிசையில் திருமுறைகளும் நாலாயிரத் திவ்யப்பிரபந்தமும் -பன்னிரு திருமுறைகள் அறிமுகம் - திருமுறை ஆசிரியர்களின் இலக்கியப் பங்களிப்பு-திருமுறைகளில் பக்திநெறியும் சமுதாய நோக்கும் - சமயக்குரவரின் அருள்நெறி - பன்னிரு ஆழ்வார்கள் வரலாறு - ஆழ்வார்களின் இலக்கியப் பங்களிப்பு - திவ்யப் பிரபந்தத்தில் பக்திநெறியும் இலக்கிய நயமும் - தமிழில் சிற்றிலக்கியக் காலமும் கருத்தும் -தொண்ணூற்றாறு வகைச் சிற்றிலக்கிய வரிசை - தமிழ் மொழியின் கவிதை - சிறுகதை – உரைநடை –இலக்கியங்களின் தோற்றம் – வளர்ச்சி – உத்திகள் – நாட்டுப்புற இலக்கியங்கள்-கொங்குநாட்டார் வாய்மொழி வழக்காறுகள்.

# அலகு – II : பக்தி இலக்கியமும் சிற்றிலக்கியமும்: (12 மணிநேரம்)

# அ). பக்தி இலக்கியம் (6 மணிநேரம்)

- 1. **1. சைவம்** பெரியபுராணம் இளையான்குடிமாறநாயனார் புராணம் (**19 பாடல்கள்**) . (அம்பொன் நீடிய, கொண்டு வந்து, ஆளு நாயகர், செல்வம் மேவிய, மாரிக் காலத்து, ஈர மேனியை, நமக்கு முன்பிங்கு, செல்லல் நீங்க, மற்றம் மாற்றம், உள்ளம் அன்பு, காலினால் தடவி, வந்தபின் மனைவியாரும், முறித்தவை அடுப்பின், வழிவரும் இளைப்பினோடும், மனைவியார் கொழுநர், கணவனார் தம்மை, அழுந்திய இடருள், மாலயற் கரிய, அன்பனே அன்பர் பூசை)
- 2. வைணவம் ஆண்டாள் நாச்சியார் திருப்பாவை: (11 பாடல்கள்): மார்கழித்திங்கள், வையத்து வாழ்வீர்காள், ஓங்கி உலகளந்த, ஆழி மழைக்கண்ணா, மாயனை மன்னுவட மதுரை, சிற்றம் சிறுகாலே, ஒருத்தி மகனாய், மாலே மணிவண்ணா, கூடாரை வெல்லும், கறவைகள் பின்சென்று, வங்கக்கடல் கடைந்த.

# ஆ). சிற்றிலக்கியம் (6 மணிநேரம்)

- 1. முக்கூடற் பள்ளு 2 பாடல்கள் சித்திரக் காலிவாலான் (நெல்வகைகள்) குற்றாலத் திரிகூட மால்வரை (மீன் வகைகள்)
- 2. **நந்தி கலம்பகம்** 5 பாடல்கள்- என்னையே புகழ்ந்தேன், பதிதொறு புயல்பொழி, இந்தப்புவியில், அடிவிளக்கும் துகில், வானுறுமதியை
- 3. **மதுரைச் சொக்கநாதர் தமிழ்விடு தூது** தமிழின் சிறப்பு

பாடியருள பத்துப்பாட்டும்-விளம்பக்கேள்.

# அலகு – III: கவிதையும் சிறுகதையும்

(16 மணிநேரம்)

# அ). கவிதை இலக்கியம் (8 மணிநேரம்)

- 1. மகாகவி பாரதியார் கண்ணன் என் சீடன்
- 2. புரட்சிக்கவிஞ்ன் பாரதிதாசன் இளையார் ஆத்திசூடி அழுபவன் கோழை
- 3. கவிமணி தேசிக விநாயகம் பிள்ளை கோயில் வழிபாடு
- 4. கவிக்கோ. அப்துல்ரகுமான் பாருக்குள்ளே நல்ல நாடு
- 5. சிற்பி பாலசுப்பிரமணியன் மலையாளக் காற்று
- 6. கவிஞர் தாமரை தொலைந்து போனேன்
- 7. கவிஞர் கரிகாலன் விடுதலை

# ஆ). சிறுகதை இலக்கியம் (8 மணிநேரம்)

- 1. சாபவிமோசனம் புதுமைப்பித்தன்
- 2. நகரம் சுஜாதா
- 3. அந்நியர்கள் ஆர். சூடாமணி

# – நாஞ்சில்நாடன்

# அலகு – IV : உரைநடை இலக்கியம்

# (8 மணிநேரம்)

- 1. ஆளுமைத்திறன் அறிவோம் தன்னம்பிக்கை மாத இதழிலிருந்து
- 2. திருக்குறளும் சமுதாயவியலும் முனைவர் புரிசை நடராசன்
- 3. தமிழ் உயர்தனிச் செம்மொழி முனைவர் இரா. குணசீலன்
- 4. நொய்யல் முனைவர் ப. தமிழரசி

# அலகு- V : அடிப்படை இலக்கணமும் பயன்பாட்டுத்தமிழும் – II (7 மணிநேரம்)

# இலக்கணப் பயிற்சி: 1. அணி இலக்கணம்

உவமையணி - பிறிது மொழிதல் அணி - சிலேடை அணி - தீவக அணி - ஏகதேச உருவக அணி – வேற்றுமையணி – பின்வருநிலையணிக்கான விளக்கங்கள்.

# 2. துறை சார் கலைச்சொல் பயன்பாட்டாக்கம்

# 3. படைப்பிலக்கியப் பயிற்சிகள்

- 1. மரபுக்கவிதை, புதுக்கவிதை, சிறுகதை, கட்டுரை படைப்பாக்க உத்திகள் பயிற்சிகள்
- 2. எழுத்தாளருடனான நேர்காணல் மற்றும் கள ஆய்வுக்கான வினா நிரல் தயாரித்தல் நுட்பங்களும் பயிற்சிகளும்.

# 4. மொழிபெயர்ப்புப்பயிற்சிகள்

- 1. தமிழ்-ஆங்கில மொழிபெயர்ப்புப் பயிற்சிகள் -2.
- 2. ஆங்கிலம்-தமிழ் மொழிபெயர்ப்புப் பயிற்சிகள்-2.

# பாட நூல்: கற்பகச்சோலை – தமிழ் ஏடு.

வெளியீடு: மொழிகள் துறை – தமிழ்ப்பிரிவு, கற்பகம் உயர்கல்விக்கழகம். Semester – II 21ENU201 ENGLISH - II 4H – 4C

Instruction Hours / week: L: 4 T: 0 P: 0 Marks: Internal: 40 External: 60 Total: 100

**End Semester Exam:** 3 Hours

# **Course Objective:**

- To refresh the grammar knowledge of the students to improvise their language.
- To make the students understand different kinds of communication involved in the business environment.
- To help the students develop their listening, speaking, reading and writing skills.
- Introducing literary works to the students to enhance their analytical and aesthetic skills.

#### **Course Outcome:**

- Strengthen the foundation of the language to elevate the command of standard grammar.
- Formulate and communicate persuasive arguments for specific business outcome.
- Apply fundamentals of language for reading, writing and effective communication.
- Standardize and demonstrate understanding of LSRW skills.
- Introduce literature to enhance the moral and aesthetic values.

#### UNIT -I - Grammar

Voice, Idioms and Phrases, Clauses and Reported Speech

# **UNIT -II -Business and Technical Reports**

Business Correspondence – Memo, Notices, Agenda, Minutes- Resume Writing- Report Writing- Letter Writing- Personal and Social Letters- E-mail Writing

#### **UNIT – III – Communication Practice**

Verbal and Non-Verbal Communication- Group Discussion and Seminars- Note-Taking and Note-Making

## UNIT -IV - LSRW Skills

**Listening** - Listening Talks and Presentations

**Speaking** - Public Speaking- Preparatory steps, Time Management, Handling Questions and Meeting unexpected situations

**Reading** - Language of Newspapers, Magazines and Internet

Writing - Writing Paragraphs and Essays- Content Writing

#### **UNIT -V - Literature**

**Prose**- Morals in the Indian Context by Francis Nicholas Chelliah

Poetry- Telephone Conversation by Wole Soyinka

Short Stories- The Last Leaf by O' Henry

#### **Books for References**

Oxford Handbook of Writing: St. Martins Handbook of Writing 2013 CU Press Sound Business, Julian Treasure 2012OUP

Semester – II 21CTU201 Programming in Java 6H – 6C

Instruction Hours / week: L: 6 T: 0 P: 0 Marks: Internal: 40 External: 60 Total: 100 End Semester Exam: 3 Hours

#### **Course Objectives**

- To understand the fundamentals of programming such as variables, conditional and iterative execution, methods, etc.
- To understand fundamentals of object-oriented programming in Java, including defining classes, invoking methods, using class libraries, etc.
- To use the Java SDK environment to create, debug and run simple Java programs.
- To use Java in various technologies in different platforms.
- To understand the fundamental of Packages and access modifiers and interface in java.
- To understand the fundamental of Exception Handling and AWT component and AWT classes.

# **Course Outcomes (COs)**

Upon completion of this course the student will be able to:

- 1. Obtain knowledge of the structure and model of the Java programming language.
- 2. Use the Java programming language for various programming technologies (understanding)
- 3. Develop software in the Java programming language (application)
- 4. Evaluate user requirements for software functionality required to decide whether the Java programming language can meet user requirements (analysis)
- 5. Use the certain technologies by implementing them in the Java programming language to solve the given problem (synthesis)
- 6. Choose an engineering approach to solving problems, starting from the acquired knowledge of programming and knowledge of operating systems. (evaluation)

#### Unit I - Introduction to Java

Java Architecture and Features, Understanding the semantic and syntax differences between C++ and Java, Compiling and Executing a Java Program, Variables, Constants, Keywords Data Types, Operators (Arithmetic, Logical and Bitwise) and Expressions, Comments, Doing Basic Program Output, Decision Making Constructs (conditional statements and loops) and Nesting.

#### Unit II - Arrays, Strings and I/O

**Object-Oriented Programming Overview** Principles of Object-Oriented Programming, Defining & Using Classes, Controlling Access to Class Members, Class Constructors, Method Overloading, Class Variables & Methods, Objects as parameters, final classes, Object class, Garbage Collection-Creating & Using Arrays (One Dimension and Multi-dimensional),

Referencing Arrays Dynamically, Java Strings: The Java String class, Creating & Using String Objects, Manipulating Strings, String Immutability & Equality, Passing Strings To & From Methods, String Buffer Classes. Simple I/O using System .out and the Scanner class, Byte and Character streams, Reading/Writing from console and files.

#### **Unit III - Inheritance**

Inheritance: (Single Level and Multilevel, Method Overriding, Dynamic Method Dispatch, Abstract Classes), Interfaces and Packages, extending interfaces and packages, Package and Class Visibility, Using Standard Java Packages (util, lang, io, net), Wrapper Classes.

# **Unit IV - Exception Handling and Database Connectivity**

Exception types, uncaught exceptions, throw, built-in exceptions, creating your own exceptions; Multi-threading: The Thread class and Runnable interface, creating single and multiple threads, Thread prioritization, synchronization and communication, suspending/resuming threads. Accessing and manipulating databases using JDBC.

# Unit V – Java GUI Programming Using Swing

Working with Graphics, Incorporating Images & Sounds. Event Handling Mechanisms, Listener Interfaces, Adapter and Inner Classes. The design and Implementation of GUIs using Swing components of Java Foundation Classes such as labels, buttons, text fields, layout managers, menus, events and listeners; Graphic objects for drawing figures such as lines, rectangles, ovals, using different fonts.

#### **Suggested Readings**

- 1. Herbert Schildt, Java the Complete Reference, 8th Edition.
- 2. ISRD Group, Introduction to object oriented programming through Java.
- 3. James Gosling, Bill Joy, Guy L Steele Jr, Gilad Bracha, Alex Buckley, 2014.
- 4. The Java Language Specification, Java SE 8th Edition (Java Series), Published by Addison Wesley.
- 5. Joshua Bloch, 2008, Effective Java, 2nd Edition, Publisher: Addison-Wesley.
- 6. Cay S. Horstmann, Gary Cornell, 2012, Core Java 2 Volume 1,9<sup>th</sup> Edition, Printice Hall.
- 7. Cay S. Horstmann, Gary Cornell, 2013, Core Java 2 Volume 2 Advanced Features, 9<sup>th</sup> Edition, Printice Hall.
- 8. Bruce Eckel, 2002, Thinking in Java, 3rd Edition, PHI.
- 9. E. Balaguruswamy, 2009, Programming with Java, 4th Edition, McGraw Hill.
- 10. Paul Deitel, Harvey Deitel, 2011, Java: How to Program, 10th Edition, Prentice Hall.
- 11. David J. Eck, 2009, Introduction to Programming Using Java, Published by CreateSpace Independent Publishing Platform.

- 12. John R. Hubbard, 2004, Programming with JAVA, Schaum's Series, 2nd Edition.
- 13. Ken Arnold, James Gosling, David Homes, 2005, The Java Programming Language, 4<sup>th</sup> Edition.

- 1. https://docs.oracle.com/java
- 2. https://www.tutorialspoint.com/java/index.htm
- 3. https://www.w3schools.com/java/
- 4. https://www.javatpoint.com/java-tutorial
- 5. https://docs.oracle.com/javase/tutorial/java/index.html
- 6. https://www.geeksforgeeks.org/java-tutorials/
- 7. https://nptel.ac.in/courses/106105191/
- 8. http://172.16.25.76/course/view.php?id=1827

Semester – II

5H - 5C

21CTU202 Discrete Structures

Instruction Hours / week: L: 5 T: 0 P: 0 Marks: Internal: 40 External: 60 Total: 100 End Semester Exam: 3 Hours

#### **COURSE OBJECTIVES**

This course enables the students to

- learn the basic concepts of sets, types of sets, functions and relations
- understand about Pigeonhole principle, Permutation and Combination ,Mathematical Induction
- Solve the problems using Recurrence relations and generating functions.
- Know the basic concepts of Logical Connectives, Graphs and Trees.
- To express ideas using mathematical notation
- To solve problems with the help of tools of mathematical analysis.

#### **COURSE OUTCOMES**

On successful completion of the course, students will be able to

- Familiar with elementary algebraic set theory.
- Acquire a fundamental understanding of the core concepts in growth of functions.
- Describe the method of recurrence relations.
- Get wide knowledge about graphs and trees
- Initiate to knowledge from inference theory

# **UNIT I**

Sets: Introduction of sets-Types of Sets -uncountably infinite sets-Functions and its classification-Types of functions-Composition of functions - Relations and its types -Properties of binary relations- closure and partial ordering relations.

#### **UNIT II**

Pigeon hole principle-Permutation and Combination-Mathematical Induction-Principle of Inclusion and Exclusion.

#### **UNIT III**

Recurrences: Recurrence relations-Generating functions-Linear recurrence relations with constant coefficients and their solution.

#### **UNIT IV**

Graph Theory: Introduction-Basic terminology-Graph representation- Models and types-Multigraphs and weighted graphs-Graph isomorphism-Connectivity-Euler and Hamiltonian Paths and circuits-Trees-Basic terminology and properties of trees.

#### **UNIT V**

Prepositional Logic: Prepositions-Truth tables-Logical Connectives- Well-formed Formulas-Demorgan's Law-Tautologies and contradictions-PDNF and PCNF -Equivalences-Inference Theory- Rules of universal specification and generalization

## **Suggested Readings**

- 1. Kenneth Rosen.(2011). Discrete Mathematics and Its Applications (7<sup>th</sup>ed.), McGraw Hill Company,New Delhi.
- 2. Tremblay ,J .P., and Manohar R., (2001).Discrete Mathematical Structures with Applications to Computer Science(1<sup>st</sup> ed.), McGraw-Hill Book Company,New Delhi.
- 3.Sharma J K (2011).Discrete Mathematics (Third Edition),Rajiv Beri for Macmillan Publishers India Ltd.New Delhi.
- 4.Dr.A.Singaravelu., and Dr.M.P Jeyaraman (2016).Discrete Mathematics,Meenakshi Agency Chennai.
- 5. Hein,J.L., (2010). Discrete Structures, Logic, and Computability (3<sup>rd</sup> ed.), Jones and Bartlett Publishers.New Delhi.
- 6. Hunter, D.J. (2016). Essentials of Discrete Mathematics (3<sup>rd</sup> ed.). Jones and Bartlett Publishers, New Delhi.

# e-Resources

- 1. https://youtu.be/u4IQh46VoU4
- 2. https://youtu.be/fZqfkJ-cb28
- 3. https://www.youtube.com/watch?v=6WGWFwgXhd4
- 4. https://www.youtube.com/watch?v=HmQR8Xy9DeM
- 5. https://www.youtube.com/watch?v=\_-QZQNSmIpw

Semester - II

## 21CTU211

# **Programming in Java Practical**

4H - 2C

Instruction Hours / week: L: 0 T: 0 P: 4 Marks: Internal: 40 External: 60 Total: 100 End Semester Exam: 3 Hours

# **Course Objectives (CO)**

- To understand the fundamentals of programming such as variables, conditional and iterative execution, methods, etc.
- To understand fundamentals of object-oriented programming in Java, including defining classes, invoking methods, using class libraries, etc.
- To use the Java SDK environment to create, debug and run simple Java programs.
- To use Java in various technologies in different platforms.
- To understand the fundamental of Packages and access modifiers and interface in java.
- To understand the fundamental of Exception Handling and AWT component and AWT classes.

#### **Course Outcomes (COs)**

- 1. Student will obtain knowledge of the structure and model of the Java programming language.
- 2. How to use the Java programming language for various programming technologies (understanding)
- 3. Develop software in the Java programming language (application)
- 4. Evaluate user requirements for software functionality required to decide whether the Java programming language can meet user requirements (analysis)
- 5. Propose the use of certain technologies by implementing them in the Java programming language to solve the given problem (synthesis)
- 6. Choose an engineering approach to solving problems, starting from the acquired knowledge of programming and knowledge of operating systems. (evaluation)

#### **List of Programs**

- 1. To convert a decimal to binary number
- 2. Write a program to find the sum of series  $1+x+x^2+x^3+...$
- 3. To find the sum of any number of integers entered as command line arguments
- 4. To learn use of single dimensional array by defining the array dynamically.
- 5. Write a program to find maximum and sum of an array
- 6. Write a Program to generate Fibonacci Series and Factorial for a number
- 7. Write a program to show that during function overloading, if no matching argument is found, then java will apply automatic type conversions (from lower to higher data type)
- 8. Write a program to an exception out of bounds, if mark is greater than 100 throw an exception
- 9. Write a program —Divide By Zerol that takes two numbers a and b as input, computes a/b, and invokes Arithmetic Exception to generate a message when the denominator is zero.
- 10. Write a program to generate multiplication table by multithreading

- 11. Write a program to demonstrate priorities among multiple threads
- 12. Write a program to perform string operations

# **Suggested Readings**

- 1. Herbert Schildt, 2014, Java Complete Reference, 9<sup>th</sup> Edition, Tata McGraw Hill, New Delhi.
- 2. ISRD Group, 2007, Introduction to Object Oriented Programming through Java, 1<sup>st</sup> Edition, Tata McGraw Hill, New Delhi
- 3. Deitel H.M. and P.J.Deitel, 2005, Java-How to Program, 6<sup>th</sup> Edition, Pearson Education, New Delhi.
- 4. Dr.S Somasundaram, 2004, Java Programming, 1st Edition, Techmedia. New Delhi.
- 5. E.Balagurusamy, 2010, Programming with Java A Primer, 4<sup>th</sup> Edition, Tata McGraw Hill, New Delhi.

#### **Web Sites**

- 1. www.java.sun.com
- 2. www.knking.com
- 3. www.webdeveloper.com
- 4. www.forums.sun.com
- 5. www.netbeans.com
- 6. java.sun.com/docs/books/tutorial/
- 7. www.java.net/

Semester – II

21CTU212

#### **Discrete Structures Practical**

4H - 2C

Instruction Hours / week: L: 0 T: 0 P: 4 Marks: Internal: 40 External: 60 Total: 100 End Semester Exam: 3 Hours

# **Course Objectives (CO)**

- To learn the basic concepts of sets, types of sets, functions and relations
- To understand about Pigeonhole principle, Permutation and Combination, Mathematical Induction
- To solve the problems using Recurrence relations and generating functions.
- To know the basic concepts of Logical Connectives, Graphs and Trees.
- To express ideas using mathematical notation
- To solve problems with the help of tools of mathematical analysis.

# **Course Outcomes (COs)**

On successful completion of the course, students will be able to

- 1. Familiar with elementary algebraic set theory.
- 2. Acquire a fundamental understanding of the core concepts in growth of functions.
- 3. Describe the method of recurrence relations.
- 4. Get wide knowledge about graphs and trees
- 5. Initiate to knowledge from inference theory
- 6. Solve problems with the help of tools of mathematical analysis

## **List of Programs**

- 1. Write a C Program to find the number of subsets of a set contains n elements.
- 2. Write a C Program to find transitive closure of a relation.
- 3. Write a C Program to prove  $1/(1*2) + 1/(2*3) + \dots + 1/(n(n+1)) = n/(n+1)$
- 4. Write a C Program to to perform the sum = 1 + (1+2) + (1+2+3) + ... + (1+2...+n)
- 5. Write a C program to print Fibonacci series till Nth term using recursion
- 6. Write a C Program in c to calculate factorial of a number using recursion
- 7. Write a C Program to find a minimum spanning tree using Prim's algorithm
- 8. Write a C program to find the shortest path with the lower cost in a graph using Dijkstra's Algorithm
- 9. Write a C Program to construct the truth table for the following formula.
  - $(i) \ P \wedge Q \wedge \, {\rule[-0.2em]{0.8em}{0.8em}} \, R \qquad (ii) \ \ P \wedge \, {\rule[-0.2em]{0.8em}{0.8em}} \, Q \wedge \, R \qquad (iii) \ \ P \wedge \, Q \wedge \, {\rule[-0.2em]{0.8em}{0.8em}} \, R$
- 10. Write a C Program to prove De Morgan's law.

## **Suggested Readings**

- 1. Kenneth Rosen.(2006). Discrete Mathematics and Its Applications (6thed.). McGraw Hill, New Delhi.
- 2. Tremblay, J.P., & Manohar, R. (1997). Discrete Mathematical Structures with Applications to Computer Science. McGraw-Hill Book Company, New Delhi.
- 3. Coremen, T.H., Leiserson, C.E., &R. L. Rivest. (2009). Introduction to algorithms, (3rd ed.). Prentice Hall on India, New Delhi.
- 4. 4. Albertson, M. O., & Hutchinson, J. P. (1988). Discrete Mathematics with Algorithms .: John wiley Publication, New Delhi.
- 5. Hein,J. L. (2009). Discrete Structures, Logic, and Computability (3rd ed.). Jones and Bartlett Publishers, New Delhi.
- 6. Hunter, D.J. (2008). Essentials of Discrete Mathematics. Jones and Bartlett Publishers, New Delhi.

Instruction Hours / week: L: 3 T: 0 P: 0 Marks: Internal: 40 External: 60 Total: 100 End Semester Exam: 3 Hours

#### **Course Objectives (CO)**

- To create the awareness about environmental problems among people.
- To develop an attitude of concern for the environment.
- To motivate public to participate in environment protection and improvement.
- To understand the transnational character of environmental problems and ways of addressing them, including interactions across local to global scales.
- To apply systems concepts and methodologies to analyze and understand interactions between social and environmental processes.
- To reflect critically about their roles and identities as citizens, consumers and environmental actors in a complex, interconnected world.

#### **Course Outcomes (COs)**

- 1. Master core concepts and methods from ecological and physical sciences and their application in environmental problem solving.
- 2. Master core concepts and methods from economic, political, and social analysis as they pertain to the design and evaluation of environmental policies and institutions.
- 3. Appreciate the ethical, cross-cultural, and historical context of environmental issues and the links between human and natural systems.
- 4. Understand the transnational character of environmental problems and ways of addressing them, including interactions across local to global scales.
- 5. Apply systems concepts and methodologies to analyze and understand interactions between social and environmental processes.
- 6. Reflect critically about their roles and identities as citizens, consumers and environmental actors in a complex, interconnected world.

#### **Unit I – Introduction - Environmental Studies & Ecosystems**

Environment Definition, Scope and importance; Ecosystem, Structure and functions of ecosystem. Energy flow, Food chains and food webs, Ecological succession. Classification of ecosystem. Forest ecosystem, Grassland Ecosystem, Desert ecosystem, Aquatic ecosystems (ponds, streams, lakes, rivers, oceans, estuaries).

# Unit II - Natural Resources - Renewable and Non-Renewable Resources

Natural resources - Renewable and Non – Renewable resources. Land resources and land use change, Land degradation, soil erosion and desertification. Forest resources - Deforestation: Causes and impacts due to mining, dam building on environment, forests, biodiversity and tribal populations. Water resources - Use and over-exploitation of surface and ground water, floods, droughts, conflicts over water. Use of alternate energy sources, growing energy needs, case studies. Role of an individual in conservation of natural resources. Equitable use of resources for sustainable lifestyles.

## **Unit III - Biodiversity and Its Conservation**

Levels of biological diversity - genetic, species and ecosystem diversity. Ecosystem and biodiversity services: Ecological, economic, social, ethical, aesthetic and Informational value. Bio-geographical classification of India. Biodiversity patterns (global, National and local levels). Hot-spots of biodiversity. India as a mega-diversity nation. Endangered and endemic species of India. Threats to biodiversity: habitat loss, poaching of wildlife, man-wildlife conflicts. Conservation of biodiversity: in-situ and ex-situ conservation of biodiversity.

# **Unit IV - Environmental Pollution**

Definition, causes, effects and control measures of Air pollution, Water pollution, Soil pollution, Noise pollution. Nuclear hazards and human health risks. Solid waste management and control measures of urban and industrial wastes. Role of an individual in prevention of pollution. Case studies.

#### Unit V - Social Issues and The Environment

Concept of sustainability and sustainable development. Water conservation - Rain water harvesting, watershed management. Climate change, global warming, ozone layer depletion, acid rain and its impacts on human communities and agriculture. Environment Laws (Environment Protection Act, Air Act, Water Act, Wildlife Protection Act, Forest Conservation Act). International agreements (Montreal and Kyoto protocols). Resettlement and rehabilitation of project affected persons. Disaster management (floods, earthquake, cyclones and landslides). Environmental Movements (Chipko, Silent valley, Bishnois of Rajasthan). Environmental ethics: Role of Indian and other religions and cultures in environmental conservation. Environmental communication and public awareness, case studies (e.g., CNG vehicles in Delhi). Human population growth: Impacts on environment, human health and welfare.

#### **Suggested Readings**

- 1. Anonymous. 2004. A text book for Environmental Studies, University Grants Commission and Bharat Vidypeeth Institute of Environmental Education Research, New Delhi.
- 2. Anubha Kaushik., and Kaushik, C.P. 2004. Perspectives in Environmental Studies. New Age International Pvt. Ltd. Publications, New Delhi.
- 3. Arvind Kumar. 2004. A Textbook of Environmental Science. APH Publishing Corporation, New Delhi.
- 4. Daniel, B. Botkin., and Edward, A. Keller. 1995. Environmental Science John Wiley and Sons, Inc., New York.

- 5. Mishra, D.D. 2010. Fundamental Concepts in Environmental Studies. S.Chand & Company Pvt. Ltd., New Delhi.
- 6. Odum, E.P., Odum, H.T. and Andrews, J. 1971. Fundamentals of Ecology. Philadelphia: Saunders.
- **7.** Rajagopalan, R. 2016. Environmental Studies: From Crisis to Cure, Oxford University Press.
- 8. Sing, J.S., Sing. S.P. and Gupta, S.R. 2014. Ecology, Environmental Science and Conservation. S. Chand & Publishing Company, New Delhi.
- 9. Singh, M.P., Singh, B.S., and Soma, S. Dey. 2004. Conservation of Biodiversity and Natural Resources. Daya Publishing House, New Delhi.
- 10. Tripathy. S.N., and Sunakar Panda. (2004). Fundamentals of Environmental Studies (2<sup>nd</sup> ed.). Vrianda Publications Private Ltd, New Delhi.
- 11. Verma, P.S., and Agarwal V.K. 2001. Environmental Biology (Principles of Ecology). S. Chand and Company Ltd, New Delhi.
- 12. Uberoi, N.K. 2005. Environmental Studies. Excel Books Publications, New Delhi.

Semester – III 21CTU301 Data Structures 4H – 4C

Instruction Hours / week: L: 4 T: 0 P: 0 Marks: Internal: 40 External: 60 Total: 100

**End Semester Exam**: 3 Hours

#### **Course Objectives (CO)**

- To understand the fundamental concepts of data structures
- To Learn linear data structures lists, stacks, and queues
- To apply Tree and Graph structures
- To understand sorting, searching and hashing algorithms
- To develop application using data structures
- To design and implementation of various basic and advanced data structures.

#### **Course Outcomes (COs)**

Upon completion of this course, the student will be able to:

- 1. Choose appropriate data structure as applied to specified problem definition.
- 2. Handle operations like searching, insertion, deletion, traversing mechanism etc. on various data structures.
- 3. Identify different parameters to analyze the performance of an algorithm.
- 4. Apply concepts learned in various domains like DBMS, compiler construction etc.
- 5. Use linear and non-linear data structures like stacks, queues, linked list etc.
- 6. Illustrate various technique to for searching, Sorting and hashing

#### Unit I

**Abstract Data Types** – **List** – array-based implementation – linked list implementation — singly linked lists- circularly linked lists- doubly-linked lists – applications of lists – Polynomial Manipulation – All operations (Insertion, Deletion, Merge, Traversal).

#### Unit II

**Stack** Introduction – Operations – Applications – Evaluating arithmetic expressions-Conversion of Infix to postfix expression – **Queue** Introduction – Operations – Circular Queue – Priority Queue – deQueue – applications of queues.

#### **Unit III**

**Tree** – Introduction-Tree traversals – Binary Tree ADT – expression trees – applications of trees – binary search tree ADT –Threaded Binary Trees- AVL Trees – B-Tree – B+ Tree – Heap – Applications of heap.

#### **Unit IV**

**Graphs** Definition – Representation of Graph – Types of graph – Breadth-first traversal – Depth-first traversal – Topological Sort – Bi-connectivity – Cut vertex – Euler circuits – Applications of graphs.

#### Unit V

**Searching-** Linear Search – Binary Search. **Sorting** – Bubble sort – Selection sort – Insertion sort – Shell sort – Radix sort-Heap Sort-Quick Sort. Hashing- Hash Functions – Separate Chaining – Open Addressing – Rehashing – Extendible Hashing.

#### **Suggested Readings**

- 1. R. S. Salaria (Author)-Data Structures and Algorithms using C, Khanna Publishing, Fifth Edition 2018
- 2. Reema Thareja, —Data Structures Using CI, Second Edition, Oxford University Press, 2011
- 3. Mark Allen Weiss. (2011). Data Structures and Algorithms Analysis in Java (3rd ed.). Pearson Education.
- 4. Goodrich, M., & Tamassia, R. (2013). Data Structures and Algorithms Analysis in Java(4th ed.). Wiley.
- 5. Thomas H. Cormen, Charles E. Leiserson, Ronald L.Rivest, Clifford Stein, —Introduction to Algorithms", Second Edition, Mcgraw Hill, 2002.
- 6. Sartaj Sahni. (2011). Data Structures, Algorithms and applications in C++(2nd ed.). Universities Press.

- 1. http://en.wikipedia.org/wiki/Data structure
- 2. http://www.cs.sunysb.edu/~skiena/214/lectures/
- 3. www.amazon.com/Teach-Yourself-Structures-Algorithms

Semester - III

21CTU302

# **Relational Database Management Systems**

4H - 4C

Instruction Hours / week: L: 4 T: 0 P: 0 Marks: Internal: 40 External: 60 Total: 100

**End Semester Exam**: 3 Hours

# **Course Objectives (CO)**

- To describe a good introduction to the discipline of database management systems.
- To give a good formal foundation on the data models and E-R model.
- To demonstrate the principles database constraints behind systematic database design by covering normalization concept.
- To introduce the concepts of basic SQL as a universal Database language.
- To have an introductory knowledge about the PL/SQL concept
- To provide an overview of physical design of a database system, by discussing Database indexing techniques and storage techniques.

#### **Course Outcomes (COs)**

Upon completion of this course, students will be able to:

- 1. Demonstrate an understanding of the elementary features of RDBMS
- 2. Design conceptual models of a database using ER modeling for real life applications
- 3. Analyze the existing design of a database schema and apply concepts of normalization to design an optimal database
- 4. Able to develop structured query language (SQL) queries to create, read, update, and delete relational database
- 5. Retrieve any type of information from a data base by formulating complex queries in SQL.
- 6. Design efficient PL/SQL programs to access Oracle databases

#### .Unit I – Introduction

Introduction to DBMS – Information-Data and Data Management-File-based data management – Database System - DBMS - Components of a DBMS- Database User-Database Architecture and Design- Data Abstraction - Physical and Logical Data Independence

#### **Unit II - Data Models**

Data Models-Introduction-Conceptual, Physical Models-Hierarchical Model - Network Model-Relational Model - E-R Model- Entity - Relationship (E-R) Modeling: Introduction - E-R Model - Components of an E-R Model-Relationships- Relationships, E-R conventions-Composite Entities - Entity List-E-R diagrams, E-R Modeling Symbols

# **Unit III - Relational Database Design**

Data Integrity, Constraints and Normalization: Introduction-Integrity Constrains - Normalization-Keys-Relationships-Normalization - Keys-Relationships-First Normal

Form(1NF)-Second Normal form(2NF) - Third Normal Form(3NF)- Boyce-Codd Normal Form (BCNF)

# **Unit IV - SQL Concepts**

Introduction to SQL, DDL, DML, and DCL statements, Creating Tables, Adding Constraints, Altering Tables, Update, Insert, Delete & various Form of SELECT- Simple, Using Special Operators for Data Access. Aggregate functions, Joining Multiple Tables (Equi Joins), Joining a Table to itself (self Joins)

#### **Unit V - PL/SQL Concepts**

Introduction to PL/SQL-Variable-Constants-Conditional Statements-Cursor-Implicit Cursors-PL/SQL Explicit Cursors - PL/SQL Procedures - PL/SQL Functions - PL/SQL Exception Handling PL/SQL Triggers

# **Suggested Readings**

- 1. Elmasri Ramez and Navathe Shamkant, 'Fundamentals of Database System', Pearson Education, Sixth Edition, 2017
- 2. Abraham Silberschatz , Henry F.Korth and S.Sudarshan, 'Database System Concepts', Tata Mc Graw Hill, Sixth Edition, 2015.
- 3. C.J.Date, A.Kannan and S.Swamynathan, "An Introduction to Database Systems", Pearson Education ,Eighth Edition 2012
- 4. Parteek Bhatia, 'PL/SQL for Beginners: A Simplified Approach (Kindle Edition) ,2016
- 5. Ivan Bayross, 'SQL, PL/SQL the Programming Language of Oracle Paperback', BPB Publication, Fifth Edition, 2015.

- 1. http://www.tutorialspoint.com/sql/sql-rdbms-concepts.htm
- 2. https://www.javatpoint.com/dbms-tutorial
- 3. https://www.javatpoint.com/dbms-sql-introduction
- 4. www.databasedir.com
- 5. http://plsql-tutorial.com/

Semester – III 21CTU303 Operations Research 4H – 4C

Instruction Hours / week: L: 4 T: 0 P: 0 Marks: Internal: 40 External: 60 Total: 100

**End Semester Exam**: 3 Hours

# **Course Objectives (CO)**

This course enables the students to

- To learn the basic concepts and applications of linear programming.
- To impart knowledge in concepts and tools of Operations Research.
- To know the constructive techniques to make effective business decisions
- Define and formulate linear programming problems and appreciate their limitations
- To Identify and develop operational research models from the verbal description of the real system
- To Solve network models like the shortest path, minimum spanning tree, and maximum flow problems

#### **Course Outcomes (COs)**

Upon successful completion of the course, students will be able to

- 1. Understand the basic concepts and application of operation research in various fields.
- 2. Understand and analyze managerial problems in industry so that they are able to use resources (capitals, materials, staffing, and machines) more effectively
- 3. Define and formulate linear programming problems and appreciate their limitations
- 4. Recognize the importance and value of Operations Research and mathematical modeling in solving practical problems in industry
- 5. Identify and develop operational research models from the verbal description of the real system
- 6. Solve network models like the shortest path, minimum spanning tree, and maximum flow problems

#### UNIT I

Linear Programming - Mathematical Model assumption of linear Programming - Graphical method - Principles of Simplex method - Big-M Method - Duality in LPP.

## UNIT - II

**Transportation Model:** Introduction – Mathematical Formulation –Finding Initial Basic Feasible Solutions – Optimum Solution for Non degeneracy and Degeneracy Model - Unbalanced Transportation Problems and Maximization case in Transportation Problem.

#### **UNIT-III**

**The Assignment problem**: Mathematical Formulation of the Problem – Hungarian Method – Unbalanced Assignment Problem - Maximization Case in Assignment Problem - Travelling Salesman Problem.

**Queuing Theory:** Introduction – Characteristics of Queuing System. Problems in (M/M/1): $(\infty/FIFO)$  and (M/M/1):(N/FIFO) models.

#### **UNIT-IV**

**Inventory Control**: Introduction – Costs involved in Inventory – Deterministic EOQ Models – Purchasing Model without and with Shortage, Manufacturing Model without and with Shortage - Price Break.

#### **UNIT V**

#### PERT AND CPM

Introduction - Network scheduling by PERT / CPM - Network and basic components -Rules of Network construction - Time calculation in Networks - CPM. PERT - PERT calculations - Cost Analysis - Crashing the Network - Problems.

# **Suggested Readings**

- 1. Kandiswarup, P. K. Gupta and Man Mohan (2011), Operations Research, 12th Revised edition, S. Chand & Sons Education Publications, New Delhi.
- 2. S.D. Sharma (2017), Operations Research Theory, Methods & Applications, Kedar Nath Ram Nath Publications, India.
- 3. Hamdy A. Taha (2012), Operations Research-An Introduction, Nineth edition, published by Dorling Kindersley (India) Pvt. Ltd., licensees of Pearson Education in South Asia.
- 4. Prem Kumar Gupta and D. S. Hira (2014), Operations Research , S. Chand & Company Ltd, Ram Nagar, New Delhi.
- 5. G. Srinivasan (2017), Operations Research: Principles and Applications, PHI, NewDelhi

# **E-Resources**

- 1. https://youtu.be/vUMGvpsb8dc
- 2. <a href="https://youtu.be/ItOuvM2KmD4">https://youtu.be/ItOuvM2KmD4</a>

Semester – III 21CTU304A Programming in Python 3H – 3C

Instruction Hours / week: L: 3 T: 0 P: 0 Marks: Internal: 40 External: 60 Total: 100

**End Semester Exam**: 3 Hours

# **Course Objectives (CO)**

- To Learn Syntax and Semantics and create Functions in Python.
- To Handle Strings and Files in Python.
- To Understand Lists, Dictionaries in Python.
- To Implement Object Oriented Programming concepts in Python
- To Build GUI applications
- To Write Python functions to facilitate code reuse.

## **Course Outcomes (COs)**

Upon completion of the course, students will be able to

- 1. Develop algorithmic solutions to simple computational problems
- 2. Read, write, execute by hand simple Python programs.
- 3. Structure simple Python programs for solving problems.
- 4. Decompose a Python program into functions.
- 5. Represent compound data using Python lists, tuples, dictionaries.
- 6. Read and write data from/to files in Python Programs.

# **Unit I- Python Overview, Data Types, Expressions**

Python programming - variable, Datatype, Keywords, Literals, Operator, Expression, type conversion, Comments, input and output, Strings, Assignment and Comments - Numeric Data Types and Character Sets, Expressions, Python Casting.

#### **Unit II-Functions, Modules and Control Statements**

Functions and Modules - Calling Functions, The math Module, The Main Module, Program Format and Structure and Running a Script from a Terminal Command Prompt - Iteration - for loop - Selection - Boolean Type, Comparisons, and Boolean Expressions, if-else Statements, One-Way Selection Statements, Multi-way if Statements, Logical Operators and Compound Boolean Expressions, Short- Circuit Evaluation and Testing Selection Statements - Conditional Iteration - while loop

# **Unit III -Strings and Text Files**

Strings - Accessing Characters and Substrings in Strings, Data Encryption, Strings and Number Systems and String Methods - Text Files - Text Files and Format, Writing Text to a File, Writing Numbers to a File, Reading Text from a File, Reading Numbers from a File and Accessing and Manipulating Files and Directories on Disk.

#### **Unit IV-Lists and Dictionaries**

Lists - List Literals and Basic Operators, Replacing an Element in a List, List Methods for Inserting and Removing Elements, Searching and Sorting a List, Mutator Methods and the Value None, Aliasing and Side Effects, Equality and Tuples - Defining Simple Functions - Syntax, Parameters and Arguments, return Statement, Boolean Functions and main function, DICTIONARIES - Dictionary Literals, Adding Keys and Replacing Values, Accessing Values, Removing Keys and Traversing a Dictionary.

# Unit V - Design with Functions and Classes, Graphical User Interface

Design with Functions and Design with Classes - Functions as Abstraction Mechanisms, Design with Recursive Functions and Managing a Program's Namespace Data Modeling and Structuring Classes with Inheritance and Polymorphism, Behavior of terminal based programs and GUI based programs- Coding simple GUI based programs- Other useful GUI resources- Case Study: GUI based ATM.

# **Suggested Readings**

- 1. Kenneth A. Lambert, Martin Osborne, "Fundamentals of Python: First Programs, Cengage Learning", second edition, 2018, ISBN 13:978-1337560092.
- 2. Allen B. Downey, `Think Python: How to Think Like a Computer Scientist", 2nd edition, Updated for Python 3, Shroff/O'Reilly Publishers, 2016 (http://greenteapress.com/wp/thinkpython/)
- 3. Guido van Rossum and Fred L. Drake Jr, —An Introduction to Python Revised and updated for Python 3.2, Network Theory Ltd., 2011.
- 4. John V Guttag, —Introduction to Computation and Programming Using Python", Revised and expanded Edition, MIT Press , 2013
- 5. Robert Sedgewick, Kevin Wayne, Robert Dondero, —Introduction to Programming in Python: An Inter-disciplinary Approach, Pearson India Education Services Pvt. Ltd., 2016.
- 6. Timothy A. Budd, —Exploring Pythonl, Mc-Graw Hill Education (India) Private Ltd.,, 2015.
- 7. Kenneth A. Lambert, —Fundamentals of Python: First Programs, CENGAGE Learning, 2012.
- 8. Charles Dierbach, —Introduction to Computer Science using Python: A Computational Problem Solving Focus, Wiley India Edition, 2013.
- 9. Paul Gries, Jennifer Campbell and Jason Montojo, —Practical Programming: An Introduction to Computer Science using Python 31, Second edition, Pragmatic Programmers, LLC, 2013.

- 1. https://www.learnpython.org/
- **2.** https://www.codecademy.com/learn/learn-python
- **3.** https://docs.python.org/3/tutorial/
- **4.** https://runestone.academy/runestone/books/published/thinkcspy/index.html
- **5.** https://nptel.ac.in/courses/106106182/
- 6. http://172.16.25.76/course/view.php?id=1225

Semester – III 21CTU304B Scripting Language 3H – 3C

Instruction Hours / week: L: 3 T: 0 P: 0 Marks: Internal: 40 External: 60 Total: 100

**End Semester Exam**: 3 Hours

## **Course Objectives (CO)**

- To classify the various Scripting Languages
- To learn client and server side scripting languages (Java script and AJAX, JSP)
- To create simple Web pages and provide client side validation.
- To create dynamic web pages using server side scripting
- To master the theory behind scripting and its relationship to classic programming
- To gain some fluency programming in JavaScript, AJAX, and related languages, to design and implement one's own scripting language.

#### **Course Outcomes (COs)**

At the end of the course, the student should be able to:

- 1. Define the CSS with its types and use them to provide the styles to the web pages at various levels.
- 2. Develop the modern web pages using the HTML and CSS features with different layouts as per need of applications.
- 3. Use the JavaScript to develop the dynamic web pages.
- 4. Use server side scripting with JSP to generate the web pages dynamically.
- 5. Gain knowledge of client side scripting, validation of forms and AJAX programming.
- 6. Create applications by using the concepts like JSP and Servlet

# **Unit I - Introduction to VB script**

Introduction- Embedding VBScript Code in an HTML Document Comments-Variables-Operators-Procedures- Conditional Statements- Looping Constructs - VBScript Events - Objects and VBScript - Cookies.

#### **Unit II - Introduction to JavaScript**

JavaScript- Introduction, simple programming, Obtaining User Input with prompt Dialogs-Operators (arithmetic- Decision making-assignment-logical-increment and decrement. Functions - program modules in JavaScript-programmer defined functions-function definition,-Random-number generator-scope rules- global functions and recursion.

# Unit III - Functions, Arrays and Objects

JavaScript: Arrays, Objects - Math Object, String Object- Date Object-Boolean & Number Object-document and window Objects. Handling event using java script

## **Unit IV - Client-Side Technologies**

Evolution of AJAX – AJAX Framework – Web applications with AJAX – AJAX with PHP – AJAX with Databases- Ajax Client Server Architecture-XML Http Request Object-Call Back Methods.

# Unit V - Server-Side Scripting- JSP

Servlet Overview – Life cycle of a Servlet – Handling HTTP request and response – Using Cookies – Session tracking – Java Server Pages – Anatomy of JSP – Implicit JSP Objects – JDBC – Java Beans – Advantages – Enterprise Java Beans – EJB Architecture – Types of Beans – EJB Transactions

## **Suggested Readings**

- 1. DT Editorial Services HTML 5 Black Book (Covers CSS3, JavaScript, XML, XHTML, AJAX, PHP, jQuery), Second Edition, 2016.
- 2. Laura Lemay, Rafe Colburn, et al., Mastering HTML, CSS & Javascript Web Publishing, 2016
- 3. Robert. W. Sebesta, "Programming the World Wide Web", Fourth Edition, Pearson Education, 2012.
- 4. Jeffrey C. Jackson, "Web Technologies--A Computer Science Perspective", Pearson Education, 2006.
- 5. Deitel, Deitel, Goldberg, "Internet & World Wide Web How to Program", Fourth Edition, Pearson Education, 2008.
- 6. Bryan Basham, Kathy Siegra, Bert Bates, "Head First Servlets and JSP", Second Edition
- 7. Uttam K Roy, "Web Technologies", Oxford University Press, 2011.
- 8. Marty Hall and Larry Brown, Core Web Programming, Second Edition, Volume I and II, Pearson Education, 2001.

- 1. https://www.tutorialspoint.com/vbscript/index.htm
- 2. https://www.w3schools.com/js/
- 3. https://www.javatpoint.com/ajax-tutorial
- 4. https://www.javatpoint.com/servlet-tutorial
- 5. https://www.javatpoint.com/jsp-tutorial

21CTU311

## **Data Structures Practical**

Semester – III 4H – 2C

Instruction Hours / week: L: 0 T: 0 P: 4 Marks: Internal: 40 External: 60 Total: 100

**End Semester Exam**: 3 Hours

# **Course Objectives (CO)**

- To teach efficient storage mechanisms of data for an easy access.
- To design and implementation of various basic and advanced data structures.
- To introduce various techniques for representation of the data in the real world.
- To develop application using data structures.
- To teach the concept of protection and management of data.
- To improve the logical ability

## **Course Outcomes (COs)**

After the completion of this course, a successful student will be able to:

- 1. Choose appropriate data structure as applied to specified problem definition.
- 2. Handle operations like searching, insertion, deletion, traversing mechanism etc. on various data structures.
- 3. Identify different parameters to analyze the performance of an algorithm.
- 4. Apply concepts learned in various domains like DBMS, compiler construction etc.
- 5. Use linear and non-linear data structures like stacks, queues, linked list etc.
- 6. Illustrate various technique to for searching, Sorting and hashing

# **List of Programs**

- 1. Write a program to search an element from a list. Give user the option to perform Linear and Binary search.
- 2. Give user the option to perform sorting using Insertion sort, Bubble sort and Selection sort.
- 3. Implement singly Linked List Include functions for insertion, deletion and search of a number, reverse the list.
- 5. Perform Stack operations using Linked List implementation.
- 6. Perform Stack operations using Array implementation.
- 7. Perform Queues operations using Array implementation.
- 7. Perform Queues operations using Linked List.
- 8. WAP to scan a polynomial using linked list and add two polynomial.
- 9. WAP to create a Binary Search Tree and include following operations in tree:
  - (a) Insertion

- (b) Deletion
- (c) Search a no. in BST
- 10. Program to implement Graph Traversal Techniques.

# **Suggested Readings**

- 7. R. S. Salaria (Author)-Data Structures and Algorithms using C, Khanna Publishing, Fifth Edition 2018
- 8. Reema Thareja, —Data Structures Using CI, Second Edition, Oxford University Press, 2011
- 9. Mark Allen Weiss. (2011). Data Structures and Algorithms Analysis in Java (3rd ed.). Pearson Education.
- 10. Goodrich, M., & Tamassia, R. (2013). Data Structures and Algorithms Analysis in Java (4th ed.). Wiley.
- 11. Thomas H. Cormen, Charles E. Leiserson, Ronald L.Rivest, Clifford Stein, —Introduction to Algorithms", Second Edition, Mcgraw Hill, 2002.
- 12. Sartaj Sahni. (2011). Data Structures, Algorithms and applications in C++ (2nd ed.). Universities Press.

- 1. http://en.wikipedia.org/wiki/Data\_structure
- 2. http://www.cs.sunysb.edu/~skiena/214/lectures/
- 3. www.amazon.com/Teach-Yourself-Structures-Algorithms

Semester - III

#### 21CTU312

# Relational Database Management Systems Practical 4H – 2C

Instruction Hours / week: L: 0 T: 0 P: 4 Marks: Internal: 40 External: 60 Total: 100 End Semester Exam: 3 Hours

## **Course Outcomes (COs)**

- To describe a sound introduction to the discipline of database management systems.
- To give a good formal foundation on the relational model of data and usage of Relational Algebra.
- To introduce the concepts of basic SQL as a universal Database language.
- To enhance knowledge to advanced SQL topics like embedded SQL, procedures connectivity through JDBC.
- To demonstrate the principles behind systematic database design approaches by covering conceptual design, logical design through normalization.
- To provide an overview of physical design of a database system, by discussing Database indexing techniques and storage techniques.

# **Course Outcomes (COs)**

Upon completion of the course, students will be able to

- 1. Explain the features of database management systems and Relational database.
- 2. Design conceptual models of a database using ER modeling for real life applications and also construct queries in Relational Algebra.
- 3. Create and populate a RDBMS for a real life application, with constraints and keys, using SOL.
- 4. Retrieve any type of information from a data base by formulating complex queries in SQL.
- 5. Analyze the existing design of a database schema and apply concepts of normalization to design an optimal database.
- 6. Build indexing mechanisms for efficient retrieval of information from a database

# **List of Programs**

- 1. To implement Data Definition language
- 2. To implement Data Manipulation language
- 3. To implementation on DCL and TCL
- 4. To implement the following Constraints
- (a). Primary key
- (b). Foreign Key
- (c). Check
- (d). Unique
- (e). Null
- (f) Not null
- 5. Create a table with following fields: Employee table:

Field name	Constraint	Type	Size
Employee_no	Primary key	Character	6
Employee_name		Character	30
Address		Character	25
Designation		Character	15
Dob		Date	
Gender	Check	Character	1
Doj		Date	
Salary		Number	10,2

# **Queries:**

- a) Display name of the employees whose salary is greater than "10,000".
- b) Display the details of employees in ascending order according to Employee Code
- c) Display the details of employees earning the highest salary
- d) Display the names of employees who earn more than "Ravi".
- 6. Create table named Student with following fields and insert the values:

Field name	field type	field size
Student Name	Character	15
Gender	Character	6
Roll No.	Character	10
Department Name	Character	15
Address	Character	25
Percentage of marks	Number	4,2

# **Queries:**

- a) Calculate the average mark percentage of the students
- b) Display the names of the students whose percentage marks are greater than 80%
- c) Display the details of the students who got the highest percentage of marks
- d) Display the details of the students whose mark percentage between 50 and 70
- e) Display the details of the students whose mark percentage is greater the mark percentage of Roll No=12CA01

# 7. Create a table with following fields:

# Staff table:

Field name	Constraint	Type	Size
Staff_no	Primary key	Character	6
Staff_name		Character	30
Dob		Date	
Dept_code	Foreign key	Character	4
Designation		Character	15
Basic		Number	7,2

#### Department table:

Field name	constraint	Type	Size

Dept_code	Primary key	Character	4
Dept_name		Character	30

# Execute the following queries:

- 1. To list the staff who joined 2 years back.
- 2. To list the staff in computer science dept.
- 3. To list the staff\_name and the dept\_name in which he/she works.
- 4. To list the maximum and minimum salary in each dept.
- 5. To list the dept along with the total amount spent on salary
- 6. To list the name of the employees who draw the salary more than the average salary.

# 8. Create a table with the following fields:

#### Book table:

Field name	Constraint	Type	Size
Access_no	Primary key	Character	6
Title		Character	30
Author		Character	30
Publisher		Character	30
Subject		Character	10
Price		Number	6,2

# Execute the following queries:

- 1. The title of C and C++ books.
- 2. The books written by a particular author.
- 3. The books which costs between Rs.300/- and Rs.500/-
- 4. The number of books available in each subject.
- 5. The books in the decreasing order of the cost.

# 10. Create a table with the following fields:

#### Account table:

Field name	Constraint	Type	Size
Acc_no	Primary key	Number	4
Cust_name		Varchar2	30
Branch_name		Varchar2	30
Cust_city		Varchar2	30

#### Borrower table:

Field name	Constraint	Type	Size
Acc_no	Foreign key	Number	30
Branch_name		Varchar2	30
Amount		Number	8,2

Write queries to perform different types of Join.

# 11. Write a PL/SQL block to create and handle User Defined Exception clientmaster

Field name	Constraint	Type	Size
Client_id		Number	6
Client_name		Varchar2	30
Address		Varchar2	50

Phone	Number	10
Balance	Number	10,2

# 11. Create table with following fields:

#### Product table:

Field name	Constraint	Type	Size
Product_code	Primary key	Varchar2	7
Product_name		Varchar2	30
Price		Number	6,2
Quantity		Number	4

#### Vendor table:

Field name	Constraint	Type	Size
Vendor_name		Varchar2	30
Vendor address		Varchar2	30
Product_code	Foreign Key	Varchar2	7

Create a Trigger to fire when the Record is deleted and inserted.

12. Write a PL/SQL trigger to update the records while deleting the one record in another table. Voters master:

Field name	Constraint	Type	Size
Voterid	Primary key	Number	5
Name		Varchar2	30
Ward_no	Primary Key	Number	4
Dob		Date	
Address		Varchar2	150
New list	·		

Field name	Constraint	Type	Size
Voterid		Number	5
Ward_no		Number	4
Name		Varchar2	30
Description		Character	50

13. Create a table to store the salary details of the employees in a company. Declare the Cursor id to contain empno, employee name and net salary. Use cursor to update the employee details. Salary:

Field name	Constraint	Type	Size
Emp_no	Primary key	Number	4
Emp_name		Varchar2	30
Designation		Varchar2	25
Dept		Varchar2	30
Basic		Number	5

14. Create a table stock contains the itemcode varchar2(10), itemname varchar2(50), current\_stock number(5), date\_of\_last\_purchase date. Write a stored procedure to seek for an item using itemcode and delete it, if the date of last purchase is before 1 year from the current date. If not, update the current stock.

# 15. Create a Package in PL/SQL

# **Reference Books**

- 1. Elmasri Ramez and Navathe Shamkant, 'Fundamentals of Database System', Pearson Education, Sixth Edition, 2017
- 2. Abraham Silberschatz , Henry F.Korth and S.Sudarshan, 'Database System Concepts', Tata McGraw Hill, Sixth Edition, 2015.
- 3. C.J.Date, A.Kannan and S.Swamynathan, "An Introduction to Database Systems", Pearson Education Eighth Edition 2012
- 4. Parteek Bhatia, 'PL/SQL for Beginners: A Simplified Approach (Kindle Edition), 2016
- 5. Ivan Bayross ,'SQL, PL/SQL the Programming Language of Oracle Paperback',BPB Publication, Fifth Edition, 2015.

- 1. http://www.tutorialspoint.com/sql/sql-rdbms-concepts.htm
- 2. https://www.javatpoint.com/dbms-tutorial
- 3. https://www.javatpoint.com/dbms-sql-introduction
- 4. www.databasedir.com
- 5. http://plsql-tutorial.com/

# 21CTU313 Operations Research Practical

Semester – III 4H – 2C

Instruction Hours / week: L: 0T: 0 P: 4 Marks: Internal: 40 External: 60 Total: 100

**End Semester Exam**: 3 Hours

# **Course Objectives (CO)**

This course enables the students to

- To learn the basic concepts and applications of linear programming.
- To impart knowledge in concepts and tools of Operations Research.
- To know the constructive techniques to make effective business decisions
- Define and formulate linear programming problems and appreciate their limitations
- To Identify and develop operational research models from the verbal description of the real system
- To Solve network models like the shortest path, minimum spanning tree, and maximum flow problems

## **Course Outcomes (COs)**

On successful completion of the course, students will be able to

- 1. Understand the basic concepts and application of operation research in various fields.
- 2. Understand and analyze managerial problems in industry so that they are able to use resources (capitals, materials, staffing, and machines) more effectively
- 3. Define and formulate linear programming problems and appreciate their limitations
- 4. Recognize the importance and value of Operations Research and mathematical modeling in solving practical problems in industry
- 5. Identify and develop operational research models from the verbal description of the real system
- 6. Solve network models like the shortest path, minimum spanning tree, and maximum flow problems

# **List of Practical (Using any software)**

- 1. Simplex method.
- 2. North West Corner Rule.
- 3. Assignment problem.
- 4. EOQ for purchasing model without shortage
- 5. EOQ for manufacturing model without shortage
- 6. EOQ for manufacturing model with shortage
- 7. EOQ for purchasing model with shortage
- 8. Calculate the  $L_s$ ,  $W_s$  for M/M/1:( $\infty/FIFO$ ).
- 9. Calculate the  $L_q$ ,  $W_q$  for M/M/1:( $\infty$ /FIFO)
- 10. To calculate the  $L_s$  for M/M/1:(N /FIFO)

21CTU314A

**Programming in Python Practical** 

Semester – III 3H – 1C

Instruction Hours / week: L: 0 T: 0 P: 3 Marks: Internal: 40 External: 60 Total: 100

**End Semester Exam**: 3 Hours

# **Course Objectives**

- To understand the basics of python programming concepts.
- To develop programs using object-oriented features, graphical user interfaces and image processing
- To understand the high-performance programs designed to build up the real proficiency.

# **Course Outcomes (COs)**

Upon Completion of this course the students will be to:

- 1. Describe the Control statement, String, List, and Dictionaries in Python.
- 2. Understand the different types of function and File handling operations.
- 3. Interpret Object oriented programming in Python
- 4. Design an algorithmic solution to simple image processing problems
- 5. Build the interactive python application using GUI.

# **List of Programs**

- 1. Write a python program using Control statements
- 2. Write a python program using Functions and String Operations
- 3. Write a python program using List, Tuples and List comprehensions
- 4. Write a python program using Inheritance
- 5. Write a python program using Synchronization
- 6. Write a python program using Text Files
- 7. Write a python program using Graphical user Interfaces
- 8. Write a python program using Exceptional Handling
- 9. Write a python program using Classes and Objects
- 10. Write a python program using Chat Applications

#### **Suggested Readings**

- 1. Kenneth A. Lambert, Martin Osborne, "Fundamentals of Python: First Programs, Cengage Learning", second edition, 2018, ISBN 13:978-1337560092
- 2. Allen B. Downey, "Think Python: How to Think Like a Computer Scientist", 2nd edition, Updated for Python 3, Shroff/O'Reilly Publishers, 2016 (http://greenteapress.com/wp/thinkpython/)
- 3. Guido van Rossum and Fred L. Drake Jr, —An Introduction to Python Revised and updated for Python 3.2, Network Theory Ltd., 2011.

- 4. John V Guttag, —Introduction to Computation and Programming Using Python", Revised and expanded Edition, MIT Press, 2013
- 5. Robert Sedgewick, Kevin Wayne, Robert Dondero, —Introduction to Programming in Python: An Inter-disciplinary Approach, Pearson India Education Services Pvt. Ltd., 2016.
- 6. Timothy A. Budd, —Exploring Python, Mc-Graw Hill Education (India) Private Ltd., 2015.
- 7. Kenneth A. Lambert, —Fundamentals of Python: First Programs, CENGAGE Learning, 2012.
- 8. Charles Dierbach, —Introduction to Computer Science using Python: A Computational ProblemSolving Focus, Wiley India Edition, 2013.
- 9. Paul Gries, Jennifer Campbell and Jason Montojo, —Practical Programming: An Introduction to Computer Science using Python 31, Second edition, Pragmatic Programmers, LLC, 2013.

- 1. https://www.learnpython.org/
- 2. https://www.codecademy.com/learn/learn-python
- 3. https://docs.python.org/3/tutorial/
- 4. https://runestone.academy/runestone/books/published/thinkcspy/index.html
- 5. https://nptel.ac.in/courses/106106182/
- 6. http://172.16.25.76/course/view.php?id=1225

21CTU314B Scripting Language Practical 3

Semester – III 3H – 1C

Instruction Hours / week: L: 0T: 0 P: 3 Marks: Internal: 40 External: 60 Total: 100

**End Semester Exam**: 3 Hours

# **Course Objectives (CO)**

- To classify the various Scripting Languages
- To learn client and server side scripting languages (Java script and AJAX, JSP)
- To create simple Web pages and provide client side validation.
- To create dynamic web pages using server side scripting
- To master the theory behind scripting and its relationship to classic programming
- To gain some fluency programming in JavaScript, AJAX, and related languages, to design and implement one's own scripting language.

# **Course Outcomes (COs)**

At the end of the course, the student should be able to:

- 1. Define the CSS with its types and use them to provide the styles to the web pages at various levels.
- 2. Develop the modern web pages using the HTML and CSS features with different layouts as per need of applications.
- 3. Use the JavaScript to develop the dynamic web pages.
- 4. Use server side scripting with JSP to generate the web pages dynamically.
- 5. Gain knowledge of client side scripting, validation of forms and AJAX programming.
- 6. Create applications by using the concepts like JSP and Servlet.

#### **List of Programs**

- 1. Create Application form using various text formats.
- 2. Create UNIVERSITY website using HTML tags.
- 3. Create a table using HTML.
- 4. Display your information using form controls.
- 5. Create style sheets with the style elements.
- 6. Create calculator format using java script.
- 7. Create an array of 10 numbers and sort them using javascript.
- 8. String manipulation using string object.

- 9. Add a simple script using Click event.
- 10. Create Employee details using schemas.
- 11. Create our department details using CSS.
- 12. Create Payroll system using XSL.
- 13. Changing image using mouseover event.
- 14. Create a website for a newspaper.
- 15. Design and apply your application form for course enrolment using Javascript.

# **Suggested Readings**

- 1. Jeffrey C. Jackson, "Web Technologies--A Computer Science Perspective", Pearson Education, 2006.
- 2. Deitel, Deitel, Goldberg, "Internet & World Wide Web How to Program", Third Edition, Pearson Education, 2006.
- 3. Bryan Basham, Kathy Siegra, Bert Bates, "Head First Servlets and JSP", Second Edition
- 4. Uttam K Roy, "Web Technologies", Oxford University Press, 2011.
- 5. Robert. W. Sebesta, "Programming the World Wide Web", Fourth edition, Pearson Education, 2007.
  - 6. Marty Hall and Larry Brown, Core Web Programming Second Edition, Volume I and II, Pearson Education, 2001.

Semester-IV 21CTU401 Operating Systems 4H – 4C

Instruction Hours / week: L: 4 T: 0 P: 4 Marks: Internal: 40 External: 60 Total: 100

**End Semester Exam:** 3 Hours

# **Course Objectives (CO)**

- To understand the main components of an OS & their functions.
- To study the process management and scheduling.
- To understand various issues in Inter Process Communication (IPC) and the role of OS in IPC. To understand the concepts and implementation Memory management policies and virtual memory.
- To understand the working of an OS as a resource manager, file system manager, process manager, memory manager and I/O manager and methods used to implement the different parts of OS
- To study the need for special purpose operating system with the advent of new emerging technologies
- To understand the structure and organization of the file system

#### **Course Outcomes (COs)**

After the completion of this course, a successful student will be able to:

- 1. Describe the important computer system resources and the
- 2. Perform the role of operating system in their management policies and algorithms.
- 3. Understand the process management policies and scheduling of processes by CPU
- **4.** Evaluate the requirement for process synchronization and coordination handled by operating system
- **5.** Describe and analyze the memory management and its allocation policies.
- **6.** Identify use and evaluate the storage management policies with respect to different storage management technologies, identify the need to create the special purpose operating system.

#### **Unit I - Introduction to Operating System**

Basic OS Functions-Resource Abstraction-Types of Operating Systems-Multiprogramming Systems-Batch Systems-Time Sharing Systems- Operating Systems for Personal Computers & Workstations-Process Control & Real Time Systems.

# **Unit II - Operating System Organization**

Processor and user modes-Kernels-System Calls and System Programs. Process Management: System view of the process and resources- Process Abstraction-Process Hierarchy-Threads-Threading Issues-Thread Libraries-Process Scheduling-Non-Pre-emptive and Preemptive scheduling algorithms-Concurrent and processes-Critical Section-Semaphores-Methods for interprocess communication- Deadlocks.

#### **Unit III - Memory Management**

Physical and Virtual address space-Memory Allocation strategies –Fixed and Variable Partitions-Paging-Segmentation-Virtual memory.

Unit IV - File and Disk Scheduling

File Management: File and File Systems – File Operations - File Structure – File Organization Types – File Allocation Methods. Directory Structure: Naming – Tree Structure Directory. Disk Scheduling: FIFO – SSTF – SCAN – C- SCAN.

Unit V- Protection and Security

Container Architecture - Authentication: Password-Based Authentication - Token - Based Authentication - Biometric Authentication. Access Control: Discretionary Access Control - Role - Based Access Control. Malicious Software Overview: Backdoor - Logic Bomb - Trojan horse. Viruses.

# **Suggested Readings**

- 1. Silberschatz, A., Galvin, P.B., &Gagne,G.(2018). Operating Systems Concepts, 10<sup>th</sup>ed..New Delhi: John Wiley Publications.
- 2. Stallings, W.(2013). Operating Systems, Internals & Design Principles (7<sup>th</sup>ed.). New Delhi: Prentice Hall of India.
- 3. Jose M Garrido, Richard Schlesinger Kenneth Hoganson (2013). Principles of Modern Operating Systems,2nd edition,Library of Congress Cataloging-in-Publication Data.

- 1. www.cs.columbia.edu/~nieh/teaching/e6118\_s00/
- 2. www.clarkson.edu/~jnm/cs644
- 3. pages.cs.wisc.edu/~remzi/Classes/736/Fall2002/
- 4. www.nptel.ac.in/operating systems.
- 5. http://172.16.25.76/course/view.php?id=1041

21CTU402 Software Engineering and Testing

Semester – IV 4H – 4C

Instruction Hours / week: L: 4 T: 0 P: 0 Marks: Internal: 40 External: 60 Total: 100

**End Semester Exam: 3 Hours** 

# **Course Objectives (CO)**

- To introduce the fundamental concepts of software engineering.
- To Analyze, specify and document software requirements for a software system.
- To Design, select and apply the most appropriate software engineering process for a given project, plan for a software project, identify its scope and risks, and estimate its cost and time.
- Expose the criteria for test cases.
- Be familiar with test management and test automation techniques
- Implement a given software design using sound development practices.

## **Course Outcomes (COs)**

Upon completion of this course the students will be able to:

- 1. Identify suitable life cycle models to be used and translate a requirement specification to a design using an appropriate software engineering methodology.
- 2. Apply systematic procedure for software design and deployment.
- 3. Analyze a problem and identify and define the computing requirements to the problem.
- 4. Formulate appropriate testing strategy for the given software system.
- 5. Develop software projects based on current technology, and test the software using testing tools.
- 6. Express and understand the importance of negotiation, effective work habits, leadership, and good communication with stakeholders, in written and oral forms, in a typical software development environment.

#### **Unit I – Introduction**

The Evolving Role of Software, Software Characteristics, Changing Nature of Software, Software Engineering as a Layered Technology, Software Process Framework, Framework and Umbrella Activities, Process Models, Capability Maturity Model Integration (CMMI).

#### **Unit II - Requirement Analysis**

Initiating Requirement Engineering Process- Requirement Analysis and Modeling Techniques-Flow Oriented Modeling- Need for SRS- Characteristics and Components of SRS- Software Project Management: Estimation in Project Planning Process, Project Scheduling.

## **Unit III - Risk Management & Design Engineering**

Software Risks, Risk Identification Risk Projection and Risk Refinement, RMMM plan, Metrics for Process and Projects- Design Concepts, Architectural Design Elements, Software Architecture, Data Design at the Architectural Level and Component Level, Mapping of Data Flow into Software Architecture, Modeling Component Level Design.

# **Unit IV - Testing Strategies & Tactics**

Software Testing Fundamentals, Strategic Approach to Software Testing, Test Strategies for Conventional Software, Validation Testing, System testing Black-Box Testing, White-Box Testing- Performance Testing-Stress Testing – Scalability Testing – Soak Testing-Spike Testing. Agile Testing Functional testing concepts, Equivalence class partitioning, Boundary value analysis, Decision tables, Random testing, Error guessing.

# **Unit V - Automation Testing Basics**

Introduction of selenium Selenium components- Overview of the Testing framework-Selenium Architecture- Selenium Features- Selenium IDE- IDE-Features- IDE Commands - IDE-First Test Case-Selenium Web Driver- Web Driver-Architecture- Web Driver-Features- WebDriver Commands- Locating Strategies

# **Suggested Readings**

- 1. Pressman, R.S. (2014). Software Engineering: A Practitioner 's Approach. 7th edition. New delhi: McGraw-Hill.
- 2. Jalote, P. (2012). An Integrated Approach to Software Engineering. 2nd edition. New Delhi: New Age International Publishers.
- 3. Aggarwal, K.K., & Singh, Y. (2012). Software Engineering. 2nd edition. New Delhi: New Age International Publishers.
- 4. Sommerville, I. (2006). Software Engineering. 8th edition. New Delhi: Addison Wesley
- 5. Aditya P. Mathur, Foundations of Software Testing \_ Fundamental Algorithms and Techniques, Dorling Kindersley (India) Pvt. Ltd., Pearson Education, 2008.
- 6. Agile Testing: A Practical Guide for Testers and Agile Teams Lisa Crispin and Janet Gregory. Software Testing: A Craftsman's Approach, Fourth Edition.
- 7. Effective Methods for Software Testing William E Perry- Third Edition.
- 8. Boris Beizer, Software Testing Techniques 2nd Edition, Van Nostrand Reinhold, New York.

- 1. http://en.wikipedia.org/wiki/Software\_engineering
- 2. http://www.onesmartclick.com/engineering/software-engineering.html
- 3. http://www.CSU.gatech.edu/classes/AY2000/cs3802\_fall/
- 4. https://www.javatpoint.com/selenium-tutorial
- 5. http://nptel.ac.in

Semester – IV

#### 21CTU403

# **Business Accounting**

4H - 4C

Instruction Hours / week: L: 4 T: 0 P: 0 Marks: Internal: 40 External: 60 Total: 100 End Semester Exam: 3 Hours

## **Course Objectives (CO)**

- To make the students learn the basic concepts, conventions, nature of accounting
- To know about the accounting process and preparation of final accounts of a sole trader.
- To understand the cost concepts, types of costing and preparation of cost sheet.
- To understand the concepts of management accounting
- To compute financial statement analysis
- To give an insight into the basics of Accounting Concepts

## **Course Outcomes (COs)**

Learners should be able to

- 1. Comprehend the accounting concepts, principles and to comply the accounting standards.
- 2. Prepare the final accounts of a sole trader.
- 3. Know the cost concepts, types of costing and preparation of cost sheet.
- 4. Understand the concepts of management accounting
- 5. Compute financial statement analysis
- 6. Prepare ledger accounts using double entry bookkeeping and record journal entries accordingly

#### **UNIT I**

**Fundamentals of Accounting -** Accounting - Need - Objectives - Advantages - Limitations - Users of Accounting - Functions - Book Keeping - Methods of Accounting - Accounting Concepts - Accounting Conventions - Accounting Cycle - Branches of Accounting - Basis of Accounting

## **UNIT II**

**Journal and Ledger**: Journal- General format - Objectives - Ledger folio - Ledger - Proforma of Ledger account - Posting of Accounts - Trial Balance - Subsidiary books - Cash Book.

# **UNIT-II**

**Final Accounts -** Trading Account – Proforma - Profit and Loss Account - Balance Sheet - Adjusting Entries. (Simple Problems only)

## **UNIT IV**

**Cost Accounting** – Meaning - Objectives - Advantages of Cost Accounting - Difference Between Cost Accounting and Financial Accounting - Cost Concepts and Classifications -

Elements of Cost - Installation of a Costing System - Role of a Cost Accountant in an Organization - Preparation of Cost sheet.

#### **UNIT V**

**Management Accounting** – Introduction – Meaning – Objectives - Nature and Scope of Management Accounting - Difference between Cost Accounting and Management Accounting - Cost management. Preparation of Financial Statements Analysis – Comparative and Common size Statements – Trend analysis.

# **Suggested Readings**

- 1. Shukla, M.C. Grewal T.S. Gupta. S.C. (2016), Advanced Accounts. Vol.-I., 19th Edition, S. Chand & Co., New Delhi.
- 2. <u>Dr S N Maheshwari</u> & <u>Dr Suneel K Maheshwari</u> (2018), *Problems and Solutions in Advanced Accountancy* . 6<sup>th</sup> edition, Vikas Publishing House, New Delhi
- 3. S.P. Jain and K.L.Narang (2016) Advanced Accountancy Principles of Accounting, Kalyani Publishers, Ludhiana
- 4. SP Jain and KL Narang, Simmi Agrawal, (2016), Cost Accounting Principles and Practice, 25<sup>th</sup> edition, Kalyani Publishers, New Delhi.
- 5. M.N Arora, (2013) Cost Accounting Principles and Practice, 12th Edition, Vikas Publishing, New Delhi.
- 6. M.Y. Khan, P.K. Jain (2017), Management Accounting, 7<sup>th</sup> Edition, McGraw Hill Education, New Delhi.
- 7. Dr S N Maheshwari, CA Sharad K Maheshwari & Dr Suneel K Maheshwari(2018), A Textbook of Accounting for Management, 4th Edition S Chand Publishing, New Delhi.

Semester – IV 21CTU404A .Net Programming 3H – 3C

Instruction Hours / week: L: 3 T: 0 P: 0 Marks: Internal: 40 External: 60 Total: 100

**End Semester Exam: 3 Hours** 

# **Course Objectives (CO)**

- To Create windows forms using arrays and flow control statements.
- To Learn to use Basic windows controls using Visual Basic.Net
- To Learn to use the classes and namespaces in the .NET Framework class library.
- To Develop Web Applications using Microsoft ASP.NET programming.
- To Understand the concept of Multiple Document Interface and the architecture of .NET
- To assemble multiple forms, modules, and menus into working VB.NET solutions

# **Course Outcomes (COs)**

Upon completion of this course the students will be able to:

- 1. Develop Windows based applications using Visual Basic.Net
- 2. Learn various tools in .net applications
- 3. Implement ADO.Net concept in VB.Net and ASP.Net applications
- 4. Create server side web applications using ASP.NET
- 5. Understand the concept of data sources and data bound controls in VB.NET and ASP.NET
- 6. Apply techniques to develop error-free software

#### **Unit I- Introduction**

Getting Started with VB.NET: The Integrated Development Environment-IDE Components-CLR Functions - Environment Options. Visual Basic: The Language Variables-Constants-Arrays – Variables as Objects-Flow Control Statements. Working with forms: The appearance of Forms-Loading and Showing Forms-Designing Menus.

## **Unit II - Basic Windows Controls**

Textbox Control- ListBox, CheckedListBox-Scrollbar and TrackBar Controls-More Windows Control-The common Dialog Controls-The Rich TextBox Control - Handling Strings, characters and Dates. The TreeView and ListView Controls: Examining the Advanced Controls-The TreeView Control-The ListView Control

# **Unit III - The Multiple Document Interface**

Databases: Architecture and Basic Concepts-Building Database Application with ADO.NET-Programming with ADO.NET

#### **Unit IV - ASP**

Goal of ASP.NET –ASP.NET Web Server Control-Validation Server Controls-Themes and Skins -Content Page Holder

# Unit V - Data Binding in ASP.Net

Data source Controls – Configuring data source control caching – storing connection information-Using Bound list controls with Data Source Controls – Other Data bound Controls-Data Management with ADO.Net.

# **Suggested Readings**

- 1. Dino Esposito, Programming ASP.NET Core (Developer Reference),2018.
- 2. William Penberthy, Beginning ASP.NET for Visual Studio 2015, 2016, John Wiley & Sons
- 3. Evangelos Petroutsos, Mastering Visual Basic.Net, BPB Publications, New Delhi.
- 4. Bill Evjen, Scott Hanselman, Devin Rader, Farhan Muhammad and S.Srinivasa Sivakumar (2006), Professional ASP.net 2.0, Special Edition.
- 5. Ying Bai, Practical Database Programming with Visual Basic.Net (2012). 2<sup>nd</sup> Edition, John Wiley & Sons Publication, Canada
- 6. Matthew MacDonald, Beginning Asp.Net 4.5 in C# (2012), Data. New York.
- 7. Shirish Chavan. (2007), Visual Basic.Net, 1st Edition, Pearson Education, New Delhi.

- 1. www.microsoft.com/NET/
- 2. www.en.wikipedia.org/wiki/.net
- 3. www.w3schools.com/ngws/default.asp
- 4. www.vbtutot.com
- 5. https://freevideolectures.com/course/3002/dot-net-tutorial
- 6. https://www.nptelvideos.com/video.php?id=1760&c=21

21CTU404B

# **Android Programming**

 $\begin{array}{c} Semester-IV \\ 3H-3C \end{array}$ 

Instruction Hours / week: L: 3 T: 0 P: 0 Marks: Internal: 40 External: 60 Total: 100

**End Semester Exam: 3 Hours** 

# **Course Objectives (CO)**

- To compare the differences between Android and other mobile development environments.
- To learn the Object-oriented features of Kotlin and APIs for Android Development.
- To describe the working of Android applications, life cycle, manifest, and Intents
- To demonstrate the implementation of Form widgets for Android App development.
- To learn the SQLite database connectivity and database operations with android
- To explore Mobile security issues.

## Course Outcomes (Cos)

Upon completion of this course the students will be able to:

- 1. Analyze the Architecture and features of Android with another Mobile Operating System.
- 2. Evaluate the standard of Kotlin language for developing Android Applications
- 3. Apply knowledge for creating user Interface and develop activity for Android App.
- 4. Evaluate the user interface architecture of Android for developing Android Apps
- 5. Understand the implementation of SQLite database operations with Android.
- 6. Design and implement Database Application and Content providers.

#### **Unit I -Introduction**

History of Android, Introduction to Android Operating Systems-Android Development Tools-Android Debug Bridge-Android Software Development Kit-Android Virtual Device- Android Architecture-Comparison between Android and Apple IOS- Android Application Components.

# **Unit II - OOPs Concepts of Kotlin Language**

- Inheritance-Polymorphism-Interfaces- Abstract class-Threads- Overloading and Overriding-Exception Handling- Kotlin APIs for Android

# Unit III -Creating a Hello World project

Role of XML in Android Development -Working with the AndroidManifest.xml -Features of Android Eclipse and Android Studio -Android Services - Android Service lifecycle - Android Foreground service -Android Background service

# **Unit IV -User Interface Architecture of Android**

Application context- intents- Activity life cycle- Fragment Life Cycle. User Interface Design: Layout Manager- Form widgets- Text Fields- Layouts- Button control- toggle buttons- Spinners (Combo boxes)-Images- Menus-Dialog

# Unit V -Introduction to SQLite database

Connecting SQLite with Android-SQLite Data Types-Cursors and content values-SQLite Open Helper-Adding- Updating and Deleting Content using SQLite Database

## Suggested readings

- **1.** James C.Sheusi,(2013). Android application development for Java programmers, Cengage Learning.
- 2. Peter Spath (2019). Learn Kotlin for Android Development, A Press Publications

- 1. http://www.developer.android.com
- 2. http://developer.android.com/about/versions/index.html
- 3. http://developer.android.com/training/basics/firstapp/index.html
- 4. http://developer.android.com/guide/components/activities.html
- 5. http://developer.android.com/guide/components/fundamentals.html
- 6. http://developer.android.com/guide/components/intents-filters.html.
- 7. http://developer.android.com/training/multiscreen/screensizes.html
- 8. http://developer.android.com/guide/topics/ui/controls.html
- 9. http://developer.android.com/guide/topics/ui/declaring-layout.html
- 10. http://developer.android.com/training/basics/data-storage/databases.html
- 11. https://nptel.ac.in/courses/106106156/
- 12. http://172.16.13.33/course/view.php?id=606,

Semester – IV

21CTU411

**Operating System Practical** 

4H - 2C

Instruction Hours / week: L: 0 T: 0 P: 4 Marks: Internal: 40 External: 60 Total: 100

**End Semester Exam: 3 Hours** 

# **Course Objectives (CO)**

- To understand the main components of an OS & their functions.
- To study the process management and scheduling.
- To understand various issues in Inter Process Communication (IPC) and the role of OS in IPC. To understand the concepts and implementation Memory management policies and virtual memory.
- To understand the working of an OS as a resource manager, file system manager, process manager, memory manager and I/O manager and methods used to implement the different parts of OS
- To study the need for special purpose operating system with the advent of new emerging technologies
- To understand the structure and organization of the file system

## **Course Outcomes (COs)**

After the completion of this course, a successful student will be able to:

- 1. Describe the important computer system resources and the
- 2. Perform the role of operating system in their management policies and algorithms.
- 3. Understand the process management policies and scheduling of processes by CPU
- **4.** Evaluate the requirement for process synchronization and coordination handled by operating system
- 5. Describe and analyze the memory management and its allocation policies.
- **6.** Identify use and evaluate the storage management policies with respect to different storage management technologies, identify the need to create the special purpose operating system.

# **List of Programs**

- 1. Write a program (using fork() and/or exec() commands) where parent and child execute:
  - a) same program, same code.
  - b) same program, different code.
  - c) before terminating, the parent waits for the child to finish its task.
- 2. Write a program to report behaviour of Linux kernel including kernel version, CPU type and model. (CPU information)
- 3. Write a program to report behaviour of Linux kernel including information on configured memory, amount of free and used memory. (memory information)

- 4. Write a program to print file details including owner access permissions, file access time, where file name is given as argument.
- 5. Write a program to copy files using system calls.
- 6. Write program to implement FCFS scheduling algorithm.
- 7. Write program to implement Round Robin scheduling algorithm.
- 8. Write program to implement SJF scheduling algorithm.
- 9. Write program to implement non-preemptive priority based scheduling algorithm.
- 10. Write program to implement preemptive priority based scheduling algorithm.
- 11. Write program to implement SRJF scheduling algorithm.
- 12. Write program to calculate sum of n numbers using thread library.
- 13. Write a program to implement first-fit, best-fit and worst-fit allocation strategies.

## **Suggested Readings**

- 1. Silberschatz, A., Galvin, P.B., &Gagne,G.(2018). Operating Systems Concepts, 10<sup>th</sup> edition, New Delhi: John Wiley Publications.
- 2. Stallings, W.(2013). Operating Systems, Internals & Design Principles (7<sup>th</sup> ed.). New Delhi: Prentice Hall of India.
- 3. Jose M Garrido, Richard Schlesinger Kenneth Hoganson (2013). Principles of Modern Operating Systems,2<sup>nd</sup> edition,Library of Congress Cataloging-in-Publication Data

#### **Web Sites**

- 1. www.cs.columbia.edu/~nieh/teaching/e6118 s00/
- 2. www.clarkson.edu/~jnm/cs644
- 3. pages.cs.wisc.edu/~remzi/Classes/736/Fall2002/

Instruction Hours / week: L: 0 T: 0 P:4 Marks: Internal: 40 External: 60 Total: 100

**End Semester Exam: 3 Hours** 

# **Course Objectives (CO)**

- To introduce the fundamental concepts of software engineering.
- To Analyze, specify and document software requirements for a software system.
- To Design, select and apply the most appropriate software engineering process for a given project, plan for a software project, identify its scope and risks, and estimate its cost and time.
- Expose the criteria for test cases.
- Be familiar with test management and test automation techniques
- Implement a given software design using sound development practices.

# **Course Outcomes (COs)**

Upon completion of this course the students will be able to:

- 1. Identify suitable life cycle models to be used and translate a requirement specification to a design using an appropriate software engineering methodology.
- 2. Apply systematic procedure for software design and deployment.
- 3. Analyze a problem and identify and define the computing requirements to the problem.
- 4. Formulate appropriate testing strategy for the given software system.
- 5. Develop software projects based on current technology, and test the software using testing tools.
- 6. Express and understand the importance of negotiation, effective work habits, leadership, and good communication with stakeholders, in written and oral forms, in a typical software development environment.

#### **List of Programs**

S. No	Practical Title	
1.	Problem Statement	
	Process Model	
2.	Requirement Analysis:	
	Creating a DataFlow	
	Data Dictionary, UseCases	
3.	Project Management:	
	Computing FP	
	• Effort	
	Schedule, Risk Table, Timelinechart	
4.	Design Engineering:	
	Architectural Design	
	Data Design, Component LevelDesign	

- **5.** Testing:
  - Basis Path Testing

# Sample Projects:[ANY 3]

- 1. **Criminal Record Management**: Implement a criminal record management system for jailers, police officers and CBI officers.
- 2. Patient Appointment and Prescription ManagementSystem.
- 3. Organized Retail Shopping Management Software.
- 4. Online Hotel Reservation Service System.
- 5. Examination and Result computation system
- 6. Automatic Internal Assessment System

# **Using Testing Tool: (Selenium) [ANY 5]**

- 1. Using Selenium IDE, write a test suite containing minimum 4 test cases.
- 2. Conduct a test suite for any two websites.
- 3. Write and test a program to login a specific webpage
- 4. Write Selenium Web driver Script using java
- 5. Create Locators in Selenium using IDE
- 6. Find Element and Find Elements in Web using Selenium WebDriver
- 7. Program to Select Checkbox and Radio Button in Selenium WebDriver

- 1. www.testinggeek.com
- 2. www.softwaretestinghelp.com
- 3. www.softwaretestinginstitute.com
- 4. https://www.javatpoint.com/selenium-tutorial
- 5. https://nptel.ac.in/courses/106105087/

Semester - IV

## 21CTU413

# **Business Accounting Practical**

4H - 2C

Instruction Hours / week: L: T: 4 P: 2 Marks: Int: 40 Ext: 60 Total: 100

**End Semester Exam: 3 Hours** 

# **Course Objectives (CO)**

- To make the students learn the basic concepts, conventions, nature of accounting
- To know about the accounting process and preparation of final accounts of a sole trader.
- To understand the cost concepts, types of costing and preparation of cost sheet.
- To understand the concepts of management accounting
- To compute financial statement analysis
- To give an insight into the basics of Accounting Concepts

# **Course Outcomes (COs)**

Learners should be able to

- 1. Comprehend the accounting concepts, principles and to comply the accounting standards.
- 2. Prepare the final accounts of a sole trader.
- 3. Know the cost concepts, types of costing and preparation of cost sheet.
- 4. Understand the concepts of management accounting
- 5. Compute financial statement analysis
- 6. Prepare ledger accounts using double entry bookkeeping and record journal entries accordingly

#### List of exercises:

- 1. Create a company in Tally by your name.
- 2. Create a Company and Ledgers in Tally.
- 3. Create a Accounting voucher with example in tally.
- 4. Create Debit/Credit Notes, Memorandum and Post-Dated Vouchers in Tally
- 5. Create Stock Group, Stock Items and Unit of Measurement in Tally.
- 6. Prepare Balance Sheet, Profit/Loss Account and balance sheet
- 7. Balance sheet preparation
- 8. Preparation of cost sheet
- 9. Preparation of financial statement analysis.

#### **Suggested Readings:**

- Shukla,M.C. Grewal T.S. Gupta. S.C. (2016) , Advanced Accounts. Vol.-I., 19th Edition,
   S. Chand & Co., New Delhi.
- 2. <u>Dr S N Maheshwari</u> & <u>Dr Suneel K Maheshwari</u> (2018), *Problems and Solutions in Advanced Accountancy* . 6<sup>th</sup> edition, Vikas Publishing House, New Delhi
- 3. S.P. Jain and K.L.Narang (2016) Advanced Accountancy Principles of Accounting, Kalyani Publishers, Ludhiana
- 4. SP Jain and KL Narang, Simmi Agrawal, (2016), Cost Accounting Principles and Practice, 25<sup>th</sup> edition, Kalyani Publishers, New Delhi.
- 5. M.N Arora, (2013) Cost Accounting Principles and Practice, 12th Edition, Vikas Publishing, New Delhi.
- 6. M.Y. Khan, P.K. Jain (2017), Management Accounting, 7<sup>th</sup> Edition, McGraw Hill Education, New Delhi.
- 7. Dr S N Maheshwari, CA Sharad K Maheshwari & Dr Suneel K Maheshwari(2018), A Textbook of Accounting for Management, 4th Edition S Chand Publishing, New Delhi.

21CTU414A .Net Programming Practical 3H – 1C

Instruction Hours / week: L: 0 T: 0 P: 3 Marks: Int: 40 Ext: 60 Total: 100 End Semester Exam: 3 Hours

# **Course Objectives (CO)**

- To Create windows forms using arrays and flow control statements.
- To Learn to use Basic windows controls using Visual Basic.Net
- To Learn to use the classes and namespaces in the .NET Framework class library.
- To Develop Web Applications using Microsoft ASP.NET programming.
- To Understand the concept of Multiple Document Interface and the architecture of .NET
- To assemble multiple forms, modules, and menus into working VB.NET solutions

# **Course Outcomes (COs)**

Upon completion of this course the students will be able to:

- 1. Develop Windows based applications using Visual Basic.Net
- 2. Learn various tools in .net applications
- 3. Implement ADO.Net concept in VB.Net and ASP.Net applications
- 4. Create server side web applications using ASP.NET
- 5. Understand the concept of data sources and data bound controls in VB.NET and ASP.NET
- 6. Apply techniques to develop error-free software

# **List of Programs**

#### VB.Net

- 1. Write a Program to perform various string manipulation functions.
- 2. Using windows application form, create a form, place controls and manipulate data.
- 3. Write a program to create inventory control using class library.
- 4. Write a program to create Web Services Using Vb.Net.
- 5. Write a program to create a screen saver using controls
- 6. Create an ActiveX program with simple example.
- 7. Using windows Application: Design Employee Details, use Sql Server as back end and also use checked list box.

# **ASP.Net**

- 1. Write a program to create an on-line quiz using content page holder.
- 2. Write a program to retrieve Cookies information.
- 3. Write a program to count web page hits.
- 4. Write program to retrieve environment variables browser capability information.

5. Write a program for database connectivity to retrieve student information

# **Suggested Readings**

- 1. Evangelos Petroutsos, Mastering Visual Basic.Net, BPB Publications, New Delhi.
- 2. Bill Evjen, Scott Hanselman, Devin Rader, Farhan Muhammad and S.Srinivasa Sivakumar (2006), Professional ASP.net 2.0, Special Edition.
- 3. Ying Bai, Practical Database Programming with Visual Basic.Net (2012). 2<sup>nd</sup> Edition, John Wiley & Sons Publication, Canada
- 4. Matthew MacDonald, Beginning Asp.Net 4.5 in C# (2012), Data. New York.
- 5. Shirish Chavan. (2007), Visual Basic.Net, 1st Edition, Pearson Education, New Delhi.

- 1. www.microsoft.com/NET/
- 2. www.en.wikipedia.org/wiki/.net
- 3. www.w3schools.com/ngws/default.asp
- 4. www.vbtutot.com
- 5. https://freevideolectures.com/course/3002/dot-net-tutorial
- 6. https://www.nptelvideos.com/video.php?id=1760&c=21

21CTU414B Android Programming Practical

Semester – IV 3H – 1C

Instruction Hours / week:L: 0 T: 0 P: 3 Marks: Internal :40 External : 60 Total: 100

**End Semester Exam: 3 Hours** 

## **Course Objectives (CO)**

- To compare the differences between Android and other mobile development environments.
- To learn the Object-oriented features of Kotlin and APIs for Android Development.
- To describe the working of Android applications, life cycle, manifest, and Intents
- To demonstrate the implementation of Form widgets for Android App development.
- To learn the SQLite database connectivity and database operations with android
- To explore Mobile security issues.

## **Course Outcomes (Cos)**

Upon completion of this course the students will be able to:

- 1. Analyze the Architecture and features of Android with another Mobile Operating System.
- 2. Evaluate the standard of Kotlin language for developing Android Applications
- 3. Apply knowledge for creating user Interface and develop activity for Android App.
- 4. Evaluate the user interface architecture of Android for developing Android Apps
- 5. Understand the implementation of SQLite database operations with Android.
- 6. Design and implement Database Application and Content providers.

# List of programs:

- 1. Create an Android Application for implementing Button control.
- 2. Create an android program for implementing progress bar control.
- 3. Create an Android application for creating login page for checking Login id and Password
- 4. Create an Android application for implementing Spinner control in Android Application
- 5. Create an Android application for implementing context menu.
- 6.Create an Android Application with list of any three courses in your college and on selecting a particular course HoD of that course should appear at the bottom of the screen.
- 7. Create an Android application with three option buttons with three color names and When the particular color is selected, the background color of the App should change.
- 8. Create an Android Application for drawing any image on screen
- 9. Create an Android application for implementing date picker control.

10. Create an Android application for creating sub menu.

# **Suggested readings**

- 1. John Horton, Android Programming for Beginners, Packt publishers, 2018
- 2. James C.Sheusi,(2013). Android application development for Java for Java programmers, Cengage Learning.

- 1. http://www.developer.android.com
- 2. http://developer.android.com/about/versions/index.html
- 3. http://developer.android.com/training/basics/firstapp/index.html
- 4. http://developer.android.com/guide/components/activities.html
- 5. http://developer.android.com/guide/components/fundamentals.html
- 6. http://developer.android.com/guide/components/intents-filters.html.
- 7. http://developer.android.com/training/multiscreen/screensizes.html
- 8. http://developer.android.com/guide/topics/ui/controls.html
- 9. http://developer.android.com/guide/topics/ui/declaring-layout.html
- 10. http://developer.android.com/training/basics/data-storage/databases.html

# 21CTU501 Data Communication and Networks

Semester – V 4H – 4C

**Instruction Hours / week: L: 4 T: 0 P:** Marks: Internal: 40 External: 60 Total: 100

**End Semester Exam: 3 Hours** 

# **Course Objectives (CO)**

- To study the basic taxonomy and terminology of the computer networking and enumerate the layers of OSI model and TCP/IP model.
- To acquire knowledge of Application layer and Presentation layer paradigms and protocols.
- To study Session layer design issues, Transport layer services, and protocols.
- To gain core knowledge of Network layer routing protocols and IP addressing.
- To study data link layer concepts, design issues, and protocols.
- To read the fundamentals and basics of Physical layer, and will apply them in real time applications.

# **Course Outcomes (COs)**

- 1. Describe the functions of each layer in OSI and TCP/IP model.
- 2. Explain the functions of Application layer and Presentation layer paradigms and Protocols.
- 3. Describe the Session layer design issues and Transport layer services.
- 4. Classify the routing protocols and analyze how to assign the IP addresses for the given network.
- 5. Describe the functions of data link layer and explain the protocols.
- 6. Explain the types of transmission media with real time applications

#### **Unit I - Introduction to Data Communication**

An Overview – Data Communication – Network – The Internet - Protocols and Standards. Network Models: Layered Task - The OSI Model and Layers – TCP/IP Protocol Suite – Addressing. **Physical Layer:** Analog and Digital Signals – Periodic and Non-Periodic Signals - Transmission Impairments - Performance.

# **Unit II - Introduction to Data Communication (cont..)**

Analog to Digital conversion - digital to analog conversion - Transmission Modes;; multiplexing techniques- Frequency Division Multiplexing - Wavelength Division Multiplexing - Time division Multiplexing. Transmission media: Guided Media - Unguided Media. **Switching:** Circuit-switched Networks - Datagram Network - Virtual-Circuit Networks.

#### **Unit III - Data Link Layer**

Error detection and error correction - data-link control- framing- flow and error control - protocols -Noisy channels: Simplest Protocol - Stop-and-Wait Protocol; and Noiseless Channels: Stop-and-Wait Protocol ARQ - Go-Back-N Automatic repeat request - Selective Repeat Automatic Repeat Request - Piggybacking.

# **Unit IV - Multiple Access Protocol**

Random Access: Aloha – CSMA – CSMA/CD – CSMA/CA – Controlled Access: Reservation – Polling – Token Passing. **Networks Layer**: IPv6 Address -Delivery-Forwarding- **Unicast routing protocols:** Intra- and Inter domain Routing -Distance Vector Routing-Link state Routing- Path Vector Routing – Multicast Routing.

# **UnitV- Transport Layer**

Process-to-Process Delivery: Connectionless versus Connection-oriented Service – Reliable versus unreliable – User datagram protocol –Transmission control Protocol. Congestion control and Quality of service: Data Traffic – Congestion Control – Techniques to improve QoS.. **Application layer:** Domain Name Space – E-Mail- FTP- WWW- HTTP.

# **Suggested Readings**

- 1. Forouzan,B. A. (2017). Data Communications and Networking (5<sup>th</sup>ed.). New Delhi: THM.
- 2. Tanenbaum, A. S. (2012). Computer Networks (5<sup>th</sup>ed.).New Delhi: PHI.
- 3. Wayne Tomasi (2007) Introduction to Data Communications and Networking (1<sup>st</sup> ed). Pearson
- 4. Alberto Leon-Garcia, Indra Widjaja (2017). Communication Network (2<sup>nd</sup> ed). Mc Graw Hill education.
- 5. Sathish Jain, Madhulika Jain, Vineeta Pillai, Kratika (2010). A Level Data Communication & Network Technologies. BPB publication.

#### , Websites

- 1. http://docwiki.cisco.com/wiki/Introduction\_to\_WAN\_Technologies
- 2. www.yale.edu/pclt/COMM/TCPIP.HTM
- 3. www.w3schools.com/tcpip/default.asp
- 4. http://www.engppt.com/2009/12/networking-fourozan-ppt-slides.html
- 5. http://citengg.blogspot.com/p/behrouz-forouzancomputer-networks4th.html
- 6. http://www.crectirupati.com/sites/default/files/lecture\_notes/DCN%20NOTES.pdf
- 7. https://nptel.ac.in/courses/106105183/
- **8.** http://172.16.25.76/course/view.php?id=1831

21CTU502A

# **PHP Programming**

Semester – V 4H – 4C

**Instruction Hours / week: L: 4 T: 0 P:** Marks: Internal: 40 External: 60 Total: 100

**End Semester Exam: 3 Hours** 

# **Course Objectives (CO)**

- To understand how server-side programming works on the web.
- To learn PHP Basic syntax for variable types and calculations.
- To use PHP built-in functions and creating custom functions
- To understand POST and GET in form submission.
- To receive and process form submission data.
- To create a database in phpMyAdmin, to read and process data in a MySQL database

#### **Course Outcomes (COs)**

Upon completion of this course, the students will be able to

- 1. Write PHP scripts to handle HTML forms.
- 2. Write regular expressions including modifiers, operators, and metacharacters.
- 3. Create PHP programs that use various PHP library functions, and that manipulate files and directories.
- 4. Analyze and solve various database tasks using the PHP language.
- 5. Analyze and solve common Web application tasks by writing PHP programs
- 6. Get hands on experience on various techniques of web development and will be able to design and develop a complete website.

## Unit I - Introduction to PHP

PHP introduction, inventions and versions, important tools and software requirements (like Web Server, Database, Editors etc.) -PHP with other technologies, scope of PHP -Basic Syntax, PHP variables and constants -Types of data in PHP, Expressions, scopes of a variable (local, global)-PHP Operators: Arithmetic, Assignment, Relational, Logical operators, Bitwise, ternary and MOD operator-PHP operator Precedence and associativity

# Unit II - Handling HTML form with PHP

Capturing Form Data-GET and POST form methods-Dealing with multi value fields Redirecting a form after submission -**PHP conditional events and Loops:** PHP IF Else conditional statements (Nested IF and Else) -Switch case, while, For and Do While Loop -Goto, Break .Continue and exit

#### **Unit III - PHP Functions**

Function, Need of Function, declaration and calling of a function -PHP Function with arguments, Default Arguments in Function -Function argument with call by value, call by reference -Scope of Function Global and Local

# Unit IV - String Manipulation and Regular Expression

Creating and accessing String, Searching & Replacing String -Formatting, joining and splitting String, String Related Library functions-Use and advantage of regular expression over inbuilt function -Use of preg\_match(), preg\_replace(), preg\_split()-functions in regular expression

### **UNIT V - Array**

Anatomy of an Array ,Creating index based and Associative array ,Accessing array-Looping with Index based array, with associative array using each() and foreach()-Some useful Library function

# **Suggested Readings**

- 1. David Sklar, Adam Trachtenberg, (2014). PHP Cookbook: Solutions & Examples for PHP.
- **2.** Robin Nixon,(2014). Learning PHP, MySQL, JavaScript, CSS & HTML5, (3<sup>rd</sup> ed.) Paperback, O'reilly.
- **3.** Luke Welling, Laura Thompson,(2008). PHP and MySQL Web Development, (4<sup>th</sup> ed.), Addition Paperback, Addison-Wesley Professional.
- **4.** Timothy Boronczyk, Martin E. Psinas, (2008). PHP and MYSQL (Create-Modify-Reuse), Wiley India Private Limited.
- **5.** Steven Holzner, (2007). PHP: The Complete Reference Paperback, McGraw Hill Education (India), 2007.

- 1. www.php.net/
- 2. en.wikipedia.org/wiki/PHP
- 3. www.w3schools.com/PHP/default.asp
- 4. http://www.nptelvideos.com/php/php\_video\_tutorials.php
- 5. http://172.16.25.76/course/view.php?id=1845

Semester – V
Data Mining 4H – 4C

Instruction Hours / week: L: 4 T: 0 P: 0 Marks: Internal: 40 External: 60 Total: 100 End Semester Exam: 3 Hours

#### Course Objectives (CO)

21CTU502B

- To be familiar with mathematical foundations of data mining tools.
- To understand and implement classical models and algorithms in data warehouses and data mining
- To characterize the kinds of patterns that can be discovered by association rule mining, classification and clustering.
- To master data mining techniques in various applications like social, scientific and environmental context.
- To develop skill in selecting the appropriate data mining algorithm for solving practical problems
- To develop research interest towards advances in data mining

# **Course Outcomes (COs)**

After the completion of this course, a successful student will be able to:

- 1. Introduce students to the basic concepts and techniques of Data Mining.
- 2. Develop skills of using recent data mining software for solving practical problems.
- 3. Gain experience of doing independent study and research.
- 4. Possess some knowledge of the concepts and terminology associated with database systems, statistics, and machine learning
- 5. Identify appropriate data mining algorithms to solve real world problems
- 6. Benefit the user experiences towards research and innovation. integration

#### **UNIT I- Introduction**

Data mining application - data mining techniques - the future of data mining - data mining software - Association rules mining: basics- task and a naïve algorithm- Apriori algorithm - improve the efficient of the Apriori algorithm - mining frequent pattern without candidate generation (FP-growth) - performance evaluation of algorithms.

#### **UNIT II - Classification**

Introduction - decision tree - over fitting and pruning - DT rules- Naive bayes methodestimation predictive accuracy of classification methods - other evaluation criteria for classification method - classification software.

#### **UNIT III - Cluster analysis**

cluster analysis - types of data - computing distances-types of cluster analysis methods - partitioned methods - hierarchical methods - density based methods - dealing with large databases - quality and validity of cluster analysis methods - cluster analysis software.

#### **UNIT IV- Web Data Mining**

Introduction- web terminology and characteristics- locality and hierarchy in the web- web content mining-web usage mining- web structure mining - web mining software - Search engines: Search engines functionality- search engines architecture - ranking of web pages.

### **UNIT V -Data Warehousing**

Introduction - Operational data sources- data warehousing - Data warehousing design - Guidelines for data warehousing implementation - Data warehousing metadata - Online analytical processing (OLAP): Introduction - OLAP characteristics of OLAP system - Multidimensional view and data cube - Data cube implementation - Data cube operations OLAP implementation guidelines.

#### **Suggested Readings**

- 1. Steinbach Tan, Kumar, "Introduction to Data Mining", First edition, Pearson Education; 2016.
- 2. 2.Mohammed J. Zaki, Wagner Meira, Jr. "Data Mining and Analysis Fundamental Concepts and Algorithms ",Cambridge University Press, May 2014
- 3. Han, Kamber& Pei, "Data Mining: Concepts and Techniques", Morgan Kaufmann Publisher, Third Edition, 2013
- 4. G.K. Gupta, "Introduction to Data mining with case studies", 2nd Edition, PHI Private limited, New Delhi, 2011.
- 5. Arun K Pujari, "Data Mining Techniques", 10th impression, University Press, 2008.

- 1. www.geeksforgeeks.org
- 2. www.tutorialride.com
- 3. www.javatpoint.com
- 4. https://nptel.ac.in/courses/106105174/
- 5. http://172.16.25.76/course/view.php?id=1461

21CTU503A

### **Digital Image Processing**

Semester – V 4H – 4C

Instruction Hours / week: L: 4 T: 0 P: 0 Marks: Internal: 40 External: 60 Total: 100 End Semester Exam: 3 Hours

# **Course Objectives**

To make the students learn the fundamental theories and techniques of digital image Course Objectives (CO)

- To study the image fundamentals and mathematical transforms necessary for image processing.
- To study the image enhancement techniques
- To study image restoration procedures.
- To study the image compression procedures.
- To introduce to the students the basics of digital image processing.
- To learn the basic image transforms, segmentation algorithms and problems of object measurements.

### **Course Outcomes (COs)**

Upon completion of this course, the students will be able to

- 1. Review the fundamental concepts of a digital image processing system.
- 2. Analyze images in the frequency domain using various transforms.
- 3. Evaluate the techniques for image enhancement and image restoration.
- 4. Categorize various compression techniques.
- 5. Interpret Image compression standards.
- 6. Interpret image segmentation and representation techniques.

### **Unit I - Introduction**

Introduction: Light, Brightness adaption and discrimination, Pixels, coordinate conventions, Imaging Geometry, Perspective Projection, Spatial Domain Filtering, sampling and quantization. Spatial Domain Filtering: Intensity transformations, contrast stretching, histogram equalization, Correlation and convolution, smoothing filters, sharpening filters, gradient and Laplacian.

#### **Unit II - Transformation**

Hotelling Transform, Fourier Transforms and properties, FFT (Decimation in Frequency and Decimation in Time Techniques), Convolution, Correlation, 2-D sampling, Discrete Cosine Transform, Frequency domain filtering.

### **Unit III - Image Restoration**

Image Restoration, Basic Framework, Interactive Restoration, image morphing, Restoration techniques, Noise characterization, Noise restoration filters, Adaptive filters, Linear, Position invariant degradations, Image Compression-Encoder-Decoder model, Types of redundancies, Lossy and Lossless compression, Entropy of an information source, Shannon's 1st Theorem,

Huffman Coding, Arithmetic Coding, Golomb Coding, LZW coding, Transform Coding, Run length coding.

# **Unit IV - Compression**

FAX compression (CCITT Group-3 and Group-4), Symbol-based coding, Bit-allocation, Zonal Coding, Threshold Coding, JPEG, Lossless predictive coding, Lossy predictive coding, Motion Compensation

Wavelet based Image Compression: Wavelet series expansion, Discrete Wavelet Transform (DWT), Continuous Wavelet Transform, Fast Wavelet Transform, 2-D wavelet Transform, JPEG-2000 encoding, Digital Image Watermarking

# Unit V - Morphological Image Processing

Morphological Image Processing: Basics, SE, Erosion, Dilation, Opening, Closing, Boundary Detection, skeletons, pruning. Image Segmentation: Boundary detection-based techniques, Point, line detection, Edge detection, Edge linking, local processing, regional processing, Hough transform, Thresholding, Iterative thresholding.

### **Suggested Readings**

- 1. Gonzalez, R. C., & Woods, R. E. (2018). Digital Image Processing(4thed.). New Delhi: Pearson Education.
- 2. Jain, A. K. (2014). Fundamentals of Digital image Processing. New Delhi: Prentice Hall of India.
- 3. Castleman, K. R. (2007). Digital Image Processing. New Delhi: Pearson Education.
- 4. Schalkoff. (2010). Digital Image Processing and Computer Vision. New York: John Wiley and Sons.
- 5. Rafael, C. Gonzalez& Richard, E. Woods., (2017), 4<sup>th</sup> Edition, Digital Image Processing using MATLAB. New Delhi: Pearson Education.

- 1. https://www.tutorialspoint.com/dip/index.htm
- 2. https://www.geeksforgeeks.org/digital-image-processing-basics/
- 3. https://www.javatpoint.com/digital-image-processing-tutorial
- 4. https://nptel.ac.in/courses/117105079/
- 5. http://172.16.25.76/course/view.php?id=101

Semester – V 21CTU503B Data Science 4H – 4C

Instruction Hours / week: L: 4 T: 0 P: 0 Marks: Internal: 40 External: 60 Total: 100 End Semester Exam: 3 Hours

### **Course Objectives (CO)**

- To know the fundamental concepts of data science and analytics.
- To learn fundamental data analysis using R.
- To understand various data modeling techniques.
- To know the basics of Exploratory Data Analysis.
- To study reproducible research and various tools
- To understand, and practice big data analytics and machine learning approaches

#### **Course Outcomes (COs)**

Upon completion of this course, the students will be able to:

- 1. Understand about actionable knowledge and various data analysis software
- 2. Know about basics in R programming language
- 3. Understand the need of cleaning data before analyzing
- 4. Understand various methods involved in exploratory data analysis
- 5. Know about how a research should be reproducible.
- 6. Apply the knowledge of R gained to data Analytics for real life applications.

#### **Unit I - Data Scientist's Tool box**

Turning data into actionable knowledge, introduction to the tools that will be used in building data analysis software; version control, markdown, git, GitHub, R and R-Studio.

#### **Unit II - R Programming basics**

Overview of R, R datatypes and Objects, reading and writing data, control structures, functions, scoping rules, dates and time, loop functions, debugging tools, simulation, code profiling.

#### **Unit III - Getting and Cleaning Data**

Obtaining data from the web, from API's, from database, and from colleagues in various formats. Basics of data cleaning and making data –tidy.

### **Unit IV - Exploratory Data Analysis**

Essential exploratory techniques for summarizing data, applied before formal modelling commences, eliminating or sharpening potential hypotheses about the world that can be addresses by the data, common multivariate statistical techniques used to visualize high-dimensional data.

### Unit V - Reproducible Research

Concepts and tools behind reporting modern data analysis in a reproducible manner, To write a document using R markdown, integrate live R code into a literate statistical program, compile R markdown documents using knitr and related tools, and organize a data analysis so that it is reproducible and accessible to others.

#### **Suggested Readings**

- 1. Vijay Kotu, Bala Deshpande (2018), Data Science: Concepts and Practice, 2<sup>nd</sup> edition, Morgan Kaufmann publishers.
- 2. Hadley Wickham, Garrett Grolemund (2016), R for Data Science: Import, Tidy, Transform, Visualize, and Model Data, O' Reilly Publications
- 3. Rachel Schutt, Cathy O'Neil (2013). Doing data science: Straight Talk from the frontline. S.Chroff/O' Reilly
- 4. Foster Provost, Tom Fawcett (2013). Data science for Business What you need to know about Datamining and Data Analytic Thinking. O'Reilly
- 5. John. W. Foreman (2013). Data Smart: Using Data science to transform information into insight. John Wiley and Sons.
- 6. Ian Ayres (2007). Super Crunchers: Why Thinking By Numbers is the New way to Be Smart (1st ed.). Bantam
- 7. Eric Seigel (2013). Predictive Analytics: The Power of Predict who will click, Buy Lie or Die (1st ed.). Wiley.
- 8. Matthew A.Russel (2013). Mining the social webL: Datamining Facebook, Twitter, LinkedIn, Google+, GitHub, and More (2nd ed.). O'Reilly Media

- 1. https://nptel.ac.in/courses/106106212/
- 2. http://172.16.25.76/course/view.php?id=371

#### 21CTU504A

### **Machine Learning**

Semester – V 3H – 3C

Instruction Hours / week: L:3 T: 0 P: 0 Marks: Internal: 40 External: 60 Total: 100 End Semester Exam: 3 Hours

#### **Course Objectives (CO)**

- To develop an appreciation for what is involved in learning from data.
- To understand a wide variety of learning algorithms.
- To understand how to perform evaluation of learning algorithms and model selection.
- To introduce students to the basic concepts and techniques of Machine Learning.
- To become familiar with regression methods, classification methods, clustering methods.
- To become familiar with Dimensionality reduction Techniques.

### **Course Outcomes (COs)**

Upon successful completion of the course the student will be able to:

- 1. Analyze theory of machine learning components and models
- 2. Characterize the algorithms of machine learning to learn linear and non-linear models
- 3. Implement data clustering algorithms for machine learning process
- 4. Construct machine learning algorithms to learn tree and rule-based models
- 5. Apply reinforcement machine learning techniques for robotics
- 6. Solve the problems using various machine learning techniques

#### **Unit I - Foundations of Learning**

Components of learning – learning models – geometric models – probabilistic models – logic models – grouping and grading – learning versus design – types of learning – supervised – unsupervised – reinforcement – theory of learning – feasibility of learning – error and noise – training versus testing – theory of generalization – generalization bound –bias and variance – learning curve

#### **Unit II - Linear Models**

Linear classification – univariate linear regression – multivariate linear regression – regularized regression – Logistic regression – perceptrons – multilayer neural networks – learning neural networks structures – support vector machines – soft margin SVM – generalization and over fitting – regularization – validation

#### **Unit III - Distance-Based Models**

 $Nearest\ neighbor\ models-K-means-clustering\ around\ medoids-silhouttes-hierarchical\ clustering-k-d\ trees-locality\ sensitive\ hashing-non-parametric\ regression-ensemble\ learning-bagging\ and\ random\ forests-boosting-meta\ silhouttes-hierarchical\ clustering-k-meta\ silhouttes-$ 

d trees – locality sensitive hashing – non - parametric regression – ensemble learning – bagging and random forests – boosting – meta learning

#### **Unit IV - Tree and Rule Models**

Decision trees – learning decision trees – ranking and probability estimation trees – Regression trees – clustering trees – learning ordered rule lists – learning unordered rule lists – descriptive rule learning – association rule mining – first -order rule learning

# **Unit V - Reinforcement Learning**

Passive reinforcement learning – direct utility estimation – adaptive dynamic programming – temporal - difference learning – active reinforcement learning – exploration – genetic algorithm for Reinforcement Learning - learning an action utility function – Generalization in reinforcement learning – policy search – applications in game playing – applications in robot control

# **Suggested Readings**

- 1. Tom.M.Mitchell (2017), Machine Learning, Tata McGraw Hill Publications
- 2. Y. S. Abu Mostafa, M. Magdon-Ismail, and H.-T. Lin. (2012).Learning from Data, AMLBook Publishers.
- 3. P. Flach. (2012). "Machine Learning: The art and science of algorithms that make sense of data", Cambridge University Press.
- 4. K. P. Murphy. (2012). Machine Learning: A probabilistic perspective, MIT Press,
- 5. D. Barber. (2012). Bayesian Reasoning and Machine Learning, Cambridge University Press.

- 1. https://machinelearningmastery.com/linear-regression-for-machine-learning/
- 2. https://www.cambridge.org/core/books/machine-learning/distancebased-models/
- 3. https://dzone.com/articles/machine-learning-with-decision-trees
- 4. http://reinforcementlearning.ai-depot.com/
- 5. https://nptel.ac.in/courses/106106139/
- 6. https://swayam.gov.in/nd1\_noc19\_cs81/preview
- 7. http://172.16.25.76/course/view.php?id=99

# 21CTU504B Computer Graphics and Multimedia

Semester - V3H - 3C

Instruction Hours / week: L: 3 T: 0 P:0 Marks: Internal: 40 External: 60 Total: 100

**End Semester Exam**: 3 Hours

# **Course Objectives (CO)**

- To introduce the use of the components of a graphics system and become familiar with building approach of graphics system components and algorithms related with them.
- To learn the basic principles of 3- dimensional computer graphics.
- To understand how to scan convert the basic geometrical primitives, how to transform the shapes to fit them as per the picture definition.
- To understand the mapping from a world coordinates to device coordinates, clipping, and projections.
- To be able to discuss the application of computer graphics concepts in the development of computer games, information visualization, and business applications.
- To comprehend and analyze the fundamentals of animation, virtual reality, underlying technologies, principles, and applications.

#### **Course Outcomes (COs)**

Upon successful completion the student will be able to:

- 1. list the basic concepts used in computer graphics.
- 2. implement various algorithms to scan, convert the basic geometrical primitives, transformations, Area filling, clipping, describe the importance of viewing and projections.
- 3. Understand various file formats for audio, video and text media. design an application with the principles of virtual reality
- 4. Define multimedia to potential clients and able to design interactive multimedia software.
- 5. Identify and describe the function of the general skill sets in the multimedia industry.
- 6. Develop various Multimedia Systems applicable in real time.

#### **Unit I -2D Primitives**

Elements of pictures created in computer graphics – Graphics input primitives and devices Drawing primitives in open GL and Basic open GL programming - open GL basic Graphics primitives – Output primitives – Line, Circle and Ellipse drawing algorithms – Attributes of output primitives.

#### **Unit II –2D Geometric Transformations**

 $2D\ Viewing-Window-Viewport\ Transformation-\ Two\ dimensional\ Geometric\ transformations$ 

– Line, Polygon, Curve and Text clipping algorithms.

#### **Unit III -3D Concepts**

Projections - Three dimensional object representation – Parallel and Perspective Polygons, Splines, Quadric Surfaces - Visualization of data sets - 3D affine transformations 3D

Rotations using Quaternions – Viewing – Visible surface identification – Color Models, 3D Transformations in open GL

#### **Unit IV - Multimedia Basics**

Introduction and definitions – applications – elements – Animations – Compression – Types of Compressions: Lossless – Lossy – Video compression – Image Compression – Audio compression – Data and file format standards – Multimedia data structures: KD Trees –R trees.

### **Unit V - Multimedia Authoring and Applications**

Creating interactive multimedia – Multimedia Authoring Systems – Multimedia Authoring Software Applications – Video On demand – Virtual Reality – Augmented Reality – Content based retrieval in digital libraries.

### **Suggested Readings**

- 1. Donald D. Hearn, M. Pauline Baker and Warren Carithers, "Computer Graphics with OpenGL", Fourth Edition, Pearson Education, 2010.
- 2. Ze-Nian Li and Mark S.Drew, "Fundamentals of Multimedia", First Edition, Pearson Education, 2007.

- 1. en.wikipedia.org/wiki/Multimedia
- 2. https://www.researchgate.net/publication/329417059\_MULTIMEDIA\_AND\_ITS\_APPLI CATIONS
- 3. http://www.ftms.edu.my/images/Document/MMGD0101%20-%20Introduction%20to%20Multimedia/MMGD0101%20chapter%201.pdf
- 4. www.arena-multimedia.com/
- 5. https://nptel.ac.in/content/storage2/courses/117105083/pdf/ssg\_m111.pdf
- 6. www.nextwavemultimedia.com/
- 7. http://172.16.25.76/course/view.php?id=37

Semester V 4H – 2C

# 21CTU511 Data Communication and Networks Practical

Instruction Hours / week: L:0 T: 0 P:4 Marks: Internal: 40 External: 60 Total: 100 End Semester Exam: 3 Hours

### **Course Objectives (CO)**

- To study the basic taxonomy and terminology of the computer networking and enumerate the layers of OSI model and TCP/IP model.
- To acquire knowledge of Application layer and Presentation layer paradigms and protocols.
- To study Session layer design issues, Transport layer services, and protocols.
- To gain core knowledge of Network layer routing protocols and IP addressing.
- To study data link layer concepts, design issues, and protocols.
- To read the fundamentals and basics of Physical layer, and will apply them in real time applications.

# **Course Outcomes (COs)**

- 1. Describe the functions of each layer in OSI and TCP/IP model.
- 2. Explain the functions of Application layer and Presentation layer paradigms and Protocols.
- 3. Describe the Session layer design issues and Transport layer services.
- 4. Classify the routing protocols and analyze how to assign the IP addresses for the given network.
- 5. Describe the functions of data link layer and explain the protocols.
- 6. Explain the types of transmission media with real time applications

### **List of Programs**

- 1. Simulate Cyclic Redundancy Check (CRC) error detection algorithm for noisy channel.
- 2. Simulate and implement stop and wait protocol for noisy channel.
- 3. Simulate and implement go back n sliding window protocol.
- 4. Simulate and implement selective repeat sliding window protocol.
- 5. Simulate and implement distance vector routing algorithm
- 6. Simulate and implement Dijkstra algorithm for shortest path routing.

#### **Suggested Readings**

- 1. Forouzan, B. A. (2017). Data Communications and Networking (5<sup>th</sup>ed.). New Delhi: THM.
- 2. Tanenbaum, A. S. (2012). Computer Networks (5<sup>th</sup>ed.).New Delhi: PHI.
- 3. Wayne Tomasi (2007) Introduction to Data Communications and Networking (1<sup>st</sup> ed). Pearson
- 4. Alberto Leon-Garcia, Indra Widjaja (2017). Communication Network (2<sup>nd</sup> ed). Mc Graw Hill

education.

5. Sathish Jain, Madhulika Jain, Vineeta Pillai, Kratika (2010). A Level Data Communication & Network Technologies. BPB publication.

- 1. https://forgetcode.com/c/1203-crc-generation-in-computer-networks
- 2. https://gist.github.com/ankurdinge/1202643
- 3. https://www.geeksforgeeks.org/
- 4. https://www.thelearningpoint.net/computer-science/c-program
- 5. www.w3schools.com/tcpip/default.asp
- 6. http://172.16.25.76/course/view.php?id=1835

#### 

Instruction Hours / week: L:0 T: 0 P:4 Marks: Internal: 40 External: 60 Total: 100

**End Semester Exam: 3 Hours** 

# **Course Objective**

- To understand how server-side programming works on the web.
- To learn PHP Basic syntax for variable types and calculations.
- To use PHP built-in functions and creating custom functions
- To understand POST and GET in form submission.
- To receive and process form submission data.
- To create a database in phpMyAdmin, to read and process data in a MySQL database

#### Course Outcome (COs)

Upon Completion of this course the students will be able to:

- 1. Write PHP scripts to handle HTML forms.
- 2. Write regular expressions including modifiers, operators, and metacharacters.
- 3. Create PHP programs that use various PHP library functions, and that manipulate files and directories.
- 4. Analyze and solve various database tasks using the PHP language.
- 5. Analyze and solve common Web application tasks by writing PHP programs
- 6. Get hands on experience on various techniques of web development and will be able to design and develop a complete website.

#### **List of Programs**

- 1. Create a PHP page using functions for comparing three integers and print the largest number.
- 2. Write a function to calculate the factorial of a number (non-negative integer). The function accept the number as an argument.
- 3. WAP to check whether the given number is prime or not.
- 4. Create a PHP page which accepts string from user. After submission that page displays the reverse of provided string.
- 5. Write a PHP script that checks whether a passed string is palindrome or not? ( A palindrome is word, phrase, or sequence that reads the same backward as forward, e.g., madam or nurses run)
- 6. Create a login page having user name and password. On clicking submit, a welcome message should be displayed if the user is already registered (i.e.name is present in the database) otherwise error message should be displayed.

- 7. Create a simple 'birthday countdown' script, the script will count the number of days between current day and birth day.
- 8. Create a script to construct the following pattern, using nested for loop.

\*
\* \*
\* \*
\* \* \*
\* \* \*
\* \* \* \*

- 9. Using switch case and dropdown list display a —Hello message depending on the language selected in drop down list.
- 10. Write a simple PHP program to demonstrate use of various built-instring functions.
- 11. Write a simple PHP program to demonstrate use of simple function and parameterized function.
- 12. Write the PHP programs to Multiply two matrices.
- 13. Write a PHP program to display a digital clock which displays the current time of the server.
- 14. Develop web page with data validation.

### **Suggested Readings**

- **1.** David Sklar, Adam Trachtenberg, (2014). PHP Cookbook: Solutions & Examples for PHP.
- **2.** Luke Welling, Laura Thompson,(2008). PHP and MySQL Web Development, (4<sup>th</sup> ed.), Addition Paperback, Addison-Wesley Professional.
- **3.** Robin Nixon,(2014). Learning PHP, MySQL, JavaScript, CSS & HTML5, (3<sup>rd</sup> ed.) Paperback, O'reilly.
- **4.** Steven Holzner, (2007). PHP: The Complete Reference Paperback, McGraw Hill Education (India), 2007.
- **5.** Timothy Boronczyk, Martin E. Psinas, (2008). PHP and MYSQL (Create-Modify-Reuse), Wiley India Private Limited.

Semester – V 21CTU512B Data Mining Practical 4H – 2C

Instruction Hours / week:L: 0 T: 0 P:4 Marks: Internal: 40 External: 60 Total: 100

**End Semester Exam**: 3 Hours

# **Course Objectives Course Objectives (CO)**

- To be familiar with mathematical foundations of data mining tools.
- To understand and implement classical models and algorithms in data warehouses and data mining
- To characterize the kinds of patterns that can be discovered by association rule mining, classification and clustering.
- To master data mining techniques in various applications like social, scientific and environmental context.
- To develop skill in selecting the appropriate data mining algorithm for solving practical problems
- To develop research interest towards advances in data mining

# **Course Outcomes (COs)**

After the completion of this course, a successful student will be able to:

- 1. Introduce students to the basic concepts and techniques of Data Mining.
- 2. Develop skills of using recent data mining software for solving practical problems.
- 3. Gain experience of doing independent study and research.
- 4. Possess some knowledge of the concepts and terminology associated with database systems, statistics, and machine learning
- 5. Identify appropriate data mining algorithms to solve real world problems
- 6. Benefit the user experiences towards research and innovation. integration

#### **List of Programs**

- 1. Use the following learning schemes, with the default settings to analyze the weather data (in weather.arff). for test options, first choose "Use training set", then choose "Percentage split" using default 66% percentage split. Report model percent error rate.
- 2. Use iris dataset preprocess and classify it with j4.8 and Naive Bayes classifier. Examine the tree in the classifier output panel.
- 3. Using the dataset Reuters Corn Train and Reuters Grain Train. Classify articles using binary attributes and word count attributes.
- 4. Apply any two-association rule-based algorithm for the supermarket analysis.
- 5. Using weka experimenter performs comparison analysis of j4.8, one R and ID3 for vote dataset.
- 6. Using weka experimenter performs comparison analysis of Naive Bayes with different datasets.
- 7. Apply ZeroR, OneR and j4.8, to classify the iris data in an experiment using 10 train and test runs, with 66% of the data used for 34% used for testing.

- 8. Using Weka Knowledge flow set up a flow to load an ARFF file (batch mode) and perform a cross-validation using j4.8 (WEKS's C4.5implementation).
- 9. Draw multiple ROC curves in the same plot window, using j4.8 and Random Forest as classifiers.
- 10. Use any three-clustering algorithm on Vehicle data set and find best among them.

#### **Suggested Readings**

- 1. Steinbach Tan, Kumar, "Introduction to Data Mining", First edition, Pearson Education; 2016.
- 2. 2.Mohammed J. Zaki, Wagner Meira, Jr. "Data Mining and Analysis Fundamental Concepts and Algorithms ",Cambridge University Press, May 2014
- 3. Han, Kamber& Pei, "Data Mining: Concepts and Techniques", Morgan Kaufmann Publisher, Third Edition, 2013
- 4. G.K. Gupta, "Introduction to Data mining with case studies", 2nd Edition, PHI Private limited, New Delhi, 2011.
- 5. Arun K Pujari, "Data Mining Techniques", 10th impression, University Press, 2008.

- 1. www.geeksforgeeks.org
- 2. www.tutorialride.com
- 3. www.javatpoint.com
- 4. https://nptel.ac.in/courses/106105174/
- 5. http://172.16.25.76/course/view.php?id=1461

Instruction Hours / week: L: 0 T: 0 P:4 Marks: Internal: 40 External: 60 Total: 100

#### **Course Objectives (CO)**

- To study the image fundamentals and mathematical transforms necessary for image processing.
- To study the image enhancement techniques
- To study image restoration procedures.
- To study the image compression procedures.
- To introduce to the students the basics of digital image processing.
- To learn the basic image transforms, segmentation algorithms and problems of object measurements.

#### **Course Outcomes (COs)**

Upon completion of this course, the students will be able to

- 1. Review the fundamental concepts of a digital image processing system.
- 2. Analyze images in the frequency domain using various transforms.
- 3. Evaluate the techniques for image enhancement and image restoration.
- 4. Categorize various compression techniques.
- 5. Interpret Image compression standards.
- 6. Interpret image segmentation and representation techniques.

### **List of Programs:**

- 1. Write program to read and display digital image using MATLAB or SCILAB
  - a. Become familiar with SCILAB/MATLAB Basic commands
  - b. Read and display image in SCILAB/MATLAB
  - c. Resize given image
  - d. Convert given color image into gray-scale image
  - e. Convert given color/gray-scale image into black & white image
  - f. Draw image profile
  - g. Separate color image in three R G & Bplanes
  - h. Create color image using R, G and B three separate planes
  - i. Flow control and LOOP in SCILAB
  - j. Write given 2-D data in imagefile
- 2. To write and execute image processing programs using point processing method
  - a. Obtain Negative image b. Obtain Flip image

- b. Thresholding
- d. Contrast stretching
- 3. To write and execute programs for image arithmetic operations
  - a. Addition of two images
  - b. Subtract one image from other image
  - c. Calculate mean value of image
  - d. Different Brightness by changing mean value
- 4. To write and execute programs for image logical operations
  - a. AND operation between two images
  - b. OR operation between two images
  - c. Calculate intersection of two images
  - d. Water Marking using EX-OR operation
  - e. NOT operation (Negative image)
- 5. To write a program for histogram calculation and equalization using
  - a. Standard MATLAB function
  - b. Program without using standard MATLAB functions
  - c. C Program
- 6. To write and execute program for geometric transformation of image
  - a. Translation
  - b. Scaling
  - c. Rotation
  - d. Shrinking
  - e. Zooming
- 7. To understand various image noise models and to write programs for
  - a. Image restoration
  - b. Remove Salt and Pepper Noise
  - c. Minimize Gaussian noise
  - d. Median filter and Weiner filter
- 8. Write and execute programs to remove noise using spatial filters
  - a. Understand 1-D and 2-D convolution process
  - b. Use 3x3 Mask for low pass filter and high pass filter

- 9. Write and execute programs for image frequency domain filtering
  - a. Apply FFT on given image
  - b. Perform low pass and high pass filtering in frequency domain
  - c. Apply IFFT to reconstruct image
- 10. Write a program in C and MATLAB/SCILAB for edge detection using different edge detection mask.
- 11. Write and execute program for image morphological operations erosion and dilation.
- 12. To write and execute program for wavelet transform on given image and Perform inverse wavelet transform to reconstruct image.

21CTU513B Data Science Practical

Semester – VI 4H – 2C

Instruction Hours / week: L: T: 0 P: 4 Marks: Internal: 40 External: 60 Total: 100

End Semester Exam: 3 Hours

### **Course Objectives**

• To provide an overview of a new language R used for data science.

To introduce students to the R programming environment and related eco-system and Course Objectives (CO)

- To know the fundamental concepts of data science and analytics.
- To learn fundamental data analysis using R.
- To understand various data modeling techniques.
- To know the basics of Exploratory Data Analysis.
- To study reproducible research and various tools
- To understand, and practice big data analytics and machine learning approaches

### **Course Outcomes (COs)**

Upon completion of this course, the students will be able to:

- 1. Understand about actionable knowledge and various data analysis software
- 2. Know about basics in R programming language
- 3. Understand the need of cleaning data before analyzing
- 4. Understand various methods involved in exploratory data analysis
- 5. Know about how a research should be reproducible.
- 6. Apply the knowledge of R gained to data Analytics for real life applications.

### **List of Programs**

- 1. Write a program that prints 'Hello World' to the screen
- 2. Write a program that asks the user for a number n and prints the sum of the numbers 1 to n.
- 3. Write a program that prints multiplication table for numbers up to 12.
- 4. Write a function that returns the largest element in a list
- 5. Write a function that computes the running total of a list
- 6. Write a function that tests whether string is a palindrome.
- 7. Implement linear search
- 8. Implement binary search
- 9. Implement matrix addition, subtraction and multiplication
- 10. Fifteen students were enrolled in a course

There ages were: 20 20 20 20 20 21 21 21

#### 22 22 22 22 23 23 23

- i. Find the median age of all students under 22 years.
- ii. find the median age of all students
- iii. Find the mean age of all students
- iv. Find the modal age of all students
- v. Two more students enter tha class. The age of both students is 23. What is now mean, mode and median.
- 11. Following table gives frequency distribution of systolic blood pressure. Compute all the measures of dispersion.

Midpoint	95.5	105.5	115.5	125.5	135.5	145.5	155.5	165.5	175.5
Number	5	8	22	27	17	9	5	5	2

- 12. Obtain probability distribution of, where X is number of spots showing when a six-sided symmetric die (i.e. all six faces of the die are equally likely) is rolled.
  - Simulate random samples of sizes 40,70 and 100 respectively and verify the frequency interpretation of probability.
- 13. Make visual representations of data using the base, lattice, ggplot2 plotting systems in R, apply basic principles of data graphics to create rich analytic graphics from available datasets.
- 14. Use Git/GitHub software to create Github Account. Also, create a report using Github.

#### **Suggested Readings**

- 1. Vijay Kotu, Bala Deshpande (2018), Data Science: Concepts and Practice, 2<sup>nd</sup> edition, Morgan Kaufmann publishers.
- 2. Hadley Wickham, Garrett Grolemund (2016), R for Data Science: Import, Tidy, Transform, Visualize, and Model Data, O' Reilly Publications
- 3. Rachel Schutt, Cathy O'Neil (2013). Doing data science: Straight Talk from the frontline. S.Chroff/O' Reilly
- 4. Foster Provost, Tom Fawcett (2013). Data science for Business What you need to know about Datamining and Data Analytic Thinking. O'Reilly
- 5. John. W. Foreman (2013). Data Smart: Using Data science to transform information into insight. John Wiley and Sons.
- 6. Ian Ayres (2007). Super Crunchers: Why Thinking By Numbers is the New way to Be Smart (1st ed.). Bantam

- 7. Eric Seigel (2013). Predictive Analytics: The Power of Predict who will click, Buy Lie or Die (1st ed.). Wiley.
- 8. Matthew A.Russel (2013). Mining the social webL: Datamining Facebook, Twitter, LinkedIn, Google+, GitHub, and More (2nd ed.). O'Reilly Media

- 1. https://nptel.ac.in/courses/106106212/
- 2. http://172.16.25.76/course/view.php?id=371

21CTU514A

# **Machine Learning Practical**

Semester – V 3H – 1C

Instruction Hours / week: L:0 T: 0 P:3 Marks: Internal: 40 External: 60 Total: 100 End Semester Exam: 3 Hours

# **Course Objectives (CO)**

- To develop an appreciation for what is involved in learning from data.
- To understand a wide variety of learning algorithms.
- To understand how to perform evaluation of learning algorithms and model selection.
- To introduce students to the basic concepts and techniques of Machine Learning.
- To become familiar with regression methods, classification methods, clustering methods.
- To become familiar with Dimensionality reduction Techniques.

#### **Course Outcomes (COs)**

After the completion of this course, a successful student will be able to:

- 1. Have a broad understanding of machine learning algorithms and their use in data-driven knowledge discovery and program synthesis.
- 2. Design and implement several machine learning algorithms in Java.
- 3. Identify, formulate and solve machine learning problems that arise in practical applications.
- 4. Have knowledge of the strengths and weaknesses of different machine learning algorithms (relative to the characteristics of the application domain) and be able to adapt or combine some of the key elements of existing machine learning algorithms to design new algorithms as needed.
- 5. Identify machine learning techniques suitable for a given problem
- 6. Solve the problems using various machine learning techniques

#### **List of Programs**

- 1. Perform elementary mathematical operations in Octave/MATLAB like addition, multiplication, division and exponentiation.
- 2. Perform elementary logical operations in Octave/MATLAB (like OR, AND, Checking for Equality, NOT, XOR).
- 3. Create, initialize and display simple variables and simple strings and use simple formatting for variable.
- 4. Create/Define single dimension / multi-dimension arrays, and arrays with specific values like array of all ones, all zeros, array with random values within a range, or a diagonal matrix.

- 5. Use command to compute the size of a matrix, size/length of a particular row/column, load data from a text file, store matrix data to a text file, finding out variables and their features in the current Course Objectives.
- 6. Perform basic operations on matrices (like addition, subtraction, multiplication) and display specific rows or columns of the matrix.
- 7. Perform other matrix operations like converting matrix data to absolute values, taking the negative of matrix values, adding/removing rows/columns from a matrix, finding the maximum or minimum values in a matrix or in a row/column, and finding the sum of some/all elements in a matrix.
- 8. Create various type of plots/charts like histograms, plot based on sine/cosine function based on data from a matrix. Further label different axes in a plot and data in a plot.
- 9. Generate different subplots from a given plot and color plot data.
- 10. Use conditional statements and different type of loops based on simple example's.
- 11. Perform vectorized implementation of simple matrix operation like finding the transpose of a matrix, adding, subtracting or multiplying two matrices.
- 12. Implement Linear Regression problem. For example, based on a dataset comprising of existing set of prices and area/size of the houses, predict the estimated price of a given house.
- 13. Based on multiple features/variables perform Linear Regression. For example, based on a number of additional features like number of bedrooms, servant room, number of balconies, number of houses of years a house has been built predict the price of a house.
- 14. Implement a classification/ logistic regression problem. For example based on different features of students data, classify, whether a student is suitable for a particular activity. Based on the available dataset, a student can also implement another classification problem like checking whether an email is spam or not.
- 15. Use some function for regularization of dataset based on problem 14.
- 16. Use some function for neural networks, like Stochastic Gradient Descent or back propagation algorithm to predict the value of a variable based on the dataset of problem

### **Suggested Readings**

- 1. Santanu Chattopadhyaya. (2011). Systems Programming. New Delhi: PHI.
- 2. Alfred, V. Aho., Monica, S. Lam., Ravi Sethi., & Jeffrey, D. Ullman. (2006). Compilers: Principles, Techniques, and Tools (2nd ed.). New Delhi: Prentice Hall.
- 3. Dhamdhere, D. M. (2011). Systems Programming. New Delhi: Tata McGraw Hill.
- 4. Leland Beck., & Manjula, D. (2008). System Software: An Introduction to System Programming (3<sup>rd</sup> ed.). New Delhi: Pearson Education.
- 5. Grune, D., Van Reeuwijk, K., Bal, H. E., Jacobs, C. J. H., & Langendoen, K.(2012). Modern Compiler Design (2nd ed.). Springer

Semester - V3H - 1C

# 21CTU514B Computer Graphics and Multimedia Practical

Instruction Hours / week: L: T: 0 P: 3 Marks: Internal: 40 External: 60 Total: 100

**End Semester Exam: 3 Hours** 

# **Course Objectives (CO)**

- To introduce the use of the components of a graphics system and become familiar with building approach of graphics system components and algorithms related with them.
- To learn the basic principles of 3- dimensional computer graphics.
- To understand how to scan convert the basic geometrical primitives, how to transform the shapes to fit them as per the picture definition.
- To understand the mapping from a world coordinates to device coordinates, clipping, and projections.
- To be able to discuss the application of computer graphics concepts in the development of computer games, information visualization, and business applications.
- To comprehend and analyze the fundamentals of animation, virtual reality, underlying technologies, principles, and applications.

#### **Course Outcomes (COs)**

Upon successful completion the student will be able to:

- 1. list the basic concepts used in computer graphics.
- 2. implement various algorithms to scan, convert the basic geometrical primitives, transformations, Area filling, clipping, describe the importance of viewing and projections.
- 3. Understand various file formats for audio, video and text media. design an application with the principles of virtual reality
- 4. Define multimedia to potential clients and able to design interactive multimedia software.
- 5. Identify and describe the function of the general skill sets in the multimedia industry.
- 6. Develop various Multimedia Systems applicable in real time.

# **List of Programs**

- 1. Implement the Exercises From 1 To 4 using C / OPENGL / JAVA
- 2. Implementation of Algorithms for drawing 2D Primitives
  - a. Line (DDA, Bresenham) all slopes
  - b. Circle (Midpoint)
- 3. 2D Geometric transformations
  - a. Translation
  - b. Rotation
  - c. Scaling
  - d. Reflection
  - e. Shear
  - f. Window-Viewport
- 4. Composite 2D Transformations
- 5. Liang Barsky Line Clipping

- 6. Implement the exercises from 5 to 7 using OpenGL
- 7. 3D Transformations Translation, Rotation, Scaling
- 8. 3D Projections Parallel, Perspective
- 9. Creating 3D Scenes
- 10. Compression Algorithms To implement text and image compression algorithms.
- 11. Image Editing and Manipulation Basic Operations on image using any image editing software, Creating gif animated images, Image optimization
- 12. 2D Animation To create Interactive animation using any authoring tool

### **Suggested Readings**

- 1. Ranjan Parekh (2013). Principles of Multimedia (2nd ed.). TataMcGraw Hill.
- 2. Nick Vandome (2011). Photoshop Elements 9. TataMcGraw Hill.
- 3. Brian Underdahl (2002). Macromedia Flash MX A Beginners Guide. Dreamtech Press.
- 4. Tay Vaughan (2002). Fundamentals of Multimedia (5th ed.). TataMcGraw Hill.
- 5. Bill Sanders (2001). Flash 5 Actionscript (1st ed.). New Delhi DreamTech Press.

- 1. en.wikipedia.org/wiki/Multimedia
- 2. www.arena-multimedia.com/
- 3. www.nextwavemultimedia.com/

Instruction Hours / week:L: T: 0 P: Marks: Internal : 40 External : 60 Total: 100

**End Semester Exam: 3 Hours** 

# **Course Objectives (CO)**

- To understand the various characteristics of Intelligent agents
- To learn about the different search strategies in AI
- To learn to represent knowledge in solving AI problems
- To understand the different ways of designing software agents
- To know about the various applications of AI.
- Understand the various searching techniques, constraint satisfaction problem and example problems- game playing techniques.

### **Course Outcomes (COs)**

At the end of the course, the student should be able to:

- 1. Identify problems that are amenable to solution by AI methods.
- 2. Identify appropriate AI methods to solve a given problem.
- 3. Formalize a given problem in the language/framework of different AI methods.
- 4. Implement basic AI algorithms.
- 5. Design and carry out an empirical evaluation of different algorithms on a problem formalization, and state the conclusions that the evaluation supports.
- 6. Ability to apply knowledge representation, reasoning, and machine learning techniques to real-world problems

### **Unit I - Introduction to Al And Production Systems**

Introduction to AI-Problem formulation, Problem Definition -Production systems, Control strategies, Search strategies. Problem solving methods – Problem graphs, Matching. Heuristic functions - Hill Climbing-Depth first and Breath first search, A\* Algorithm, Simulated Annealing, Constraints satisfaction.

#### **Unit II - Representation of Knowledge**

Game playing –Predicate logic – Representing Instance and Isa Relationship, Introduction to predicate calculus, Resolution, Knowledge representation -Production based system, Frame based system

### **Unit III - Knowledge Inference & Planning.**

Inference – Backward chaining, Forward chaining, Rule value approach, Fuzzy reasoning – Certainty factors -Basic plan generation systems – Strips -Advanced plan generation systems – K strips.

### **Unit IV- Machine Learning and Expert Systems**

Learning- Machine learning, Adaptive Learning. Expert systems – Architecture of expert systems, Roles of expert systems – Knowledge Acquisition – Meta knowledge. Typical expert systems–MYCIN, DART, XOON, Expert systems shells

### Unit V - PROLOG

Programming in Logic (PROLOG): Introduction, Prolog variables, Syntax, Using rules, Input and Output predicates, Procedural and declarative meanings, Arithmetic operation, unification, lists, control structures, use of fail, CUT, Not.

#### **Suggested Readings**

- 1. Kevin Knight and Elaine Rich, Nair B., "Artificial Intelligence (SIE)", Mc Graw Hill-2017.
- 2. Dan W. Patterson, "Introduction to AI and ES", Pearson Education, 2007.
- 3. Ivan Brako, PROLOG: Programming for Artificial Intelligence, 3<sup>rd</sup> edition Pearson, 2011
- 4. Peter Jackson, "Introduction to Expert Systems", 3rd Edition, Pearson Education, 2007.
- 5. Stuart Russel and Peter Norvig "AI A Modern Approach", 2nd Edition, Pearson Education 2007.
- 6. Deepak Khemani "Artificial Intelligence", Tata Mc Graw Hill Education 2013.

- 1. https://nptel.ac.in/courses/106/105/106105077/
- 2. https://www.tutorialspoint.com/artificial\_intelligence/index.htm

Semester – VI 21CTU602A Cloud Computing 4H – 4C

Instruction Hours / week:L: T: 0 P: Marks: Internal: 40 External: 60 Total: 100 End Semester Exam: 3 Hours

### **Course Objectives (CO)**

- To learn how to use Cloud Services.
- To implement Virtualization
- To implement Task Scheduling algorithms.
- To apply Map-Reduce concept to applications.
- To build Private Cloud.
- To know the impact of engineering on legal and societal issues involved

### **Course Outcomes (COs)**

Upon completion of this course, the students will be able to

- 1. Analyze the Cloud computing setup with it's vulnerabilities and applications using different architectures.
- 2. Design different workflows according to requirements and apply map reduce programming model.
- 3. Apply and design suitable Virtualization concept, Cloud Resource Management and design scheduling algorithms.
- 4. CO4: Create combinatorial auctions for cloud resources and design scheduling algorithms for computing clouds
- 5. Assess cloud Storage systems and Cloud security, the risks involved, its impact and develop cloud application
- 6. Broadly educate to know the impact of engineering on legal and societal issues involved in addressing the security issues of cloud computing.

### **Unit I - Overview of Computing Paradigm**

Recent trends in Computing: Grid Computing, Cluster Computing, Distributed Computing, Utility Computing, Cloud Computing. **Introduction to Cloud Computing:** Introduction to Cloud Computing, History of Cloud Computing, Cloud service providers, Benefits and limitations of Cloud Computing.

### **Unit II - Cloud Computing Architecture**

Comparison with traditional computing architecture (client/server), Services provided at various levels, Service Models- Infrastructure as a Service (IaaS), Platform as a Service(PaaS), Software as a Service(SaaS), How Cloud Computing Works, Deployment Models- Public cloud, Private cloud, Hybrid cloud, Community cloud, Case study of NIST architecture.

### **Unit III - Cloud Security**

Infrastructure Security- Network level security, Host level security, Application level security, Data security and Storage- Data privacy and security Issues, Jurisdictional issues raised by Data location, Authentication in cloud computing.

### **Unit IV - Service Management in Cloud Computing**

Service Level Agreements, customer SLAs, Enterprise SLAs, and Organization SLAs, Billing & Accounting, Resource management billing, Resource hierarchy in cloud billing, Comparing Scaling Hardware: Traditional vs. Cloud, Economics of scaling, Deployment, security and scalability.

#### **Unit V - Case Studies**

Case study of Service model using Google App Engine, Case study of Service model using Microsoft Azure, worker role, web role, virtual machine role, Case study of Service model using Amazon EC2, Case study of Service model using Eucalyptus.

# **Suggested Readings**

- 1. Barrie Sosinsky. (2019). Cloud Computing Bible. New Delhi: Wiley-India,
- 2. Thomas Erl,Zaigham Mahmood(2019).Cloud computing concepts,Technology and Architecture,Prentice Hall
- 3. Rajkumar Buyya., James Broberg., &Andrzej, M. Goscinski Wile.Cloud Computing: Principles and Paradigms.
- 4. Nikos Antonopoulos., &Lee Gillam.(2018). Cloud Computing: Principles, Systems and Applications. Springer.
- 5. Ronald, L. Krutz., &Russell Dean Vines. (2016). Cloud Security: A Comprehensive Guide to Secure Cloud Computing. New Delhi: Wiley-India.
- 6. Gautam Shroff. (2019).Enterprise Cloud Computing Technology Architecture Applications. Adobe Reader ebooks available from eBooks.com.
- 7. Toby Velte., Anthony Velte., & Robert Elsenpeter.(2018).Cloud Computing, A Practical Approach. McGraw Hills.
- 8. Dimitris, N. Chorafas. (2017). Cloud Computing Strategies. CRC Press.

- 1. wikipedia.org/wiki/Cloud\_computing
- 2. www.ibm.com/cloud-computing/in/en/
- 3. www.oracle.com/CloudComputing
- 4. www.microsoft.com/en-us/cloud/default.aspx
- 5. https://nptel.ac.in/courses/106105167/
- 6. http://172.16.25.76/course/view.php?id=1785

Semester - V

#### 21CTU602B

# **Principles of Compiler Design**

4H - 4C

Instruction Hours / week: L: T: 0 P: Marks: Internal: 40 External: 60 Total: 100

End Semester Exam: 3 Hours

### **Course Objectives (CO)**

- To learn the various phases of compiler.
- To learn the various parsing techniques.
- To understand syntax-directed translation and intermediate code generation
- To learn to implement run-time storage administration.
- To learn to implement code optimization and code generator.
- To explore the principles, algorithms, and data structures involved in the design and construction of compilers.

### **Course Outcomes (COs)**

Upon completion of this course, the students will be able to

- 1. Understand the different phases of compiler.
- 2. Apply different parsing algorithms to develop the parsers for a given grammar.
- 3. Understand syntax-directed translation and run-time environment.
- 4. Develop the run- time storage administration.
- 5. Understand to implement code optimization techniques and a simple code generator.
- 6. Apply for various optimization techniques for dataflow analysis

#### **Unit I - Introduction to Compliers**

Compliers and Translator – Need of Translator – The structure of a Complier – Lexical analysis – Syntax analysis – Intermediate code generation – optimization – code generation – Complier – writing tools. Finite automata and lexical Analysis: The role of the lexical analysis – A simple approach to the design of lexical analysers- Regular expressions to finite automata – Minimizing the number of states of a DFA.

#### **Unit II - The Syntactic specification of programming languages**

context free grammars – derivations and parse trees – capabilities of context free grammars. Basic parsing techniques: Parsers – shift – reduce parsing – operator – precedence parsing – top down parsing – predictive parsers.

#### **Unit III - Syntax - Directed Translation**

Syntax – directed translation schemes – implementation of syntax – directed translators – intermediate code – postfix notation – parse trees and syntax trees – 3 address code – quadruples and triples – translation of assignment statements – Boolean expressions – statements that alter the flow of control. Symbol tables: the contents of a symbol table – data structures for symbol table – representing scope information.

### **Unit IV - Run Time Storage Administration**

Implementation of a simple stack allocation scheme – implementation of block-structured languages – storage allocation in block structured languages. Error deduction and recovery: errors – lexical phase errors – syntactic phase errors – semantic errors.

### **Unit V - Introduction of Code Optimization**

The principle sources of optimization – loop optimization – the DAG representation of basic blocks – value numbers and algebraic laws – Global data flow analysis. Code generation: Object programs – problems in code generation – a machine model – a simple code generator – register allocation and assignment – code generation from DAG's – peepholes optimization.

### **Suggested Readings**

- Nandini Prasad K.S., Principles of Compiler Design, 3<sup>rd</sup> edition, Cengage Publications, 2017.
- H. S. Mohan, Compiler Design, Alpha Science International Limited, 2014.
- V. Raghavan, Principles of Compiler Design, Tata McGraw Hill Education Publishers, 2010.
- Alfred V. Aho, Monica S. Lam, Ravi Sethi, Jeffrey D. Ullman, Compilers: Principles, Techniques and Tools, Second Edition, Pearson Education, 2009.
- Keith D Cooper and Linda Torczon, Engineering a Compiler, Morgan Kaufmann Publishers Elsevier Science, 2004.
- Steven S. Muchnick, Advanced Compiler Design and Implementation, Morgan Kaufmann Publishers Elsevier Science, India, Indian Reprint 2003.
- Randy Allen, Ken Kennedy, Optimizing Compilers for Modern Architectures: A Dependence based Approach, Morgan Kaufmann Publishers, 2002.

- https://swayam.gov.in/nd1\_noc20\_cs13/preview
- https://nptel.ac.in/courses/106105190/
- .http://172.16.25.76/course/view.php?id=1847
- http://www.vssut.ac.in/lecture\_notes/lecture1422914957.pdfhttps://www.iith.ac.in/~rama krishna/Compilers-Aug14/

Semester – VI 21CTU603A Big Data Analytics 3H – 3C

Instruction Hours / week:L: T: 0 P: Marks: Internal: 40 External: 60 Total: 100

**End Semester Exam**: 3 Hours

# **Course Objectives (CO)**

- To provide an overview of an exciting growing field of big data analytics.
- To impart to students the skills required to design scalable systems that can accept, store, and analyze large volumes of unstructured data.
- The objective of this course is to ascertain that the students know the fundamental techniques and tools used to design and analyze large volumes of data.
- To teach the fundamental techniques and principles in achieving big data analytics with scalability and streaming capability.
- To enable students to have skills that will help them to solve complex real-world problems in for decision support.
- To understand, and practice big data analytics and machine learning approaches

### **Course Outcomes (COs)**

Upon completion of this course, the students will be able to

- 1. Explain the motivation for big data systems and identify the main sources of Big Data in the real world.
- 2. Demonstrate an ability to use frameworks like Hadoop, NOSQL to efficiently store retrieve and process Big Data for Analytics.
- 3. Implement several Data Intensive tasks using the Map Reduce Paradigm
- 4. Understand the key issues in big data management and its associated applications in intelligent business and scientific computing.
- 5. Interpret business models and scientific computing paradigms, and apply software tools for big data analytics.
- 6. Achieve adequate perspectives of big data analytics in various applications like recommender systems, social media applications etc.

# **Unit I Introduction to Big Data**

Evolution of Big data – Best Practices for Big data Analytics – Big data characteristics – Validating – The Promotion of the Value of Big Data – Big Data Use Cases- Characteristics of Big Data Applications – Perception and Quantification of Value -Understanding Big Data Storage – A General Overview of High-Performance Architecture – HDFS – MapReduce and YARN – Map Reduce Programming Model

# **Unit II Clustering and Classification**

Advanced Analytical Theory and Methods: Overview of Clustering – K-means – Use Cases – Overview of the Method – Determining the Number of Clusters – Diagnostics – Reasons to Choose and Cautions .- Classification: Decision Trees – Overview of a Decision Tree – The General Algorithm – Decision Tree Algorithms – Evaluating a Decision Tree – Decision Trees in R – Naïve Bayes – Bayes' Theorem – Naïve Bayes Classifier.

### **Unit III Association and Recommendation System**

Advanced Analytical Theory and Methods: Association Rules – Overview – Apriori Algorithm – Evaluation of Candidate Rules – Applications of Association Rules – Finding Association& finding similarity – Recommendation System: Collaborative Recommendation- Content Based Recommendation – Knowledge Based Recommendation- Hybrid Recommendation Approaches.

### **UNIT IV Stream Memory**

Introduction to Streams Concepts – Stream Data Model and Architecture – Stream Computing, Sampling Data in a Stream – Filtering Streams – Counting Distinct Elements in a Stream – Estimating moments – Counting oneness in a Window – Decaying Window – Real time Analytics Platform(RTAP) applications – Case Studies – Real Time Sentiment Analysis, Stock Market Predictions. Using Graph Analytics for Big Data: Graph Analytics

### UNIT V NoSQL Data Management for Big Data and Visualization

NoSQL Databases: Schema-less Models: Increasing Flexibility for Data Manipulation-Key Value Stores - Document Stores - Tabular Stores - Object Data Stores - Graph Databases Hive - Sharding --Hbase - Analyzing big data with twitter - Big data for E-Commerce Big data for blogs - Review of Basic Data Analytic Methods using R.

### **Suggested Readings**

- 1. EMC Education Services, "Data Science and Big Data Analytics: Discovering, Analyzing, Visualizing and Presenting Data", Wiley publishers, 2015.
- 2. Bart Baesens, "Analytics in a Big Data World: The Essential Guide to Data Science and its Applications", Wiley Publishers, 2015.
- 3. Dietmar Jannach and Markus Zanker, "Recommender Systems: An Introduction", Cambridge University Press, 2010.
- 4. Kim H. Pries and Robert Dunnigan, "Big Data Analytics: A Practical Guide for Managers" CRC Press, 2015.
- 5. David Loshin, "Big Data Analytics: From Strategic Planning to Enterprise Integration with Tools, Techniques, NoSQL, and Graph", Morgan Kaufmann/El sevier Publishers, 2013.
- 6. Jimmy Lin and Chris Dyer, "Data-Intensive Text Processing with MapReduce", Synthesis Lectures on Human Language Technologies, Vol. 3, No. 1, Pages 1-177, Morgan Claypool publishers, 2010.

- 1. https://nptel.ac.in/courses/106104189/
- 2. https://www.guru99.com/bigdata-tutorials.html

Semester – VI

21CTU603B

**E-Commerce Technologies** 

3H - 3C

Instruction Hours / week:L: T: 0 P: Marks: Internal: 40 External: 60 Total: 100

**End Semester Exam**: 3 Hours

### **Course Objectives (CO)**

- To design components, systems and/or processes to meet required specifications for a web presence.
- To learn the development of electronic business from its origins in electronic data interchange to its current growing importance.
- To secure & work as an effective member or leader of diverse teams within a multi-level, multi-disciplinary and multi-cultural setting for the Group Website Research Project.
- Be aware of global perspectives of M-Commerce(needs, rules/regulations, and Specifications)
- Demonstrate effective and integrative team-work through mobile technology.
- Assess e-commerce strategies and applications, including online marketing, egovernment, e-learning and global e-commerce

#### **Course Outcomes (COs)**

Upon completion of this course the students will be able to:

- 1. Discuss electronic commerce and the stakeholders and their capabilities and limitations in the strategic convergence of technology and business.
- 2. Gain the global nature and issues of electronic commerce as well as understand the rapid technological changes taking place and electronic payment options.
- 3. Identify advantages and disadvantages of E-security technology.
- 4. Demonstrate awareness of ethical, social and legal aspects of M-commerce
- 5. Analyze features of existing M-commerce businesses, and propose future directions or innovations for specific businesses
- 6. Identify and discuss management issues underlying e-Commerce issues including organizational structure, strategic planning, goal setting, corporate social responsibility, international arena, changing market intermediaries, resource allocation and customer service

#### **Unit I: An Introduction to Electronic commerce**

What is E-Commerce (Introduction and Definition), Main activities E-Commerce, Goals of E-Commerce, Technical Components of E-Commerce, Functions of E-Commerce, Advantages and disadvantages of E-Commerce, Scope of E-Commerce, Electronic Commerce Applications, Electronic Commerce and Electronic Business (C2C) (C2G, G2G, B2G, B2P, B2A, P2P, B2A, C2A, B2B, B2C).

#### Unit II: Electronic data

Electronic data exchange introduction, concepts of EDI and Limitation, Application of EDI, Disadvantages of EDI, EDI model, Electronic Payment System: Introduction, Types of Electronic Payment system, Payment types, Value exchange system, credit card system electronic fund transfer, Paperless bill, modern payment cash, Electronic cash, Banner, Shopping Bots.

# **Unit III: E-security**

Security issues, security threats, encryption —public key encryption, private key encryption security procedure- access control, and firewall and its types, password, Digital signature, digital certificate.Domain Names and Internet - Organization (.edu, .com, .mil, .gov, .net etc), building own website, cost, time, reach, registering a domain name, web promotion.

#### **Unit IV: Mobile Commerce**

Introduction-Infrastructure of M-Commerce-Types of mobile commerce service-Wireless Application Protocol (WAP), Generations of Mobile Wireless Technology, Components of Mobile Commerce, Networking Standards for Mobiles. -Benefits and limitations of Mobile Commerce, Non-internet applications in M-Commerce-Wireless/Wired commerce comparisons.

## **Unit V: Mobile Commerce Theory and Applications**

The Ecology of Mobile Commerce-Mobile business services-Mobile Portal-Factors influencing the Adoption of Mobile Gaming Services-Mobile data technologies and small business adoption and diffusion –Location based services: Criteria for adoption and solution deployment– The role of mobile advertising in building a brand M-commerce business models.

#### **Suggested Readings**

- 1. David Whiteley, "E Commerce: Strategy, Technologies and Applications", McGraw Hill Education (July 2017).
- 2. Bharat Bhasker, "Electronic Commerce: Framework, Technologies and Applications",
- 3. McGraw Hill Education; Fourth edition (July 2017).
- 4. Gaurav Gupta and Sarika Gupta," E-Commerce", Khanna Book Publishing Company;
- 5. Second edition (2015).
- 6. M. Suman & N. Divakara Reddy, "Advanced E-commerce and mobile commerce", Himalaya Publishing House (September 2015).
- 7. Paul May, "Mobile Commerce", Cambridge University Press (2017)

- 1. http://www.economicsdiscussion.net/business/e-commerce/31868
- 2. https://feinternational.com/blog/what-is-e-commerce-an-introduction-to-the-industry/
- 3. https://searchcio.techtarget.com/definition/e-commerce
- 4. https://www.toppr.com/guides/business-environment/emerging-trends-in-business/electronic-commerce/
- 5. https://searchmobilecomputing.techtarget.com/definition/m-commerce

- 6. https://www.toppr.com/guides/business-environment/emerging-trends-in-business/m-commerce/
- 7. https://bbamantra.com/m-commerce/
- 8. https://nptel.ac.in/content/storage2/courses/106108103/pdf/PPTs/mod13.pdf
- 9. http://172.16.25.76/course/view.php?id=1846

# 21CTU611 Artificial Intelligence Practical

Semester – VI 4H – 2C

Instruction Hours / week:L: 4 T: 0 P: 2 Marks: Internal: 40 External: 60 Total: 100

**End Semester Exam: 3 Hours** 

# **Course Objectives (CO)**

- To understand the various characteristics of Intelligent agents
- To learn about the different search strategies in AI
- To learn to represent knowledge in solving AI problems
- To understand the different ways of designing software agents
- To know about the various applications of AI.
- Understand the various searching techniques, constraint satisfaction problem and example problems- game playing techniques.

## **Course Outcomes (COs)**

At the end of the course, the student should be able to:

- 1. Identify problems that are amenable to solution by AI methods.
- 2. Identify appropriate AI methods to solve a given problem.
- 3. Formalize a given problem in the language/framework of different AI methods.
- 4. Implement basic AI algorithms.
- 5. Design and carry out an empirical evaluation of different algorithms on a problem formalization, and state the conclusions that the evaluation supports.
- 6. Ability to apply knowledge representation, reasoning, and machine learning techniques to real-world problems

### **List of Programs**

- 1. Write the following programs using PROLOG
- 2. Program to read address of a person using compound variable.
- 3. Program of fun to show concept of cut operator.
- 4. Program to count number of elements in a list.
- 5. Program to find member of a set.
- 6. Program to concatenate two sets.
- 7. Program to find permutation of a set.
- 8. Program to demonstrate family relationship.
- 9. Write a program to solve Nqueens problem
- 10. Solve any problem using depth first search.
- 11. Solve any problem using best first search.
- 12. Solve traveling salesman problem.

# **Suggested Readings**

- 1. Kevin Night and Elaine Rich, Nair B., "Artificial Intelligence (SIE)", Mc Graw Hill- 2017.
- 2. Dan W. Patterson, "Introduction to AI and ES", Pearson Education, 2007.
- 3. Ivan Brako, PROLOG: Programming for Artificial Intelligence, 3<sup>rd</sup> edition Pearson, 2011
- 4. Peter Jackson, "Introduction to Expert Systems", 3rd Edition, Pearson Education, 2007.

- 5. Stuart Russel and Peter Norvig "AI A Modern Approach", 2nd Edition, Pearson Education 2007.
- 6. Deepak Khemani "Artificial Intelligence", Tata Mc Graw Hill Education 2013.

# Websites

https://nptel.ac.in/courses/106/105/106105077/

Semester – VI

# 21CTU612A Cloud Computing Practical

4H - 2C

Instruction Hours / week:L: T: 0 P: Marks: Internal: 40External: 60 Total: 100

**End Semester Exam**: 3 Hours

# **Course Objectives (CO)**

- To learn how to use Cloud Services.
- To implement Virtualization
- To implement Task Scheduling algorithms.
- To apply Map-Reduce concept to applications.
- To build Private Cloud.
- To know the impact of engineering on legal and societal issues involved

### **Course Outcomes (COs)**

Upon completion of this course, the students will be able to

- 1. Analyze the Cloud computing setup with it's vulnerabilities and applications using different architectures.
- 2. Design different workflows according to requirements and apply map reduce programming model.
- 3. Apply and design suitable Virtualization concept, Cloud Resource Management and design scheduling algorithms.
- 4. CO4: Create combinatorial auctions for cloud resources and design scheduling algorithms for computing clouds
- 5. Assess cloud Storage systems and Cloud security, the risks involved, its impact and develop cloud application
- 6. Broadly educate to know the impact of engineering on legal and societal issues involved in addressing the security issues of cloud computing.

### **List of Programs**

- 1. Create virtual machines that access different programs on same platform.
- 2. Create virtual machines that access different programs on different platforms.
- 3. Working on tools used in cloud computing online
  - a) Storage
  - b) Sharing of data
  - c) Manage your calendar, to-do lists,
  - d) A document editing tool
- 4. Exploring Google cloud
- 5. Exploring Microsoft cloud
- 6. Exploring Amazon cloud

### **Suggested Readings**

- 1. Barrie Sosinsky. (2019). Cloud Computing Bible. New Delhi: Wiley-India,
- 2. Thomas Erl,Zaigham Mahmood(2019).Cloud computing concepts,Technology and Architecture,Prentice Hall
- 3. Rajkumar Buyya., James Broberg., &Andrzej, M. Goscinski Wile.Cloud Computing: Principles and Paradigms.
- 4. Nikos Antonopoulos., &Lee Gillam.(2018). Cloud Computing: Principles, Systems and Applications. Springer.
- 5. Ronald, L. Krutz., &Russell Dean Vines. (2016). Cloud Security: A Comprehensive Guide to Secure Cloud Computing. New Delhi: Wiley-India.

- 1. wikipedia.org/wiki/Cloud\_computing
- 2. www.ibm.com/cloud-computing/in/en/
- 3. www.oracle.com/CloudComputing
- 4. www.microsoft.com/en-us/cloud/default.aspx
- 5. https://nptel.ac.in/courses/106105167/
- 6. http://172.16.25.76/course/view.php?id=1785

Semester – VI

#### 21CTU612B

# **Principles of Compiler Design Practical**

4H - 2C

Instruction Hours / week: L: T: 0 P: Marks: Internal: 40 External: 60 Total: 100

End Semester Exam: 3 Hours

# **Course Objectives (CO)**

- To learn the various phases of compiler.
- To learn the various parsing techniques.
- To understand syntax-directed translation and intermediate code generation
- To learn to implement run-time storage administration.
- To learn to implement code optimization and code generator.
- To explore the principles, algorithms, and data structures involved in the design and construction of compilers.

#### **Course Outcomes (COs)**

Upon completion of this course, the students will be able to

- 1. Understand the different phases of compiler.
- 2. Apply different parsing algorithms to develop the parsers for a given grammar.
- 3. Understand syntax-directed translation and run-time environment.
- 4. Develop the run- time storage administration.
- 5. Understand to implement code optimization techniques and a simple code generator.
- 6. Apply for various optimization techniques for dataflow analysis

### **List of Programs**

- 1. Implementation of Symbol Table
- 2. Implementation of Lexical Analyzer using Lex Tool
  - a) The program replaces the substring abc by ABC from the given input string:
  - b) Well formedness of brackets
  - c) Finding vowels and consonant in a string
  - d) Finding the capital
  - e) It is used to display the Keywords and identifiers in the given program.
- 3. Construction of Operator Precedence Parse Table
- 4. Generate YACC specification for a few syntactic categories.
  - a) Implementation of Calculator Using Yacc.
- 5. Generation of code for a given intermediate code.
- 6. Implementation of code optimization techniques

### **Suggested Readings**

- 1. V. Raghavan, Principles of Compiler Design, Tata McGraw Hill Education Publishers, 2010.
- 2. Alfred V. Aho, Monica S. Lam, Ravi Sethi, Jeffrey D. Ullman, Compilers: Principles, Techniques and Tools||, Second Edition, Pearson Education, 2009.
- 3. Keith D Cooper and Linda Torczon, Engineering a Compiler, Morgan Kaufmann Publishers Elsevier Science, 2004.
- 4. Steven S. Muchnick, Advanced Compiler Design and Implementation, Morgan Kaufmann Publishers Elsevier Science, India, Indian Reprint 2003.
- 5. Randy Allen, Ken Kennedy, Optimizing Compilers for Modern Architectures: A Dependence based Approach, Morgan Kaufmann Publishers, 2002.

- https://studentsfocus.com/notes/anna\_university/IT/6SEM/IT6612%20-%20CD%20Lab/CS6612%20-%20CD%20LAB%20%20MANUAL.pdf
- https://swayam.gov.in/nd1\_noc20\_cs13/preview
- https://nptel.ac.in/courses/106105190/
- .http://172.16.25.76/course/view.php?id=1847
- http://www.vssut.ac.in/lecture\_notes/lecture1422914957.pdfhttps://www.iith.ac.in/~rama krishna/Compilers-Aug14/

### 21CTU613A

### **Big Data Analytics Practical**

Semester – VI 3H – 1C

Instruction Hours / week:L: T: 0 P: Marks: Internal: 40 External: 60 Total: 100

End Semester Exam: 3 Hours

# **Course Objectives (CO)**

- To provide an overview of an exciting growing field of big data analytics.
- To impart to students the skills required to design scalable systems that can accept, store, and analyze large volumes of unstructured data.
- The objective of this course is to ascertain that the students know the fundamental techniques and tools used to design and analyze large volumes of data.
- To teach the fundamental techniques and principles in achieving big data analytics with scalability and streaming capability.
- To enable students to have skills that will help them to solve complex real-world problems in for decision support.
- To understand, and practice big data analytics and machine learning approaches

# **Course Outcomes (COs)**

Upon completion of this course, the students will be able to

- 1. Explain the motivation for big data systems and identify the main sources of Big Data in the real world.
- 2. Demonstrate an ability to use frameworks like Hadoop, NOSQL to efficiently store retrieve and process Big Data for Analytics.
- 3. Implement several Data Intensive tasks using the Map Reduce Paradigm
- 4. Understand the key issues in big data management and its associated applications in intelligent business and scientific computing.
- 5. Interpret business models and scientific computing paradigms, and apply software tools for big data analytics.
- 6. Achieve adequate perspectives of big data analytics in various applications like recommender systems, social media applications etc.

#### **List of Programs**

- 1. Implement a quicksort using scala.
- 2. Implement an auction service using scala.
- 3. Write a scala function to perform any 10 arithmetic operations.
- 4. Write a program to find the factorial of a given number using recursion.
- 5. Write a program for string manipulations.
- 6. Write a program for alphabetic order arrangement of a set of names.
- 7. Write a program for student records using scala list.
- 8. Implement any 5 map methods for maintaining customer details.
- 9. Implement employee records using Files
- 10. Write a program to copy the files using command line arguments.

## **Suggested Readings**

- 1. EMC Education Services, "Data Science and Big Data Analytics: Discovering, Analyzing, Visualizing and Presenting Data", Wiley publishers, 2015.
- 2. Bart Baesens, "Analytics in a Big Data World: The Essential Guide to Data Science and its Applications", Wiley Publishers, 2015.
- 3. Dietmar Jannach and Markus Zanker, "Recommender Systems: An Introduction", Cambridge University Press, 2010.
- 4. Kim H. Pries and Robert Dunnigan, "Big Data Analytics: A Practical Guide for Managers" CRC Press, 2015.

- 1. https://www.programmableweb.com/category/big-data/source-code
- 2. https://www.educba.com/big-data-analytics-examples/

Semester – VI 21CTU613B E-Commerce Technologies Practical 3H – 1C

Instruction Hours / week:L: T: 0 P: Marks: Internal: 40 External: 60 Total: 100

**End Semester Exam**: 3 Hours

### **Course Objectives (CO)**

- To design components, systems and/or processes to meet required specifications for a web presence.
- To learn the development of electronic business from its origins in electronic data interchange to its current growing importance.
- To secure & work as an effective member or leader of diverse teams within a multi-level, multi-disciplinary and multi-cultural setting for the Group Website Research Project.
- Be aware of global perspectives of M-Commerce(needs, rules/regulations, and Specifications)
- Demonstrate effective and integrative team-work through mobile technology.
- Assess e-commerce strategies and applications, including online marketing, e-government, e-learning and global e-commerce

#### **Course Outcomes (COs)**

Upon completion of this course the students will be able to:

- 1. Discuss electronic commerce and the stakeholders and their capabilities and limitations in the strategic convergence of technology and business.
- 2. Gain the global nature and issues of electronic commerce as well as understand the rapid technological changes taking place and electronic payment options.
- 3. Identify advantages and disadvantages of E-security technology.
- 4. Demonstrate awareness of ethical, social and legal aspects of M-commerce
- 5. Analyze features of existing M-commerce businesses, and propose future directions or innovations for specific businesses
- 6. Identify and discuss management issues underlying e-Commerce issues including organizational structure, strategic planning, goal setting, corporate social responsibility, international arena, changing market intermediaries, resource allocation and customer service

# **List of Programs**

- 1. Write a HTML program to implement the use of Image map.
- 2. Write a CSS to implement selectors in HTML
- 3. Write a CSS to implement pseudo classes with in-line styles
- 4. Write a JavaScript program to validate a web form
- 5. Write a JavaScript program to allow visitors to see history of visiting your page
- 6. Write a JavaScript program to change random color each 5 seconds

- 7. Write a JavaScript program to create multiplication table.
- 8. Write a JavaScript program to create a website for an Organization.
- 9. Write a program to create a logo for a company using JavaScript and CSS.
- 10. Write VBScript program to print Fibonacci series using Do...while loop and For loop.
- 11. Write VBScript program to generate date and time in different format.
- 12. Write VBScript program to print student mark list.
- 13. Develop an ASP code to retrieve information from forms.
- 14. Develop an ASP code to reading and writing cookies information.
- 15. Develop an ASP code using response object methods.

### **Suggested Readings:**

- Bharat Bhasker, "Electronic Commerce: Framework, Technologies and Applications", McGraw Hill Education; Fourth edition (July 2017).
- 2. Gaurav Gupta and Sarika Gupta ," E-Commerce", Khanna Book Publishing Company; Second edition (2015).
- 3. M. Suman & N. Divakara Reddy, "Advanced E-commerce and mobile commerce", Himalaya Publishing House (September 2015).

- 1. https://thinkmobiles.com/blog/mcommerce-benefits/
- 2. http://172.16.25.76/course/view.php?id=1987
- 3. https://www.practicalecommerce.com/Mobile-Commerce-Four-Good-Examples
- 4. https://www.bigcommerce.com/blog/mobile-commerce/
- 5. http://www.dynamicwebs.com.au/tutorials/e-commerce.htm
- 6. <a href="https://bizibl.com/commerce/download/mobile-commerce-guide-making-business-case-mobile-commerce-creating-effective">https://bizibl.com/commerce/download/mobile-commerce-guide-making-business-case-mobile-commerce-creating-effective</a>

 Semester – VI

 21CTU691
 Project
 8H – 6C

Instruction Hours / week: L: T: 0 P: 8 Marks: Internal: 40 External: 60 Total: 100

End Semester Exam: 3 Hours

# VALUE ADDED COURSES

S.NO	Name of the Value-Added Course
1.	Data Analytics
2.	Artificial Intelligence
3.	PC Assembling and Troubleshooting
4.	Android Application Development
5.	Photoshop
6.	Web Designing
7.	Selenium
8.	Cyber Forensics
9.	Network Programming with Cisco Packet Tracer Tool
10.	Database Design and Administration